

County Hall Cardiff CF10 4UW Tel: (029) 2087 2000

Neuadd y Sir Caerdydd CF10 4UW Ffôn: (029) 2087 2000

PAPURAU ATODOL

PwyllgorPWYLLGOR CRAFFU GWASANAETHAU OEDOLION A
CHYMUNEDOLDyddiad ac amser
y cyfarfodDYDD LLUN, 18 CHWEFROR 2019, 4.30 PM

Lleoliad YSTAFELL BWYLLGORA 4 - NEUADD Y SIR

Aelodaeth Cynghorydd McGarry (Cadeirydd) YCynghorwyr Ahmed, Carter, Ebrahim, Goddard, Jenkins, Kelloway, Lent a/ac Molik

Agenda Terfynol

1 Ymddiheuriadau am Absenoldeb

Derbyn ymddiheuriadau am absenoldeb.

2 Datgan Buddiannau

l'w gwneud ar ddechrau'r eitem agenda dan sylw, yn unol â Chod Ymddygiad yr Aelodau.

3 Cynllun Corfforaethol Drafft 2019/20 a Chynigion Cyllidebol Drafft 2019/20 (*Tudalennau 3 - 222*)

Bwrw ati i graffu cyn gwneud penderfyniad ar Gynllun Corfforaethol Drafft 2019-2022 a Chynigion Cyllidebol Drafft 2019-20, cyn iddynt gael eu hystyried gan y Cabinet.

(a)	Trosolwg Corfforae	ethol			4.35 pm
(b)	Cynigion Tai a Chy	vmunedau			5.10 pm
(C)	Gwasanaethau Gwasanaethau Oe	,	_	cynigion	6.00 pm

4 Eitemau Brys (os oes rhai)

5 Y Ffordd Ymlaen

Adolygu'r dystiolaeth a'r wybodaeth a gasglwyd wrth ystyried pob eitem agenda, cytuno ar sylwadau a phryderon yr Aelodau a'u pasio ymlaen at yr Aelod Cabinet perthnasol gan y Cadeirydd, a nodi eitemau i'w cynnwys ym Mlaenraglen Waith y Pwyllgor.

6 Dyddiad y cyfarfod nesaf – 6 Mawrth 2019 am 4:30pm, Ystafell Bwyllgor 4, Neuadd y Sir

Davina Fiore

Cyfarwyddwr Llywodraethu a Gwasanaethau Cyfreithiol Dyddiadd: Dydd Mawrth, 12 Chwefror 2019 Cyswllt: Andrea Redmond, 02920 872434, a.redmond@caerdydd.gov.uk

CYNGOR CAERDYDD CARDIFF COUNCIL

COMMUNITY & ADULT SERVICES SCRUTINY COMMITTEE

18 FEBRUARY 2019

DRAFT CORPORATE PLAN 2019–2022 and 2019-20 DRAFT BUDGET PROPOSALS

Purpose of Report

- The Council's Constitution allows Scrutiny Committees to consider the draft Cabinet budget proposals prior to their consideration by the Cabinet and Full Council. This report provides Members with context for the scrutiny of those sections of the Council's draft Corporate Plan 2019-2022 and draft 2019/20 Budget Proposals that relate to the portfolios and service areas that fall within the remit of this Committee.
- 2. The scope of the scrutiny is as follows:
 - the relevant sections of the Corporate Plan;
 - the relevant Budgetary Proposals and their alignment with the Corporate Plan to test whether they support delivery of the aims and priorities detailed in the Corporate Plan;
 - the relevant Budgetary Proposals in terms of potential impact on service delivery, service users and citizens of Cardiff; and the achievability and deliverability of the proposed savings.
- 3. The Cabinet will consider the Scrutiny Committee's comments and recommendations prior to finalising their budget proposals. The draft Cabinet budget proposals will be taken to the Cabinet Meeting on 21 February 2019 for agreement, and at this meeting, a formal decision will also be taken determining the Cabinet's budget recommendations for consideration by Council, at its meeting on 28 February 2019.

Structure of Papers

4. Attached to this report, Members will find the following appendices, which contain information relevant to this Committee's terms of reference:

Appendix 1	-	Draft Corporate Plan 2019-22
Appendix 2	-	Directorate Budgetary Analysis sheet – Social Services
Appendix 3	-	Directorate Budgetary Analysis sheet – People & Communities: Housing & Communities
Appendix 4	-	2019/20 Directorate Savings Proposals
Appendix 5	-	Financial Pressures 2019/20
Appendix 6	-	Capital Programme
Appendix 7	-	Employee Implications of Budget
Appendix 8	-	Fees and Charges – General
Appendix 9	-	Fees and Charges - HRA
Appendix 10	-	Budget Consultation Report 2019/20

- 5. The financial savings, financial pressures, capital programme, fees and charges, and employee implications papers have been colour-coded as follows:
 - a. **Shaded peach -** Housing & Communities proposals that fall under Cllr Thorne's portfolio within this Committee's terms of reference
 - b. **Shaded light green -** Housing & Communities proposals that fall under Cllr Elsmore's portfolio within this Committee's terms of reference.
 - c. Shaded pink Social Services (Adult Services) proposals that fall within this Committee's terms of reference.
- 6. Please note that any lines highlighted in **grey** are not applicable to this Scrutiny Committee.
- 7. The Directorate Budgetary Analysis sheets are attached at Appendices 2 and 3 provide current year information. Each line is coded alphabetically (on the far left) and the letters correspond to the cross-reference column (headed x-ref) on the Savings Proposals spreadsheet.

Structure of Meeting

- 8. The following Cabinet Members and officers have been invited to give a short presentation providing a **corporate overview** of the 2019-20 Budget Proposals as they impact on the Committee's terms of reference, and to answer any general questions arising:
 - Cllr Chris Weaver (Cabinet Member for Finance, Modernisation and Performance)
 - Christine Salter (Corporate Director, Resources)
 - Ian Allwood (Head of Finance).
- 9. The meeting is then structured by **Directorate**, as follows:
 - Housing & Communities Directorate Cllr Lynda Thorne, Cabinet Member Housing & Communities; and Cllr Susan Elsmore, Cabinet Member – Social Care, Health & Wellbeing
 - Social Services (Adult Services) Directorate Cllr Susan Elsmore, Cabinet Member – Social Care, Health & Wellbeing

SUMMARY OF DRAFT CORPORATE PLAN 2019-22

- 10. In July 2017, the Council's new Administration set out a policy programme and associated delivery commitments entitled 'Capital Ambition' establishing the Cabinet's key priorities for the municipal term, and outlining a programme of action to continue to drive the city economy forward, whilst ensuring that the all residents feel benefits of success. It focussed on four main areas, which form the basis for the Corporate Plan 2019-22:
 - Working for Cardiff: Making sure that all our citizens can contribute to, and benefit from, the city's success.
 - Working for Wales: A successful Wales needs a successful capital city.
 - Working for the Future: Managing the city's growth in a sustainable way.
 - Working for Public Services: Making sure our public services are delivered efficiently, effectively and sustainably in the face of the rising demand and reducing budgets.
- 11. The Corporate Plan and the Well-being Plan are key documents in delivering Capital Ambition, as they translate the administration's priorities into deliverable organisational objectives. The Well-being of Future Generations Act also places a

statutory duty on Public Bodies to publish well-being objectives. In Cardiff, the Council and the Public Service Board have adopted the same seven well-being Objectives, reflecting their shared aspirations for the city and a common understanding of challenges. The Corporate Plan is therefore structured around Capital Ambition priorities and seven well-being objectives, as follows:

Working for Cardiff

Well-being Objectives:

- Cardiff is a great place to grow up
- Cardiff is a great place to grow older
- Supporting people out of poverty
- Safe, confident and empowered communities

Working for Wales

Well-being Objective:

• A capital city that works for Wales

Working for the Future

Well-being Objective:

• Cardiff grows in a resilient way

Working for Public Services

Well-being Objective:

- Modernising and integrating our public services
- 12. The Corporate Plan makes clear the steps the Council will undertake tomake progress in achieving these objectives. The Corporate Plan also sets out the Performance Measures and targets that will enable the Council, including its scrutiny committees, to monitor delivery. The example below demonstrates how the Well-being Objectives, Steps and Performance Measures relate to one another as part of a coherent policy framework:
 - Capital Ambition Priority: Working for Cardiff
 - Well-being Objective: Supporting people out of poverty
 - **Step**: Better support people into work by further integrating employment support services.
 - Performance Measures (KPI):

- The number of interventions which supported people receiving into work advice through the Gateway – Target = 43,000.
- The number of clients who have been supported into employment having received tailored support through the Gateway - Target = 623
- The number of employers which have been assisted by the Council's employment support service – Target = 200.

SUMMARY AND OVERVIEW OF BUDGETARY POSITION 2019/20

 As at 11 February 2019, the Council finds itself with a budgetary gap of approximately £32 million for 2019/20, before savings have been accounted for. The shortfall comprises of:

BUDGETARY GAP	£000
Resources Available	612,608
Resources Required	645,046
Shortfall before savings	32,438

14. The resources available to finance the budget before any increase in the rate of Council Tax are made up as follows:

Resources Available	£000
Resources from WG	444,629
Council Tax (at nil increase)	167,979
Total Resources Available	612,608

15. The following table summarises the resources required to cover base expenditure, commitments and budget realignments.

Resources Required	£000
2018/19 adjusted base (after transfers)	610,400
New Responsibilities (per settlement)	637
New Specific Grant funding for Social Services (per settlement)	(3,000)
Employee Costs	4,412
Demographic Pressures	3,500
Commitments	2,997
Directorate Expenditure Realignments	5,599
Exceptional Inflation	3,186
Schools pressures	12,520

Resources Required	£000
New directorate pressures	4,795
Total Resources Required	645,046

16. The table below identifies how the funding shortfall will be addressed:

Funding Gap	£000
Directorate Savings	(19,157)
Partial deletion of Financial Resilience Mechanism	(200)
Schools' contribution to meeting pressures	(3,586)
Net Council Tax increase at 4.9%	(6,745)
Use of Reserves	(2,750)
TOTAL	(32,438)

- 17. In respect of savings proposals of £19.157 million, shown in Appendix 4:
 - £4.878 million are savings from employee costs;
 - £15.976 million are savings from other spend; and
 - £1.697 million net reduction in income budgets.

These overall figures include the write-out of budgets linked to the proposal to secure a private tenant for the New Theatre within Economic Development. This includes a reduction in income budgets, which offsets other savings in respect of the generation of additional income, which otherwise total £3.855 million overall.

18. To enable the Committee to understand the prioritisation of proposed savings across directorates, the table below sets out the level of savings proposals for each directorate, as a percentage of overall savings.

Total Savings	Employee Costs £000	Other Spend £000	Income £000	Total £000	% of overall saving
Corporate Management	40	126	0	166	1%
Economic Development	1,876	6,679	(5,402)	3,153	16%
Education and Lifelong Learning	270	1,032	140	1,442	8%
People & Communities – Housing and Communities	423	95	350	868	5%

Total Savings	Employee Costs £000	Other Spend £000	Income £000	Total £000	% of overall saving
People & Communities – Social Services	0	5,750	250	6,000	31%
Planning, Transport & Environment	477	1,810	1,982	4,269	22%
Resources – Governance & Legal	119	42	211	372	2%
Resources - Resources	1,673	442	772	2,887	15%
Total	4,878	15,976	(1,697)	19,157	100%

Directorate Financial Pressures 2019/20

19. The Financial Pressures Summary is attached at **Appendix 5**, colour coded as set out at paragraph 5. Further details are provided below, under the relevant Cabinet Member portfolio section.

Council Capital Programme 2019/20- 2023-24

20. The draft Capital Programme is attached at **Appendix 6**, colour coded as set out at paragraph 5. Further details are provided below under each relevant Directorate section.

Employee Implications of Budget

21. This table, attached at **Appendix 7**, provides a summary of the impact on posts across the Council. The employee implications of savings proposals within Directorates are colour coded as per paragraph 5 of this report.

Fees and Charges

22. **Appendices 8 & 9** provide a summary of Fees and Charges, colour coded as per paragraph 5 of this report. Members will note that **Appendix 9** sets out fees and charges specific to the HRA.

Specific Proposals within CASSC Terms of Reference

23. This section of the report provides the Committee with an opportunity to consider the draft Cabinet budgetary proposals and their alignment to the Corporate Plan 2019 – 2022, for the proposals which relate to this Committee's terms of reference. These are set out below by Directorate, in the order shown on the agenda for this meeting.

Housing and Communities Directorate

24. Councillor Lynda Thorne, Cabinet Member for Housing & Communities; Councillor Susan Elsmore, Cabinet Member for Social Care, Health & Wellbeing; and Jane Thomas, Assistant Director of Housing & Communities have been invited to give presentations and answer Members' questions on the relevant sections of the Draft Corporate Plan and budget proposals for this Directorate.

Councillor Thorne – Housing & Communities

25. Members are asked to refer to **the Appendices attached**, in relation to the following proposals, shaded **peach**:

Capital Ambition Priority: Working for Cardiff

Well-being Objective 1.2: Cardiff is a great place to grow older

Steps:

Deliver the Older Persons Housing Strategy to support independent living, fully understanding their housing needs and aligning work between Council and Health Services including:

- Working to build and refurbish 'care-ready' schemes for older people;
- Developing an Older Persons and Accessible Homes Unit to provide personcentred information, advice and assistance;
 Developing innovative models of care, support and nursing services. (With Councillor Elsmore)

Address social isolation and enhance quality of life of older people by developing inter-generational working with schools, Hubs, community groups, and private sector partners and delivering support at community facilities. (with Cllr Susan Elsmore & Cllr Sarah Merry)

Key Performance Measures:

Managing Demand: Joining up Social Care, Health and Housing

Measure	Target
Adults who are satisfied with the care and support they receive.	80%
Adults reporting that they felt involved in any decisions made about their care and support.	80%
The percentage of clients who felt able to live independently in their homes following support from Independent Living Services.	95%
The percentage of adults who completed a period of reablement and have a reduced package of care and support six months later.	N/A
The number of people who accessed the Community Resource Team.	1,400
The total hours of support provided by the Community Resources Team.	30,000
The percentage of new cases dealt with directly at First Point of Contact with no onward referral to Adult Services.	70% - 80%
The average number of calendar days taken to deliver a Disabled Facilities Grant (from initial contact to certified date).	180
The percentage of Telecare calls resulting in an ambulance being called out.	6% - 10%
The percentage of people who feel reconnected into their community through interventions by the Day Opportunities team.	80%
The rate of delayed transfers of care for social care reasons per 1,000 population aged 75 or over.	2.33

Supporting People: Age Friendly and Dementia Friendly City

Measure	Target
The percentage of Council staff completing Dementia Friends training.	40%
The number of businesses pledging their commitment to work towards becoming Dementia Friendly.	40
The number of Dementia Friendly City events held.	100

Capital Ambition Priority: Working for Cardiff

Well-being Objective 1.3: Supporting people out of poverty

Steps:

Ensure support is available to **mitigate potentially negative consequences associated with the roll-out of Universal Credit** by:

- Providing digital access and assistance across the city;
- Working with private landlords to identify how the Council can help them with the change by March 2020;
- Working with Jobcentre Plus, Registered Social Landlords and other partners to ensure that vulnerable individuals get the budgeting support they need;
- Further developing the telephone advice line for customers.

Deliver the Rough Sleeper Strategy, and the Homelessness Strategy, to **address rough sleeping in the city** by:

- Extending the 'No First Night Out' policy;
- Extending the capacity of the Housing First scheme to make better use of the private rented sector;

- Building on the multi-agency team around rough sleepers to include substance misuse, probation and mental health services;
- Implementing the diversionary pathway for anti-social behaviour and begging in partnership with South Wales Police.

Key Performance Measures:

Tackling Poverty

Measure	Target
The number of customers supported and assisted with their claims for Universal Credit.	1,500
Additional weekly benefit identified for clients of the City Centre Advice Team.	£13,000,000

Tackling Homelessness and Rough Sleeping

Measure	Target
The number of multi-agency interventions which supported rough sleepers into accommodation.	168
The percentage of households threatened with homelessness successfully prevented from becoming homeless.	70%
The percentage of people who experienced successful outcomes through the Homelessness Reconnection Service.	70%
The percentage of clients utilising Housing First for whom the cycle of homelessness was broken.	60%
The number of people positively moved on from second-stage accommodation.	150

Capital Ambition Priority: Working for Cardiff

Well-being Objective 1.4: Safe, confident and empowered communities

Steps:

Deliver a co-ordinated response to the UK leaving the European Union, including:

- Putting in place local advice and support to enable EU Citizens in Cardiff to access the EU Citizen Settlement Scheme by April 2019;
- Responding to any civil contingencies emerging from a disruptive or 'no deal' Brexit;
- Ensuring a cross-public service approach to services and communications through the Cardiff Public Services Board. (with Councillor Huw Thomas)

Implement the Welsh Government Cohesion Action Plan and review local delivery from 2019/20.

Implement the Home Office Counter Extremism Strategy and review local delivery from 2019/20.

Develop an action plan to deliver the outcomes of the Young People and Drugs Joint Scrutiny Committee Report within six months of the Scrutiny report being approved.

Continue to deliver the Community Well-being Hubs programme, in collaboration with partners, including:

- Progressing plans for Youth Hubs in the City Centre, Butetown and Ely;
- Working with the Health Board on the Cardiff Royal Infirmary and other Wellbeing Hubs;
- Exploring opportunities for investment in Community Well-being Hubs; Ensuring people are connected with local service providers and activities in their neighbourhood through Community Inclusion Officers. (with Councillor Susan Elsmore)

Capital Ambition Priority: Working for the Future

Well-being Objective 3.1: Cardiff Grows in a resilient way

Deliver 2,000 new Council homes, of which at least 1,000 will be delivered by May 2022.

Key Performance Measures:

Housing

Measure	Target
Total number of new Council homes completed and provided.	400 cumulative

Savings Proposals - Appendix 4 (these proposals total £435,000)

- a) Line 26 Realignment of funding for homelessness service delivery £250,000
- b) <u>Line 28</u> Review of Benefits Service in line with rollout of Universal Credit -£125,000
- c) Line 31 Review of Adams Court and realignment of grant funding £30,000
- d) Line 34 Citizen Advice Bureau (CAB) Contract Agreed Reduction £30,000

Financial Pressures – Appendix 5

e) **<u>FP3</u>** – Older Persons and Accessible Homes Unit - £150,000

Capital Programme- Appendix 6

- f) Line 2 Owner Occupier Costs Housing Regeneration
- g) Line 3 Alleygating
- h) Line 4 Neighbourhood Renewal Schemes
- i) Line 26 Travellers Site Expansion
- j) Line 27 Butetown Pavilion/ Creative Hub

- k) Line 28 City Centre Youth Hub
- I) Line 96 Regeneration and Area Improvement Strategies (HRA)
- m) Line 97 External and Internal Improvements to Buildings (HRA)
- n) Line 98 New Build and Acquisitions (HRA)
- o) Line 99 Disabled Facilities Services (HRA)

Employee Implications of Budget – Appendix 7

p) **<u>FP3</u>** – Create 5 posts – Older Persons and Accessible Homes Unit

Fees and Charges – Appendix 8

q) Line 254 - Gypsy Sites - Rent - per pitch - per week

Attached as **Appendix 9** are fees are charges specific to the HRA.

Councillor Elsmore – Social Care, Health & Wellbeing

26. Members are asked to refer to **the Appendices attached**, in relation to the following proposals, shaded **light green**:

Capital Ambition Priority: Working for Cardiff

Well-being Objective 1.2: Cardiff is a great place to grow older

Steps:

Deliver the Older Persons Housing Strategy to support independent living, fully understanding their housing needs and aligning work between Council and Health Services including:

- Working to build and refurbish 'care-ready' schemes for older people;
- Developing an Older Persons and Accessible Homes Unit to provide personcentred information, advice and assistance;
- Developing innovative models of care, support and nursing services. (Cllr Lynda Thorne

Address social isolation and enhance quality of life of older people by developing inter-generational working with schools, Hubs, community groups, and private sector partners and delivering support at community facilities. (with Councillor Lynda Thorne & Councillor Sarah Merry)

Key Performance Measures:

Managing Demand: Joining up Social Care, Health and Housing

Measure	Target
Adults who are satisfied with the care and support they receive.	80%
Adults reporting that they felt involved in any decisions made about their care and support.	80%
The percentage of clients who felt able to live independently in their homes following support from Independent Living Services.	95%
The percentage of adults who completed a period of reablement and have a reduced package of care and support six months later.	N/A
The number of people who accessed the Community Resource Team.	1,400
The total hours of support provided by the Community Resources Team.	30,000
The percentage of new cases dealt with directly at First Point of Contact with no onward referral to Adult Services.	70% - 80%
The average number of calendar days taken to deliver a Disabled Facilities Grant (from initial contact to certified date).	180
The percentage of Telecare calls resulting in an ambulance being called out.	6% - 10%
The percentage of people who feel reconnected into their community through interventions by the Day Opportunities team.	80%
The rate of delayed transfers of care for social care reasons per 1,000 population aged 75 or over.	2.33

Capital Ambition Priority: Working for Cardiff

Well-being Objective 1.4: Safe, confident and empowered communities

Steps:

Deliver the actions identified in the Cardiff & Vale of Glamorgan Violence against Women, Domestic Abuse and Sexual Violence Strategy 2018-2023 including the commissioning of a regional service for male victims.

Continue to deliver the Community Well-being Hubs programme, in collaboration with partners, including:

- Progressing plans for Youth Hubs in the City Centre, Butetown and Ely;
- Working with the Health Board on the Cardiff Royal Infirmary and other Wellbeing Hubs;
- Exploring opportunities for investment in Community Well-being Hubs; Ensuring people are connected with local service providers and activities in their neighbourhood through Community Inclusion Officers. (with Councillor Lynda Thorne)

Key Performance Measures:

Safeguarding and Supporting Vulnerable People

Measure	Target
The percentage of Council Staff completing Safeguarding	100%
Awareness Training.	

Measure	Target
The percentage of Council staff completing the Level 1 online	100%
module of the National Training Framework on violence	
against women, domestic abuse and sexual violence as a	
percentage of all staff.	

Savings Proposals - Appendix 4 (these proposals total £110,000)

- a) Line 25 Smart House/Shop Services £30,000
- b) Line 29 Review of Independent Living Service £60,000
- c) <u>Line 32</u> Review of the Day Opportunities Team within Independent Living Services - £20,000

Financial Pressures – Appendix 5

None

Capital Programme – Appendix 6

- d) Line 1 Disabled Adaptations Grants
- e) Line 25 Domestic Abuse Multi Agency Hub
- f) Line 54 Disabled Adaptations Grant
- g) Line 67 Enable Grant (Welsh Government)

Employee Implications of Budget – Appendix 7

None

Fees and Charges – Appendix 8

- h) <u>Line 256</u> Disabled Facilities Services 6% admin costs on home improvement loans
- i) Line 257 Disabled Facility Grant Income
- j) Lines 444-445 Meals on Wheels (24/7 services)
- k) Lines 446 456 Telecare (24/7 services)
- I) Lines 457 468 Security (24/7 services)

Social Services (Adult Services) Directorate

27. Councillor Susan Elsmore, Cabinet Member for Social Care, Health & Wellbeing; and Claire Marchant, Director of Social Services have been invited to give a presentation and answer Members' questions on the relevant sections of the Draft Corporate Plan and budget proposals for this Directorate.

28. Members are asked to refer to **the Appendices attached**, in relation to the following proposals, shaded **pale pink**:

Capital Ambition Priority: Working for Cardiff

Well-being Objective 1.2: Cardiff is a great place to grow older

Steps:

Empower people to remain independent at home and **reduce reliance on intensive interventions** by preventing hospital admissions, accelerating safe hospital discharge and supporting assisted living. Key activities will include:

- Commencing a phased implementation of the new model of Community Resource Teams, including the Get Me Home Plus Service, to improve and expand the provision to enable people to remain independent at home;
- **Developing a new way of delivering domiciliary care by March 2021** that fully reflects local and community provision and the priorities of the Older Persons Housing Strategy;
- Implementing the 'Discharge to Assess' model by March 2021, building on the success of the First Point of Contact, enabling more people to be discharged safely through the development of night care services.

Key Performance Measures:

Measure	Target
Adults who are satisfied with the care and support they receive.	80%
Adults reporting that they felt involved in any decisions made about their care and support.	80%
The percentage of clients who felt able to live independently in their homes following support from Independent Living Services.	95%
The percentage of adults who completed a period of reablement and have a reduced package of care and support six months later.	N/A
The number of people who accessed the Community Resource Team.	1,400
The total hours of support provided by the Community Resources Team.	30,000
The percentage of new cases dealt with directly at First Point of	70% -
Contact with no onward referral to Adult Services.	80%
The average number of calendar days taken to deliver a Disabled Facilities Grant (from initial contact to certified date).	180
The percentage of Telecare calls resulting in an ambulance being called out.	6% - 10%
The percentage of people who feel reconnected into their community through interventions by the Day Opportunities team.	80%
The rate of delayed transfers of care for social care reasons per 1,000 population aged 75 or over.	2.33

Managing Demand: Joining up Social Care, Health and Housing

As a Dementia Friendly City, support those affected to contribute to, and participate in, mainstream society by:

- Undertaking Dementia Friends training across the Authority with the aim of 100% compliance amongst Council staff by April 2021;
- Developing e-module training in collaboration with the Alzheimer's Society that will be delivered through the Cardiff Academy by March 2020;
- Encouraging businesses to pledge their commitment to becoming Dementia Friendly by delivering the Council's awareness and engagement programme;
- Developing a dementia-focused website by March 2020 to support those with dementia, carers, families as well as businesses who want to better support those with dementia;
- Delivering locality-focused dementia awareness events.
- Supporting People: Age Friendly and Dementia Friendly City

Key Performance Measures:

Measure	Target
The percentage of Council staff completing Dementia Friends training.	40%
The number of businesses pledging their commitment to work towards becoming Dementia Friendly.	40
The number of Dementia Friendly City events held.	100

Capital Ambition Priority: Working for Cardiff

Well-being Objective 1.4: Safe, confident and empowered communities

Steps:

Ensure children and adults are protected from risk of harm and abuse by:

- Implementing the **Child and Adult Exploitation Strategy** to encompass new and emerging themes of child and adult exploitation;
- Initiating **regional discussions** with the Vale of Glamorgan Council by March 2020 to develop a joint regional Child and Adult Exploitation Strategy;
- Implementing the new All-Wales Adult Safeguarding Procedures by March 2020 – in consultation with staff and partners – to ensure that adults at risk are protected from harm.

Continue the implementation of a **strengths-based approach to social work practice** to put individuals, families and communities at the centre of their own wellbeing by:

- Refreshing the Signs of Safety Implementation Plan to embed strengths-based practice in partnership with families to support children to remain at home, supported by a safety plan by March 2020;
- Establishing and embedding **strengths-based practice in Adult Services** by March 2022.

Implement the Cardiff and Vale Regional Partnership Board transformational proposals for a **'Healthier Wales'** by 2021.

Continue to develop and support the workforce by:

- Implementing the requirements of the Regulation and Inspection of Social Care (Wales) Act (RISCA) 2016 and ensuring that all internal and external domiciliary care workers are appropriately qualified and registered by March 2020;
- Delivering a reduction in agency workforce and vacancies in the children's social workers by implementing a recruitment and retention strategy and refreshed workforce plan.

Deliver a three-year plan that combines service and financial planning for adults and children's social services.

(With Councillor Graham Hinchey)

Support people with learning disabilities and mental health issues to be more independent by:

- Implementing a Regional Learning Disabilities Commissioning Strategy by March 2020;
- In collaboration with the University Health Board, implementing the recommendations of the Community Services Review on the future model of the service by March 2020.

Key Performance Measures:

Safeguarding and Supporting Vulnerable People

Measure	Target
The percentage of Council Staff completing Safeguarding Awareness Training.	100%
The percentage of Council staff completing the Level 1 online module of the National Training Framework on violence against women, domestic abuse and sexual violence as a percentage of all staff.	100%
The percentage of adult protection enquiries completed within seven days.	99%
The number of domiciliary care workers registered with Social Care Wales.	250

Savings Proposals - Appendix 4 (these proposals total £4m)

- a) <u>Line 35</u> Maximise use of Community Resource Team (CRT) to support people to become more independent £1m
- b) Line 36 Community Provision for older people Improve the use and effectiveness of community provision to ensure people receive the right type and level of support at the right time in their lives - £1m
- c) Line 38 Enabling people with a Learning Disability to live the lives they want to live with reduced levels of community support £500,000

- d) Line 39 Enabling people with a Mental Health Issue to live the lives they want to live with reduced levels of community support - £500,000
- e) Line 41 Improve the cost effectiveness of Social Services commissioning arrangements £1m

Financial Pressures – Appendix 5 (these proposals total £640,000)

- f) <u>FP5</u> Create new additional workers at Ty Canna Transitional Outreach Workers - £108,000
- g) **<u>FP7 -</u>** Safe systems for lone workers £32,000
- h) FP9 Potential Cost Implications of Supported Living Tender in 2019 £500,00

Capital Programme – Appendix 6

None

Employee Implications of Budget – Appendix 7

- i) <u>Line 32</u> Delete 5.6 vacant posts, replace with 3.7 new posts Review of the Day Opportunities Team within the Independent Living Services
- j) <u>FP5</u> Create 4 new additional workers at Ty Canna Transitional Outreach Workers

Fees and Charges – Appendix 8

k) Line 469 - Maximum Charge for Non-Residential Care Services - per week

Resources

29. Within the Community & Adult Services Scrutiny Committee's Terms of Reference is the requirement to scrutinise Community Safety and Crime & Disorder.

Capital Ambition Priority: Working for Cardiff

Well-being Objective 1.4: Safe, confident and empowered communities

Steps:

Deliver a co-ordinated response to the UK leaving the European Union, including:

- Putting in place local advice and support to enable EU Citizens in Cardiff to access the EU Citizen Settlement Scheme by April 2019;
- Responding to any civil contingencies emerging from a disruptive or 'no deal' Brexit;
- Ensuring a cross-public service approach to services and communications through the Cardiff Public Services Board. (with Councillor Huw Thomas)

Implement the Welsh Government Cohesion Action Plan and review local delivery from 2019/20.

Implement the Home Office Counter Extremism Strategy and review local delivery from 2019/20.

Develop an action plan to deliver the outcomes of the Young People and Drugs Joint Scrutiny Committee Report within six months of the Scrutiny report being approved.

Drive up standards in the private rented housing sector by taking enforcement action against rogue agents and landlords letting and managing properties.

Consultation & Engagement Process

30. The Council's budget consultation survey launched on the 16 November 2018 and ran until 2nd January 2019.

A range of mechanisms were used as part of the process, including:

<u>Email</u>

- The survey was promoted via email to:
 - The Citizens' Panel (approximately 6,000 residents)
 - Councillors, Council Staff and Cardiff Public Services Board members
 Community Councils
 - 100 third sector organisations working with target groups including Minority Ethnic, younger people and those with a disability.
- Teams across the Council were encouraged to promote the survey (where GDPR rules allowed) by emailing customers through existing email lists, particularly where budget proposals may affect specific groups.
- The consultation was promoted to Council supported networks, including:
 - Cardiff 50+ Forum
 - Cardiff Access Forum
 - Employee Black Minority Ethnic Network
 - Cardiff Youth Council
- A separate shorter survey of 5 key questions from the main survey and 3 demographic questions was distributed to secondary schools across Cardiff, offering entrance into a Prize Draw to win a £20 shopping voucher. Any enquiries from the public were directed to consultation@cardiff.gov.uk where they were

picked up by Cardiff Research Centre staff and directed to relevant officers across the Council.

Internet/Intranet

• The consultation was given dedicated pages on the Councils website and promoted to Council employees via DigiGov, the Staff App and the Council's computer screen saver.

Social Media

- The survey was promoted to almost 90,000 followers via Facebook and Twitter by the Corporate Communications Team throughout the consultation period.
- Targeted promotion was facilitated via stakeholder's social media accounts and Facebook boosts aimed at those less frequently heard i.e. under 25's, Minority Ethnic groups and those living in the 'Southern Arc' of the city.
- A series of online polls were hosted on Facebook/Twitter to boost responses to key questions within the consultation.

Face to Face and Hard Copies

- Posters and 2,500 hard copies of the consultation document (plus 500 Welsh) were distributed to libraries, hubs, core council buildings and community settings (Thornhill Church Centre, Dusty Forge and Chapter Arts). Drop boxes were provided in hubs and libraries for the public to deposit their returns. Council officers were on hand at Central Library and Grangetown Hub to answer questions.
- Hard copies, with freepost return envelopes, were also delivered to selected streets in St Mellons, Llanrumney, Ely and Caerau (areas that typically have a poor response rate).
- A facilitated focus group session was held with Diverse Cymru members.

<u>RESULTS</u>

- A combined total of **2,078** validated responses were received.
- The results presented in **Appendix 10** to this report are set out by well-being objective Cardiff Council's priorities as set out in Capital Ambition.
- Responses are broken down by age, gender, ethnic background, Welsh Speakers, those with a disability and those living in the least or most deprived areas of the city.

- In addition, the analysis includes the response from those living in the 'Southern Arc' of Cardiff which comprises the following electoral divisions: Adamsdown, Butetown, Caerau, Canton, Ely, Grangetown, Llanrumney, Riverside, Rumney, Splott, Trowbridge (see map at Appendix B)
- Comments most frequently made, including those during face-to-face engagement, are included alongside the core data. For all survey comments please see *Appendix C*.
- A summary of comments from the focus group facilitated by Diverse Cymru are included for relevant questions.
- Results of the Youth Survey are also included for relevant questions 30
 responses were received to the Youth Survey. Whilst an important contribution
 to the consultation, the survey response should be seen as providing contextual
 feedback and should not be treated as statistically robust.

Areas Relevant to CASSC:

Cardiff is a great place to grow older

- When you think about life in old age, what things worry you? (page 14)
- If, when you are older, you find it more difficult or are unable to look after yourself, or your home, what sort of care and support would you prefer? (page 15)
- What facilities would it be important for you to have in your close environment? (page 18)
- Is the purchase of assistive equipment something that would be of interest to you (page 20)

Safe, confident and empowered communities

- Have you heard of Dewis Cymru?
- Have you used Dewis Cymru? (page 24)

Way Forward

31. Members have the opportunity to scrutinise the draft Corporate Plan 2019-22, the alignment of the draft budgetary proposals 2019/20 with the draft Corporate Plan, the potential impact of the draft budgetary proposals on service delivery, service users and citizens of Cardiff and the achievability and deliverability of the budget proposals.

- 32. Officers will make a presentation on the overall budget position, and issues falling within the terms of reference of this Committee. The relevant Cabinet Members and Officers will be available to answer Members' questions.
- 33. Following consideration of the budget proposals, presentations and answers to Member questions, the Committee may wish to provide its comments, observations and recommendations to the Cabinet for consideration at their meeting on 21 February 2019.

Legal Implications

34. The Scrutiny Committee is empowered to enquire, consider, review and recommend but not to make policy decisions. As the recommendations in this report are to consider and review matters there are no direct legal implications. However, legal implications may arise if and when the matters under review are implemented with or without any modifications. Any report with recommendations for decision that goes to Cabinet/Council will set out any legal implications arising from those recommendations. All decisions taken by or on behalf of the Council must (a) be within the legal powers of the Council; (b) comply with any procedural requirement imposed by law; (c) be within the powers of the body or person exercising powers on behalf of the Council; (d) be undertaken in accordance with the procedural requirements imposed by the Council e.g. Scrutiny Procedure Rules; (e) be fully and properly informed; (f) be properly motivated; (g) be taken having regard to the Council's fiduciary duty to its taxpayers; and (h) be reasonable and proper in all the circumstances.

Financial Implications

35. The Scrutiny Committee is empowered to enquire, consider, review and recommend but not to make policy decisions. As the recommendations in this report are to consider and review matters there are no direct financial implications at this stage in relation to any of the work programme. However, financial implications may arise if and when the matters under review are implemented with or without any modifications. Any report with recommendations for decision that goes to Cabinet/Council will set out any financial implications arising from those recommendations.

RECOMMENDATION

The Committee is recommended to give consideration to the information attached to this report and received at this meeting and to submit any recommendations, observations or comments to the Cabinet.

Davina Fiore Director of Governance and Legal Services 12 February 2019 Mae'r dudalen hon yn wag yn fwriadol

Cardiff Council Corporate Plan 2019-22 Delivering Capital Ambition

Mae'r ddogfen hon ar gael yn Gymraeg hefyd. This document is also available in Welsh.

Cardiff's Corporate Plan 2019-22

Capital Ambition Priority 1: Working for Cardiff

- 1.1 Cardiff is a great place to grow up
- 1.2 Cardiff is a great place to grow older
- 1.3 Supporting people out of poverty
- 1.4 Safe, confident and empowered communities

Capital Ambition Priority 2: Working for Wales

2.1 A capital city that works for Wales

Capital Ambition Priority 3: Working for the Future

3.1 Cardiff grows in a resilient way

Capital Ambition Priority 4: Working for Public Services

4.1 Modernising and integrating our public services

Capital Ambition

To outline its ambitions for the city, the Council's Administration set out a policy programme for the five years from 2017 to 2022, entitled 'Capital Ambition'. Capital Ambition identifies four priorities:

- Working for Cardiff: Making sure that all our citizens can contribute to, and benefit from, the city's success.
- Working for Wales: A successful Wales needs a successful capital city.
- Working for the Future: Managing the city's growth in a sustainable way.
- Working for Public Services: Making sure our public services are delivered efficiently, effectively and sustainably in the face of the rising demand and reducing budgets.

Delivering Capital Ambition

Delivering Capital Ambition, the Council's Corporate Plan, sets out how the Administration's priorities for Cardiff will be achieved, providing clarity on *what* will be delivered, and by *when*.

In accordance with the requirements of the Well-being of Future Generations (Wales) Act, *Delivering Capital Ambition* sets out Cardiff's Well-being Objectives, the steps it will take to achieve them and how we measure progress.

Glossary of Terms

- Well-being Objective: sets out what the Council wants to achieve
- Outcome Indicator: a measure of city-wide performance
- Steps: what the Council will do, and by when, to help achieve each Well-being Objective
- Key Performance Measures: measures of operational performance that indicate if the steps the Council are taking are effective
- Target: sets out a numerical value on Key Performance Measures to be achieved
- Budget Setting Process: how the Council will ensure that resources are allocated annually for the purpose of taking steps to meet its Objectives
- Self-Assessment: a process that directorates undertake to help shape Well-being Objectives and identify the commitments for inclusion in *Delivering Capital Ambition*

Setting Well-being Objectives

The Well-being Objectives were set following a self-assessment process undertaken by each directorate. This process was designed to ensure that each directorate had due regard to the sustainable development principle by encouraging a consideration of the five ways of working:

• Long term: The Objectives and steps in this plan were informed by the Well-being Assessment 2017, the Population Needs Assessment and work on Future Trends undertaken by the Cardiff Public Services Board.

- **Prevention:** Drawing on the evidence, our objectives and steps are designed to tackle both the immediate demand pressures on public services and the root causes of these pressures, most importantly through tackling poverty and inequality.
- Collaboration: The Well-being Objectives in this plan were developed in close collaboration with our public service partners, and the Public Services Board in Cardiff has adopted the same seven Well-being Objectives in its Well-being Plan, reflecting our shared aspirations and the common understanding of challenges facing the city.
- Integration: The Well-being Objectives cut across departmental silos, focussing on what all Council services can do to improve the well-being of the people of Cardiff, and contribute to the seven national Well-being Goals.
- **Involvement:** In developing the Well-being Objectives, we have drawn on the results of the Ask Cardiff citizen survey which received over 4,500 responses and on focus groups with 'seldom heard' groups.

The Council's Policy Framework

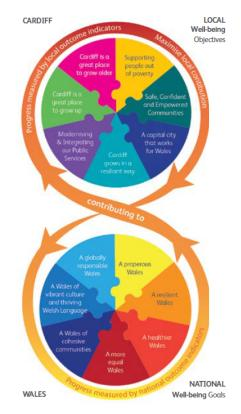
Capital Ambition sets out the Administration's policy agenda, focused on four priorities. The Corporate Plan and the Well-being Plan are key documents in delivering Capital Ambition, as they translate the Administration's priorities into deliverable organisational objectives.

- Corporate Plan: focuses on the issues and services which the Council has prioritised.
- Well-being Plan: focuses on areas of collaborative advantage in the delivery of public services. Both the Council and the Public Services Board will measure progress towards achieving the Well-being Objectives using the same indicators of city performance. Not only will this enable partners in Cardiff to keep track of how the city is performing, it will also help demonstrate Cardiff's contribution towards achieving the Welsh Government's aim of improving well-being nationally.

Contribution to National Well-being Goals

The Welsh Government has set out national Well-being Goals. Cardiff Council and the Cardiff Public Services Board have agreed local Well-being Objectives, which are complementary with the national Well-Being Goals. In order to measure Cardiff's progress towards achieving the seven Well-being Objectives, a series of high-level outcome indicators were selected which provide objective measures of the city's performance.

Outcome indicators are high-level indicators which measure long-term trends. They provide an overview of the city's performance, both over time and relative to other cities and local authorities. The trends they measure are difficult to influence directly and no single body or organisation can be held accountable for delivering them. Because both Cardiff Council and the Cardiff Public Services Board are working towards the same seven Well-being Objectives, it was agreed that the Council and the Public Services Board should adopt a complementary set of indicators when measuring progress against the Well-being Objectives.



Delivering Capital Ambition focuses on those outcome indicators most relevant to the Council, with most of the data sets allowing Cardiff's contribution to national performance to be tracked and measured.

A full set is of outcome indicators are published annually by the Cardiff Public Services Board, most recently in the <u>Cardiff in 2018</u> report, which provides an annual snapshot of how the city is performing

Cardiff in 2019: Fast Growing and Changing Demography

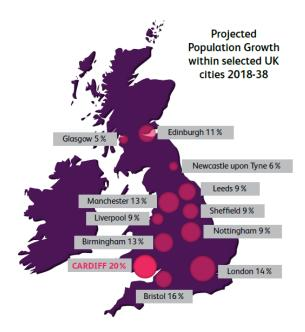
Over the last decade Cardiff grew by around 11%, or 34,600 people, and this growth is set to continue, with the Welsh capital projected to be the fastest-growing major British city.

Cardiff is also by far the fastest-growing local authority in Wales. Over the next 20 years the capital city is set to see a larger growth in population than the other 21 local authorities in Wales put together.

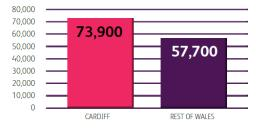
That so many people are choosing to live and work in Cardiff is good news, but it will strain our city's infrastructures and put new demands on our public services.

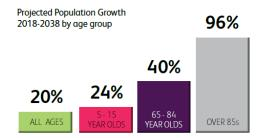
This is because the city's population growth will not be spread evenly across age groups. For example, the expected 24% increase in school age children over the next 20 years will mean that more school places and more teachers will be needed.

Similarly older people – particularly those over 85 years old whose numbers are expected to nearly double in the next 20 years – are more likely to need to go to hospital or the GP surgery, or need help from social care services.



Projected Population Growth 2018-2038



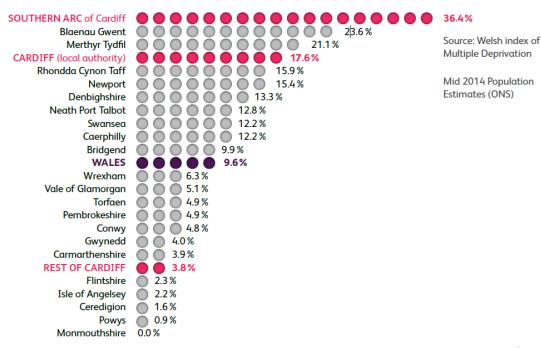


An unequal city

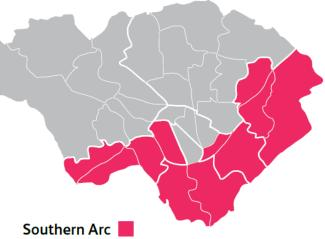
The gap between rich and poor in the city is too wide, and it is growing. For example, unemployment rates in Ely are around fifteen times higher than those in Lisvane.

Differences in health outcomes are even more pronounced, with a healthy life expectancy gap of between 22 and 24 years between the most and least deprived communities and mortality from, for example, heart disease seven times higher in Riverside than it is in Thornhill.

Percentage of population living in 10% Most Deprived Areas of Wales, 2014



In fact, if the 'Southern Arc' of Cardiff, from Ely in the West to Trowbridge in the East was considered a single local authority, it would be far and away the most deprived in Wales. This deprivation damages too many lives, it places pressure on public services and it breaks the bonds that help to create a strong society.



No end to austerity

At the same time as a rapid growth in demand, the city's public services have been enduring a long period of financial austerity.

During the past ten years the Council has made almost a quarter of a billion pounds in cumulative savings, and reduced the number of its non-school staff by 22%.

Looking ahead, the Council must close a budget gap of £92.9m over the next three years. This is the gap between the amount of funding available to the Council and the amount needed to maintain services for a fast-growing population. This means that there is no end to austerity in sight for public services in Cardiff. It will also mean that, in the medium term, the amount of funding available for 'non-statutory' services like parks, libraries or waste collection will make their continued delivery very challenging.

Well-being Objective 1.1: Cardiff is a great place to grow up

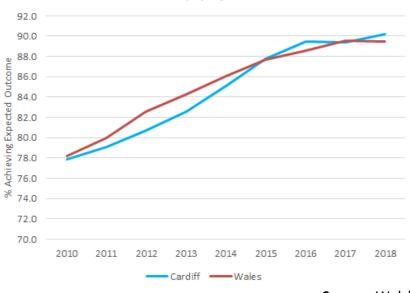
For most children and young people in our city, Cardiff is a great place to grow up. The performance of our city's schools and the achievements of learners are both improving fast and the city offers a wealth of opportunities in work, learning, sports, leisure and culture.

However, not all of our young people are benefitting from these opportunities. Much more needs to be done to address inequality in achievement and to support those children and young people who are disadvantaged – whether through disability, poverty, family circumstances, illness, neglect or abuse – to fulfil their potential.

Measuring Progress against the Well-being Objective: Outcome Indicators

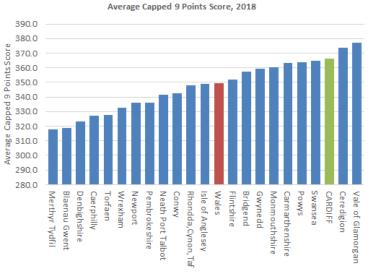
Improving City Performance: Achievement in Primary Schools

Percentage of Key Stage 2 Pupils Achieving the Expected Level (L4+) in the Core Subject Indicator, 2010-18



Source: Welsh Government

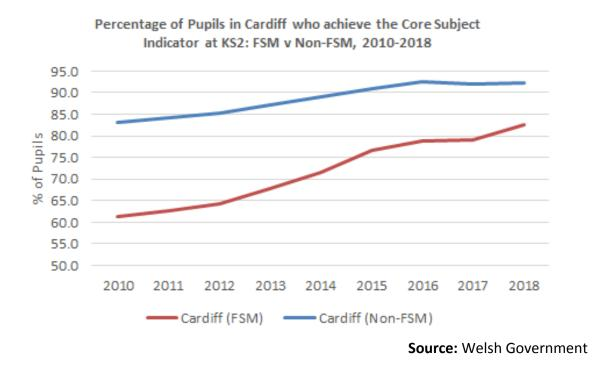
Improving City Performance: Achievement in Secondary Schools – Average Capped 9 Points Score¹



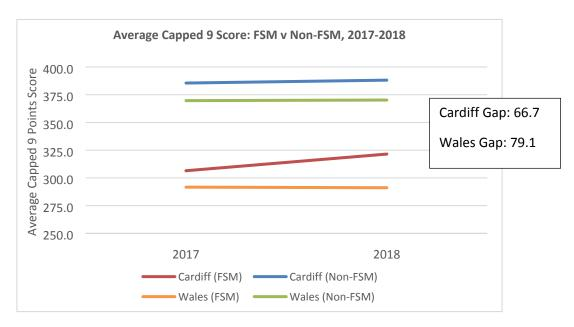
Source: Welsh Government

¹ ¹The Capped 9 points score measures a learner's results for 9 of the qualifications available in Wales. The 9 qualifications measured will include the learners' results for 5 specified subject areas; English/Welsh, Maths/Numeracy, two sciences and the Welsh baccalaureate. The remaining 4 results will be based on the best grades from the other qualifications. It is considered a more inclusive measure of performance.

Closing the Inequality Gap: The attainment gap at the end of Primary School for those eligible for Free Schools Meals (FSM) and those not

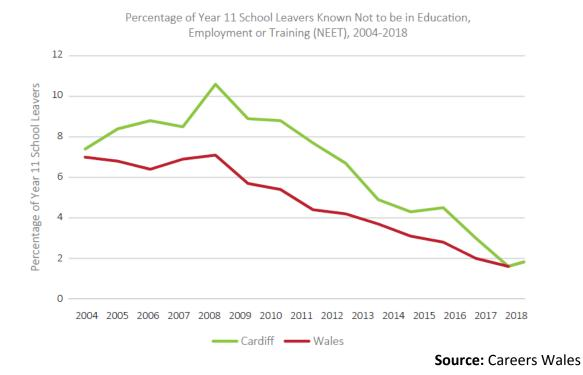


Closing the Inequality Gap: The attainment gap at the end of Key Stage 4 for those eligible for Free Schools Meals (FSM) and those not

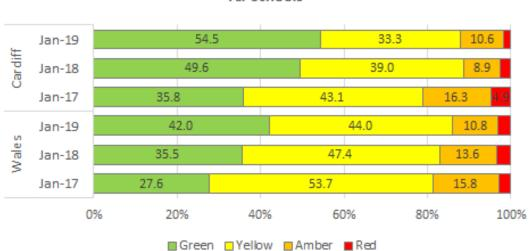


Source: Welsh Government

Closing the Inequality Gap: 16 year olds not in education, employment or training. (2018 data for Cardiff is provisional; data for Wales is not yet available.)



National School Categorisation: ESTYN assessments



School Categorisation, Jan 17 - Jan 19 All Schools

Progress Made

- New schools have been opened across the city Gabalfa Primary School, Howardian Primary School, Ysgol Gymraeg Glan Ceubal and Ysgol Gymraeg Glan Morfa all opened in September 2018. Eastern Community Campus, the new partnership between Eastern High School and Cardiff & Vale College, was officially opened in April 2018.
- **GCSE results improved again last year and are above the national average**. This is consistent with the strengthening pattern of provision as reflected in Estyn inspections and categorisation during the previous school year.
- The attainment gap between pupils in receipt of those in receipt of free school meals and those not continues to close with the gaps at the end of Key Stages 2 and 4 now both less than the Welsh average.
- The 'Cardiff Commitment' is helping to ensure that every child has access to training, employment, or further education when leaving school. Over 200 businesses have engaged to date and 120 have made specific pledges to support schools and young people.
- A new preventative support service for children and families is being developed and implemented at pace.
- **The Child Friendly Cardiff Strategy has been launched,** charting the path towards achieving UNICEF accredited Child Friendly City by 2022.

Priorities for 2019/20

Every School in Cardiff is a Great School

Education remains the top priority for young people in Cardiff, the most vital investment into the city's economy and the surest route out of poverty for our city's children and young people.

The performance of schools in Cardiff has improved consistently over the past five years. Results for 2017/18 show that Cardiff schools are performing well across a wide range of performance indicators at all Key Stages. In addition to improving overall attainment at Key Stage 2 and Key Stage 4, the gap in attainment between those eligible for free school meals has also narrowed, most significantly at the end of primary school.

These improvements are testament to the good work taking place in schools across Cardiff, and will have changed the lives of many young people for the better. We want to see similar gains over the years ahead, and looking to the long term, we will work with schools to embed the new curriculum and to develop, in partnership, a new vision for education in the city 'Cardiff 2030'.

To support this, we will continue to deliver our £450m investment programme into building new schools while continuing to upgrade the quality of school buildings across the city, enhancing capacity and improving the city's teaching and learning environment, particularly in our most deprived communities.

Despite the undoubted progress, there is still much to do to fulfil the ambition for all children and young people to attend a great school and be provided with every opportunity to succeed. Foremost among these is the need to improve educational attainment for key groups of vulnerable young people, including those educated other than at school and those children currently in care, and to continue to close the socio-economic gap in educational attainment. This plan contains focussed programmes of work to ensure that this happens and that **all** children and young people in Cardiff can realise their potential.

Becoming a Child Friendly City

Through delivering the Child Friendly Cardiff Strategy we will put the voices, priorities and rights of children and young people at the heart of our policies and strategies, and find new ways to involve young people in the big decisions about their lives, their public services and the city's future.

Supporting Vulnerable Children and Families

Outcomes for vulnerable children, and particularly for those who enter the care system, are too low with the impact felt through the life of the child and across the city's public services. Across the UK, a steep rise in the number of children needing protection is placing huge pressure on local Councils. Cardiff is no exception, with the number of children looked after having risen by 62% over the last seven years.

This plan commits to the delivery of transformational change across the child's journey through a comprehensive programme of interventions to better support vulnerable children and families. This will include the delivery of a new integrated early help and prevention service for children and families designed to reduce the impact of adverse childhood experiences. This plan also contains commitments to increase the range of available placements so that those children who are put into care, where appropriate, are able to retain their support network including family, friends and school.

What we will do to make Cardiff a great place to grow up

Steps	Lead	Lead
	Member	Directorate
Promote and fulfil children's rights by building a Child Friendly City in partnership with UNICEF UK between 2018 and 2021.	Cllr Sarah Merry	Education & Lifelong Learning
 Deliver the new schemes within the £284m 'Band B' programme of school investment between April 2019 and 2024 to: Increase the number of school places available; Improve the condition of school buildings; Improve the teaching and learning environment. 	Cllr Sarah Merry	Education & Lifelong Learning
Deliver a strengthened programme of academic and vocational provision for learners educated outside of mainstream settings to improve learner outcomes during the academic year 2018/19 and beyond.	Cllr Sarah Merry	Education & Lifelong Learning
Reshape and enhance specialist provision and services for pupils with additional learning needs to ensure sufficient, high-quality provision is available to meet the current and projected need from 2018 to 2022.	Cllr Sarah Merry	Education & Lifelong Learning
Support Cardiff schools to move towards a new curriculum, and to respond to new qualification and assessment frameworks, with effect from Autumn 2019 until 2022.	Cllr Sarah Merry	Education & Lifelong Learning
Address the maintenance backlog in schools, as part of a wider programme of Asset and Estate management, targeting increased investment in schools that require priority action by March 2020.	Cllr Sarah Merry & Cllr Russell Goodway	Education & Lifelong Learning, and Economic Development
 Support young people into education, employment or training by delivering the Cardiff Commitment, with a focus during the academic years 2018/19 and 2019/20 upon: Creating school/business partnerships that target skills development in the key economic growth sectors of the Cardiff Capital Region; Introducing targeted programmes of support and mentoring for young people; Rolling out the 'Open Your Eyes' careers week to seven secondary school clusters. 	Cllr Sarah Merry	Education & Lifelong Learning, and Economic Development
Improve mental health and emotional well-being for young people by working in partnership to deliver an integrated approach to Children and Young People Emotional and Mental Health Support	Cllr Sarah Merry Cllr Graham Hinchey	Education & Lifelong Learning People & Communities, and Social Services

Launch the 'Cardiff 2030 Strategy for Education' by December 2019.	Cllr Sarah Merry	Education & Lifelong Learning
 Develop a new delivery model for an integrated early help and prevention service for families, children and young people by March 2020, with the aim of reducing the impact of adverse childhood experiences on their well-being: Launching the new delivery model by June 2019 that will bring together a variety of multi-agency provision across three distinct services – Family Gateway, Family Help and Family Support; Reviewing the current arrangements within the Multi- Agency Safeguarding Hub (MASH) to take account of the new early help service. 	Cllr Graham Hinchey	People & Communities, and Social Services
 Enable more children to be placed nearer to home by March 2020 by: Developing a comprehensive placement commissioning strategy to map need against resources and influence the local market to provide a range of provision to meet the needs of Children Looked After; Increasing the number of Local Authority foster carers (including kinship carers); Increasing the range of local residential provision by commissioning 20 new placements; Working with the regional adoption service to increase the number of adoptive placements. 	Cllr Graham Hinchey Cllr Sarah Merry	Social Services Education & Lifelong Learning
Develop a place-based approach to enhancing well-being and protection for vulnerable children and families, trialling new ways of working in an area of the city by March 2020.	Cllr Graham Hinchey	Social Services
 Ensure the best outcomes for children and young people for whom the Council has a responsibility by: Increasing the accommodation and support for care leavers by March 2020; Improving the care planning arrangements for Children Looked After by reducing the time taken to progress cases through the court process; Improving transition and progression into education, employment or training for care leavers by March 2020; Improving educational outcomes for Children Looked After. 	Cllr Graham Hinchey	Social Services
Support young carers and care leavers with a range of interventions, including into-work support, trialling assistance with transport needs and wider well-being provision.	Cllr Graham Hinchey	Social Services

Key Performance Measures

Measures which tell us if the Council is delivering effectively

Becoming a Child Friendly City

Measure	Target
The number of schools that have received an award (Bronze, Silver or	39 schools
Gold) within the Rights Respecting Schools Programme by the end of the	(30%)
18/19 Academic Year.	

Every School in Cardiff is a Great School

Measure	Target
The percentage of schools inspected by Estyn, during the seven-year	80%
inspection cycle ending as at the last academic year, where standards or	
current performance were judged to be Good or Excellent.	
The percentage of pupils achieving the Core Subject Indicator at the end of Key Stage 2.	90.5%
The attainment gap in the Core Subject Indicator at the end of Key Stage 2	9 percentage
for those eligible for Free School Meals and those not.	points
The average Capped Nine Points Score achieved by Key Stage 4 pupils.	379.4 points
The attainment gap in the Capped Nine Points Score at the end of Key	55 percentage
Stage 4 for those eligible for Free School Meals and those not.	points
The percentage of Year 11 leavers making a successful transition from compulsory schooling to education, employment or training:	
All pupils	98.5%
Pupils educated other than at school	90%
The proportion of pupils achieving 3 'A' levels at grade A* to C.	70%
The percentage attendance:	
Primary	95%
Secondary	94.2%
The percentage of children securing one of their first three choices of school placement:	
Primary	96%
Secondary	82%

Asset and Estate Management

Measure	Target
The proportion of Priority 1a Schools Asset Improvement works	80%
completed in the financial year, in accordance with the responsibilities	
of schools and corporate landlord.	

Supporting Vulnerable Children and Families – Improving Outcomes for All Our Children

Measure	Target
The percentage attendance of looked after pupils whilst in care in	95%
secondary schools.	
The percentage of all care leavers in education, training or	62%
employment 12 months after leaving care.	
The percentage of Year 11 leavers making a successful transition	90%
from compulsory schooling to education, employment or training	
for Children Looked After by Cardiff Council	
The percentage of Children Looked After by Cardiff Council that	87%
achieve the minimum expected level of attainment at the end of	
Key Stage 2 (KS2 CSI Wales or equivalent).	
Of the total number of Children Looked After:	
 Number of Children Looked After placed with parents. 	No target, but under
	constant review
Number of Children Looked After in kinship placements.	Increase where
	appropriate
 Number of Children Looked After fostered by Local Authority foster carers. 	Increase actual to 110
Number of Children Looked After fostered by external foster	Reduce as a
carers.	percentage of overall
	population
 Number of Children Looked After placed in residential 	Reduce and increase
placements.	provision in Cardiff
 Number of Children Looked After supported to live independently. 	No target
• Number of Children Looked After placed for adoption.	No target
• Number of Children Looked After in other placements.	No target
The percentage of Children Looked After in regulated placements	60%
who are placed in Cardiff.	
Early Help:	
Number of people supported through the Family Gateway.	No target
Number of people supported by the Family Help Team.	No target
Number of people supported by the Family Support Team.	No target

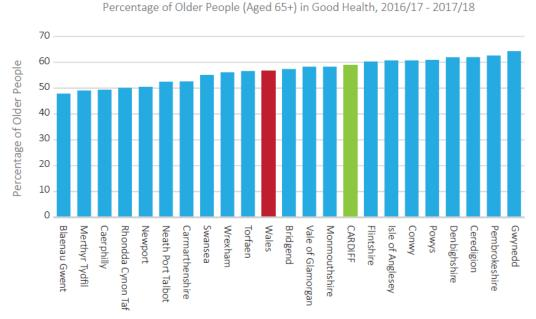
Well-being Objective 1.2: Cardiff is a great place to grow older

Our ambition is for the Cardiff to be a great place to grow older, where older people are empowered, healthy and happy, making valuable contributions to community life and the city economy, supported by excellent public and community services.

As the city grows, and life expectancy continues to increase, the number of older people living in Cardiff aged between 65 and 84 is expected to rise significantly; 40% in the next 20 years. The number of people aged 85 and older is also expected to nearly double by 2038. Though the majority of older people are in good health, increased life expectancy has meant a greater number of people suffering from ill health in later life and relying ever more on public services. To meet this challenge, the Council is working with partners to manage demand by joining up social care, health and housing, with the goal of keeping people happy and healthy, living in their own homes and local communities, for as long as possible.

Measuring Progress against the Well-being Objective: Outcome Indicators

Improving City Performance: Health in older people



Source: Public Health Wales

Percentage of People that Agree Good Social Care Services are Available in the Area, 2016-17 70 60 50 Percentage 40 30 20 10 0.0 Wales Conwy Powys Bridgend Rhondda Cynon Tat Isle of Anglesey Merthyr Tydfil Wrexham Ceredigion Blaenau Gwent Flintshire Caerphilly Vale of Glamorgan CARDIFF Carmarthenshire **Neath Port Talbot** Denbighshire Pembrokeshire Gwynedd Monmouthshire Swansea Newport Torfaen

Improving City Performance: Quality of Local Social Care Services

Source: National Survey for Wales, Welsh Government

Tudalen 46

Progress Made

- The number of people receiving domiciliary care is at its lowest since December **2015** demonstrating the positive impact of joined-up, preventative work.
- **100% of clients felt able to live independently in their homes** following support from Independent Living Services and the average number of calendar days taken to deliver a Disabled Facilities Grant is better than targeted.
- An integrated model of dementia care, delivered with partners including the Cardiff & Vale University Health Board, is being implemented at the refurbished Grand Avenue Day Centre, which opened in October 2018.
- A first falls clinic to support people to remain independent at home also opened in October 2018, delivered through the Health and the First Point of Contact teams.

Priorities for 2019/20

Joining up Social Care, Health and Housing Services

To meet the demand pressures of an aging society, we are re-focussing investment on helping prevent hospital admissions, accelerating safe hospital discharge and promoting independent living. We know that this is what older people and their families prefer, that it saves money across the city's public services, and most importantly, that it delivers better health outcomes.

This plan commits to accelerating our proven approach to integrated working across public services and aligning our resources and services at a community level, allied to the delivery of the new Older Persons Housing Strategy and the programme of work to refurbish Day Centres across the city.

Creating Age-Friendly Communities

Enabling older people to continue to contribute to their communities, developing intergenerational approaches and improving access to community activities can dramatically improve physical and mental health, reducing the risk of falls and of hospital admissions. Allied to the reforms to join up services, this plan commits to an acceleration of communitybased preventative action to support older people to live active and independent lives.

Dementia Friendly City

By 2035 it is predicted that over 6,000 people in Cardiff will be living with dementia, up from 3,400 people today. As a Dementia Friendly City the Council is committed to being a city where people with dementia are understood, respected and supported. In practice this will mean creating communities where people with dementia feel active, engaged and valued and public services which understand and respond to the needs of people living with dementia.

What we will do to make Cardiff a great place to grow older

Steps	Lead	Lead
	Member	Directorate
 Empower people to remain independent at home and reduce reliance on intensive interventions by preventing hospital admissions, accelerating safe hospital discharge and supporting assisted living. Key activities will include: Commencing a phased implementation of the new model of Community Resource Teams, including the Get Me Home Plus Service, to improve and expand the provision to enable people to remain independent at home; Developing a new way of delivering domiciliary care by March 2021 that fully reflects local and community provision and the priorities of the Older Persons Housing Strategy; Implementing the 'Discharge to Assess' model by March 2021, building on the success of the First Point of Contact, enabling more people to be discharged safely through the development of night care services. 	Cllr Susan Elsmore	Social Services
 Deliver the Older Persons Housing Strategy to support independent living, fully understanding their housing needs and aligning work between Council and Health Services including: Working to build and refurbish 'care-ready' schemes for older people; Developing an Older Persons and Accessible Homes Unit to provide person-centred information, advice and assistance; Developing innovative models of care, support and nursing services. 	Cllr Lynda Thorne & Cllr Susan Elsmore	People & Communities
 As a Dementia Friendly City, support those affected to contribute to, and participate in, mainstream society by: Undertaking Dementia Friends training across the Authority with the aim of 100% compliance amongst Council staff by April 2021; Developing e-module training in collaboration with the Alzheimer's Society that will be delivered through the Cardiff Academy by March 2020; Encouraging businesses to pledge their commitment to becoming Dementia Friendly by delivering the Council's awareness and engagement programme; Developing a dementia-focused website by March 	Cllr Susan Elsmore	Social Services

 2020 to support those with dementia, carers, families as well as businesses who want to better support those with dementia; Delivering locality-focused dementia awareness events. 		
Address social isolation and enhance quality of life of	Cllr Susan	People &
older people by developing inter-generational working	Elsmore, Cllr	Communities,
with schools, Hubs, community groups, and private	Lynda Thorne	and Education
sector partners and delivering support at community	& Cllr Sarah	& Lifelong
facilities.	Merry	Learning

Key Performance Measures

Measures which tell us if the Council is delivering effectively

Managing Demand: Joining up Social Care, Health and Housing

Measure	Target
Adults who are satisfied with the care and support they receive.	80%
Adults reporting that they felt involved in any decisions made about their care	80%
and support.	
The percentage of clients who felt able to live independently in their homes	95%
following support from Independent Living Services.	
The percentage of adults who completed a period of reablement and have a	N/A
reduced package of care and support six months later.	
The number of people who accessed the Community Resource Team.	1,400
The total hours of support provided by the Community Resources Team.	30,000
The percentage of new cases dealt with directly at First Point of Contact with no	70% -
onward referral to Adult Services.	80%
The average number of calendar days taken to deliver a Disabled Facilities Grant	180
(from initial contact to certified date).	
The percentage of Telecare calls resulting in an ambulance being called out.	6% -
	10%
The percentage of people who feel reconnected into their community through	80%
interventions by the Day Opportunities team.	
The rate of delayed transfers of care for social care reasons per 1,000 population	2.33
aged 75 or over.	

Supporting People: Age Friendly and Dementia Friendly City

Measure	Target
The percentage of Council staff completing Dementia Friends training.	40%
The number of businesses pledging their commitment to work towards becoming Dementia Friendly.	40
The number of Dementia Friendly City events held.	100

Well-being Objective 1.3: Supporting people out of poverty

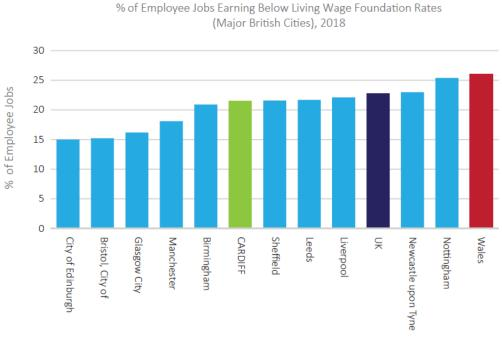
Making sure that all our citizens are able to contribute to, and benefit from, the city's success is the golden thread running through Capital Ambition. For despite Cardiff's economic growth during the last 30 years, the patterns of poverty and inequality that emerged a generation ago remain. Indeed, if the 'Southern Arc' of Cardiff, from Ely in the West to Trowbridge in the East – an area with a population of over 150,000 people – was considered as a Local Authority area, it would be by far the most deprived in Wales.

A strong economy is vital to tackling poverty, but a focus on job creation alone is not enough. It must go hand-in-hand with concerted efforts to remove the barriers that many people face in getting, and keeping, a good job, and to improve the quality of employment on offer in the city economy.

Along with the rise in the number of people living in poverty, the rise in those facing destitution and homelessness is one of the most pressing issues facing Cardiff, with the number of those recorded sleeping rough having risen sharply over recent years. Sleeping rough is dangerous and, over the long term, causes severe damage to health: the average life expectancy of a rough sleeper is just 47 years of age, which is over 30 years younger than the general population.

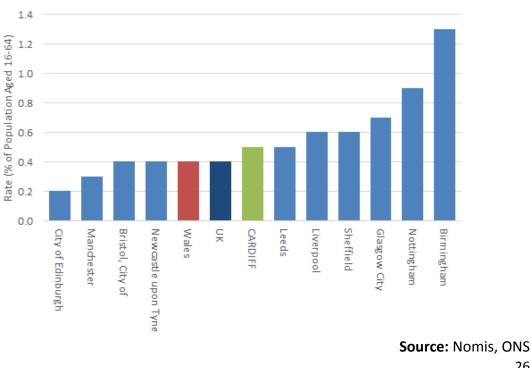
Measuring Progress against the Well-being **Objective: Outcome Indicators**

Closing the Inequality Gap: Employees Earning Below Living Wage Foundation Rates



Source: Office of National Statistics

Closing the Inequality Gap: Levels of long-term unemployment



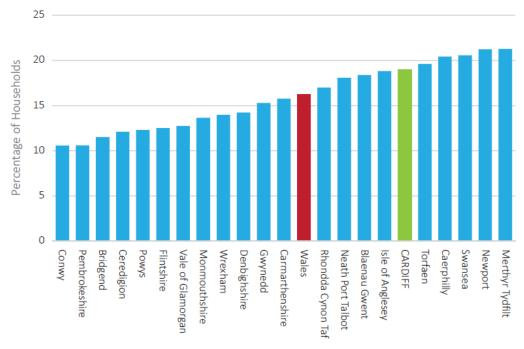
Long-term JSA Claimant Rate (Percentage of Population Aged 16-64 that have been Claiming for over 12 Months), Dec 2018

Tudalen 52

26

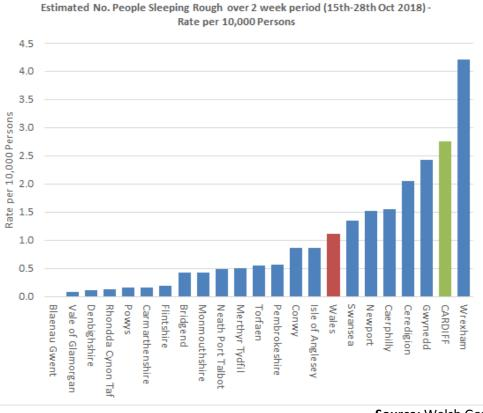


Percentage of Households in Material Deprivation, 2017-18



Source: National Survey for Wales, Welsh Government

Closing the Inequality Gap: Levels of Rough Sleeping



Progress Made

- The Council has successfully advocated the Real Living Wage by increasing the number of accredited employers in Cardiff to 84, an increase of 22 in 2018. Almost half of all accredited Living Wage Employers in Wales are based in Cardiff.
- A new Employment Service has been launched, bringing together over 40 different services together in a single integrated support service.
- The Council has supported those affected by Welfare Reform, with over 3,800 people assisted with their claims since Universal Credit was rolled out in Cardiff in February 2018. In the first nine months of 2018/19, the Council's Money Advice Team also identified £10.8million in additional weekly benefit for their clients.
- A new Socially Responsible Procurement Policy was launched in May 2018 designed to help ensure that the Council maximises the benefits for communities through its annual £410 million procurement spend.
- Last year 204 individuals were supported off the streets and into accommodation with the Outreach Team working seven days a week. An advocacy service has also been developed to help people with intermittent periods of homelessness.

Priorities for 2019/20

A Living Wage City and Supporting the Foundational Economy

An economy which creates both more and, crucially, better jobs, paying at or above the Living Wage, is vital to tackling poverty. Cardiff Council proudly pays staff the Real Living Wage, providing an honest day's pay for an honest day's work. More broadly, public services in Cardiff employ nearly 46,000 people and contribute over £1bn of spend to the local economy. This plan commits to seek to leverage this spend as effectively as possible for the good of local people and local businesses.

Helping People Into Work

Through our Into Work service, we have brought over 40 employment services together in one place to help support people to get and keep a good job, whilst also supporting every person and family affected by Welfare Reform and the roll-out of Universal Credit. Over the year ahead we will further enhance the Into Work Service, ensuring that support is available to people to access training and develop the skills they need to succeed in the city's growing economy.

Tackling Homelessness and Rough Sleeping

There is no more striking instance of poverty and inequality than the sight of people sleeping rough on the streets of the nation's capital. What is more, the solution is not as straightforward as offering a roof and a warm bed. With nearly half of those sleeping rough reporting experience of institutional care, substance misuse and other complex needs, delivering lasting solutions will require sustained and intensive support. An integrated response across social care, health, police and housing will therefore continue to be progressed, working with the city's regional partners to help some of the city's most vulnerable citizens to access the support services available and to get the help they need.

What we will do to support people out of poverty

Steps	Lead Member	Lead
		Directorate
Act as an advocate for the Real Living Wage initiative and promote its adoption by the city's employers.	Cllr Huw Thomas	Resources
 Better support people into work by further integrating employment support services. This will include: Ensuring that the Gateway into employment is accessible across the city; Ensuring that Into Work Advice Services and Adult Community Learning fully align with the new Gateway by September 2019; Providing effective employer engagement and assistance into self-employment; Promoting and extending volunteering opportunities by October 2019. 	Cllr Lynda Thorne	People & Communities
 Ensure support is available to mitigate potentially negative consequences associated with the roll-out of Universal Credit by: Providing digital access and assistance across the city; Working with private landlords to identify how the Council can help them with the change by March 2020; Working with Jobcentre Plus, Registered Social Landlords and other partners to ensure that vulnerable individuals get the budgeting support they need; Further developing the telephone advice line for customers. 	Cllr Lynda Thorne	People & Communities
Create more paid apprenticeships and trainee opportunities within the Council by March 2020.	Cllr Huw Thomas & Cllr Chris Weaver	Resources
Support the Foundational Economy by implementing the Socially Responsible Procurement Policy, helping ensure that local people and local communities benefit from the money the Council spends on goods and services.	Cllr Chris Weaver	Resources
 Deliver the Rough Sleeper Strategy, and the Homelessness Strategy, to address rough sleeping in the city by: Extending the 'No First Night Out' policy; Extending the capacity of the Housing First scheme to make better use of the private rented sector; Building on the multi-agency team around rough sleepers to include substance misuse, probation and 	Cllr Lynda Thorne	People & Communities

 mental health services; Implementing the diversionary pathway for anti-social behaviour and begging in partnership with South Wales Police. 		
--	--	--

Key Performance Measures

Measures which tell us if the Council is delivering effectively

Socially Responsible Employers

Measure	Target
The number of opportunities created for paid apprenticeships and trainees	125
within the Council.	

Tackling Poverty

Measure	Target
The number of interventions which supported people receiving into work advice through the Gateway.	43,000
The number of clients who have been supported into employment having received tailored support through the Gateway.	623
The number of employers which have been assisted by the Council's employment support service.	200
The number of customers supported and assisted with their claims for Universal Credit.	1,500
Additional weekly benefit identified for clients of the City Centre Advice Team.	£13,000,000

Tackling Homelessness and Rough Sleeping

Measure	Target
The number of multi-agency interventions which supported rough sleepers into accommodation.	168
The percentage of households threatened with homelessness successfully prevented from becoming homeless.	70%
The percentage of people who experienced successful outcomes through the Homelessness Reconnection Service.	70%
The percentage of clients utilising Housing First for whom the cycle of homelessness was broken.	60%
The number of people positively moved on from second-stage accommodation.	150

Well-being Objective 1.4: Safe, confident and empowered communities

Strong communities are at the heart of any successful city. They play a vital role in connecting people with the social networks and the day-to-day services we all depend on. The Council will therefore prioritise activities to make sure that communities in Cardiff are safe, that people in Cardiff feel safe and that they have easy access to the services that they need.

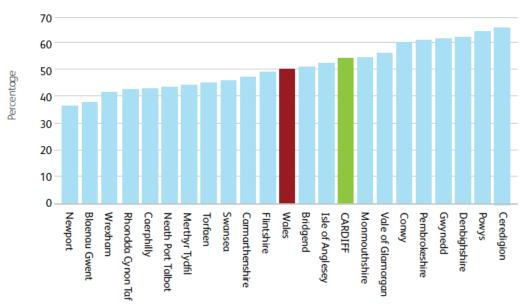
While Cardiff is safe for the overwhelming majority, a small number of people – particularly children and women – are subject to abuse, violence and exploitation. One of the Council's most important duties is to safeguard people in Cardiff.

We will also continue to deliver services, at the local level, in a well-planned, connected and integrated way. This means that as well working to regenerate local communities, we will seek to deliver citizen-centred services with our partners across the city whilst making the best use of our parks and green spaces as well as our sports, leisure and culture offer.

Measuring Progress against the Well-being Objective: Outcome Indicators

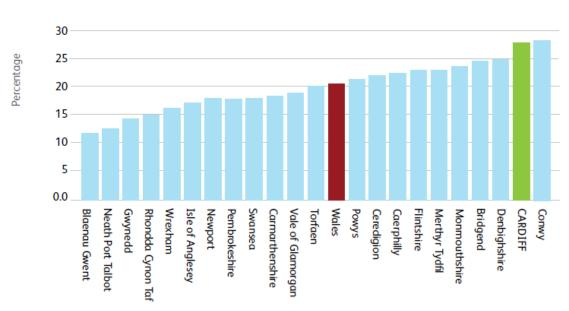
Improving City Performance: Community Cohesion

Percentage of People Agreeing that they Belong to the Area; That People from Different Backgrounds Get on Well Together; and that People Treat Each Other with Respect, 2016-17



Source: National Survey for Wales, Welsh Government

Improving City Performance: Adults who Feel They Can Influence Local Decisions

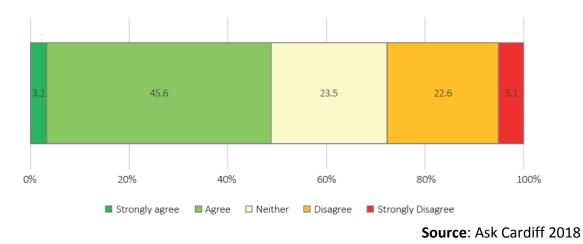


Percentage of Adults (Aged 16+) that Agree they Can Influence Decisions Affecting their Local Area, 2016-17

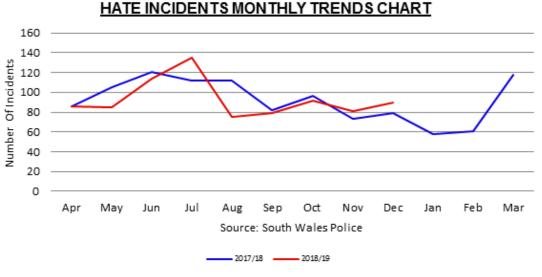
Source: National Survey for Wales, Welsh Government

Improving City Performance: Community Safety

To what extent do you agree or disagree that people in Cardiff are safe and feel safe?



Closing the Gap: Increase the confidence of victims to report hate crime – to get a sense of the scale of hate-related discrimination in Cardiff



Source: South Wales Police

Progress Made

- The St Mellons Hub was successfully extended in August 2018 as part of our Community Hubs programme.
- A new Violence Against Women, Domestic Abuse and Sexual Violence service has been established, bringing together a number of services and funding streams into a single integrated front door.
- A brand new **Community Alcohol Partnership** (CAP), bringing together the Council, Health Board, police and other partners, has been established to tackle the consequences of 18 to 25-year-olds drinking high levels of alcohol.
- **Cardiff was awarded Purple Flag status** for the quality, safety and diversity of the city's Night Time Economy.
- **Twelve of the city's parks and green spaces were awarded the Green Flag award,** the Keep Wales Tidy coveted international mark of quality, in July 2018 including Heath Park which received the recognition for the first time.

Priorities for 2019/20

Investing in Local Communities

Building on the success of our existing Hubs, we will work with the University Health Board and other public service partners to deliver a programme of expanded 'Community Wellbeing Hubs' bringing all community services under one roof, with new investments in the Cardiff Royal Infirmary, Butetown and Ely as well as continuing the major regeneration of Maelfa shopping and community centre.

Work will also promote relationships within communities with a strong focus on civic engagement. Just over a quarter of people in Cardiff are participating in some form of volunteering which helps to make communities more resilient, and helps people gain confidence, learn new skills and give back to those around them, benefitting community cohesion.

Safe and Inclusive Communities

Cardiff is a safe city. Cardiff citizens are a third less likely to be the victim of crime than a decade ago. Fear of crime, however, is on the rise and some communities in the city are facing specific challenges associated with drug use and organised crime. Through the newly established Community Safety Leadership Group, the Council will work with partners in the Police, Health and across communities to develop solutions that tackle the immediate issues and support people – particularly young people – who are vulnerable and at risk.

Cardiff has a long tradition of being an open and inclusive city. We will work with partners and local communities to manage the impact of the UK leaving the European Union, particularly in the case of a 'no deal' or disruptive Brexit, with a focus on supporting the city's most vulnerable citizens. The Council will seek to support the estimated 20,000-

25,000 EU nationals who will need to apply for the Citizen Settlement Scheme, with additional support for those who are most vulnerable.

Supporting Sports, Leisure, Culture and Green Spaces

The Council's parks and green spaces make a significant contribution to the social, environmental and economic well-being of the city and are crucial to the health agenda. These attributes are recognised in our vision for our parks service in providing an accessible and diverse network of spaces that are fit for purpose, provide opportunities for sport and physical activity, engage local communities, support biodiversity and resilience to climate change and make the best use of land.

To achieve this vision, the Council will work in partnership with a wide range of stakeholders to maximise the benefits of its natural assets. Healthy communities also require access to a range of leisure facilities and the Council will continue to work with others to support increases in participation in sport and play, particularly in the city's most deprived communities.

What we will do to create safe, confident and empowered communities

Steps	Lead Member	Lead Directorate
Ensure children and adults are protected from risk of	Cllr Susan	Social Services
harm and abuse by:	Elsmore & Cllr	
• Implementing the Child and Adult Exploitation	Graham	
Strategy to encompass new and emerging themes	Hinchey	
of child and adult exploitation;		
• Initiating regional discussions with the Vale of		
Glamorgan Council by March 2020 to develop a		
joint regional Child and Adult Exploitation Strategy;		
Implementing the new All-Wales Adult		
Safeguarding Procedures by March 2020 – in		
consultation with staff and partners – to ensure		
that adults at risk are protected from harm.		Coolel Camilana
Continue the implementation of a strengths-based approach to social work practice to put individuals,	Cllr Susan Elsmore & Cllr	Social Services
families and communities at the centre of their own	Graham	
well-being by:	Hinchey	
 Refreshing the Signs of Safety Implementation Plan 	Thirtency	
to embed strengths-based practice in partnership		
with families to support children to remain at		
home, supported by a safety plan by March 2020;		
• Establishing and embedding strengths-based		
practice in Adult Services by March 2022.		
Implement the Cardiff and Vale Regional Partnership	Cllr Susan	Social Services
Board transformational proposals for a 'Healthier	Elsmore & Cllr	
Wales' by 2021.	Graham	
	Hinchey	
Implement the Council's Corporate Safeguarding	Cllr Chris	Social Services
Policy by March 2020 to ensure an effective approach	Weaver	
to implementation is embedded across the Council.		
Continue to develop and support the workforce by:	Cllr Susan	Social Services
• Implementing the requirements of the Regulation	Elsmore & Cllr	
and Inspection of Social Care (Wales) Act (RISCA)	Graham	
2016 and ensuring that all internal and external	Hinchey	
domiciliary care workers are appropriately		
qualified and registered by March 2020;		
• Delivering a reduction in agency workforce and		
vacancies in the children's social workers by		
implementing a recruitment and retention strategy		
and refreshed workforce plan.		

Deliver a three-year plan that combines service and financial planning for adults and children's social services.	Cllr Graham Hinchey & Cllr Susan Elsmore	Social Services
 Support people with learning disabilities and mental health issues to be more independent by: Implementing a Regional Learning Disabilities Commissioning Strategy by March 2020; In collaboration with the University Health Board, implementing the recommendations of the Community Services Review on the future model of the service by March 2020. 	Cllr Susan Elsmore	Social Services
Complete full service review of the Youth Offending Service by March 2020 to reduce the rate of re- offending in the Youth Justice System.	Cllr Graham Hinchey	Social Services
Deliver the actions identified in the Cardiff & Vale of Glamorgan Violence against Women, Domestic Abuse and Sexual Violence Strategy 2018-2023 including the commissioning of a regional service for male victims.	Cllr Susan Elsmore	People & Communities
 Deliver a co-ordinated response to the UK leaving the European Union, including: Putting in place local advice and support to enable EU Citizens in Cardiff to access the EU Citizen Settlement Scheme by April 2019; Responding to any civil contingencies emerging from a disruptive or 'no deal' Brexit; Ensuring a cross-public service approach to services and communications through the Cardiff Public Services Board. 	Cllr Huw Thomas & Cllr Lynda Thorne	People & Communities, and Resources
Implement the Welsh Government Cohesion Action Plan and review local delivery from 2019/20.	Cllr Lynda Thorne	People & Communities
Implement the Home Office Counter Extremism Strategy and review local delivery from 2019/20.	Cllr Lynda Thorne	People & Communities
Develop an action plan to deliver the outcomes of the Young People and Drugs Joint Scrutiny Committee Report within six months of the Scrutiny report being	Cllr Lynda Thorne	People & Communities

 Invest in the regeneration of local communities by: Delivering a new three-year programme of Neighbourhood Renewal Schemes; Completing Phase 2 of the Maelfa redevelopment scheme by summer 2020; Implementing priority schemes identified in the Estate Regeneration Programme; Progressing opportunities for funding through the Targeted Regeneration Investment Programme. 	Cllr Lynda Thorne	People & Communities
Drive up standards in the private rented housing sector by taking enforcement action against rogue agents and landlords letting and managing properties.	Cllr Lynda Thorne	Resources
 Continue to deliver the Community Well-being Hubs programme, in collaboration with partners, including: Progressing plans for Youth Hubs in the City Centre, Butetown and Ely; Working with the Health Board on the Cardiff Royal Infirmary and other Well-being Hubs; Exploring opportunities for investment in Community Well-being Hubs; Ensuring people are connected with local service providers and activities in their neighbourhood through Community Inclusion Officers. 	Cllr Lynda Thorne & Cllr Susan Elsmore	People & Communities
 Promote and support the growth of the Welsh Language to help meet the Welsh Government's 'Cymraeg 2050: A million Welsh speakers' strategy by: Delivering Cardiff Council's commitments in the city-wide Bilingual Cardiff Strategy 2017-2022; Expanding the provision of Welsh-medium education and promoting Welsh in English- medium education. 	Cllr Huw Thomas & Cllr Sarah Merry	Resources, and Education & Lifelong Learning
Work with partners to develop strategic plans for the development of sport and physical activity by March 2020 that secure increases in participation, attract investment and ensure sustainability of provision.	Cllr Peter Bradbury	Economic Development
Work with our network of 'Friends of' and volunteer groups to engender a sense of ownership within local communities in the management and development of our parks and green spaces, and to secure improvements in local environmental quality.	Cllr Peter Bradbury	Economic Development
Work in partnership with Welsh Water to re-open the Lisvane and Llanishen Reservoir sites for recreational purposes and re-introduce sailing to the Llanishen reservoir.	Cllr Peter Bradbury	Economic Development

Key Performance Measures

Measures which tell us if the Council is delivering effectively

Safeguarding and Supporting Vulnerable People

Measure	Target
The percentage of Council Staff completing Safeguarding Awareness Training.	100%
The percentage of Council staff completing the Level 1 online module of the National Training Framework on violence against women, domestic abuse and sexual violence as a percentage of all staff.	100%
The percentage of adult protection enquiries completed within seven days.	99%
The number of domiciliary care workers registered with Social Care Wales.	250
The percentage of Children's Services social work vacancies.	18%
The percentage of children re-offending within six months of their previous offence.	Baseline to be established

Regenerating Local Communities and Citizen-Centred Services

Measure	Target
The percentage of customers satisfied with completed regeneration projects.	75%
The number of visitors to libraries and Hubs across the city.	3,300,000
The percentage of customers who agreed with the statement 'Overall the Hub met my requirements/ I got what I needed'.	95%
The number of visits (page views) to the volunteer portal.	55,000

Supporting Sports, Leisure, Culture and Green Spaces

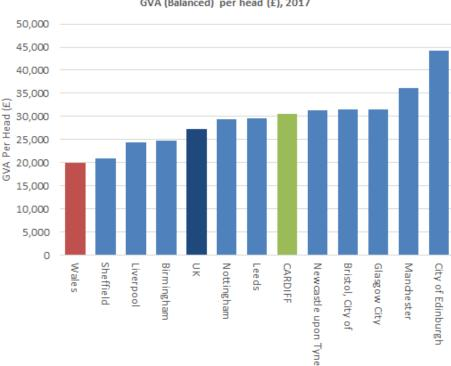
Measure	Target
The number of Green Flag parks and open spaces.	13
The number of volunteer hours committed to parks and green spaces.	18,000
The number of visits to local authority sport and leisure centres during the year per 1,000 population where the visitor will be participating in physical activity.	2% increase
The number of staff with Welsh language skills.	20% increase by 2021/22
The number of staff attending Welsh courses.	10% increase by 2021/22

Well-being Objective 2.1: A capital city that works for Wales

Cardiff has been transformed from a city weighed down by de-industrialisation in the 1970s to one of the most competitive in the UK. It is a young and talented city with a growing business base, a start-up culture and a thriving visitor economy. If we are to continue to deliver for the people of Cardiff and Wales however, we cannot stand still. We will therefore have a relentless focus on delivering more, and better, jobs for the people of Cardiff. The momentum seen in both the Central Square development and in Cardiff University's Innovation System demonstrates that we are well-placed to respond to the challenge.

Measuring Progress against the Well-being **Objective: Outcome Indicators**

Improving City Performance: Gross Value Added per person

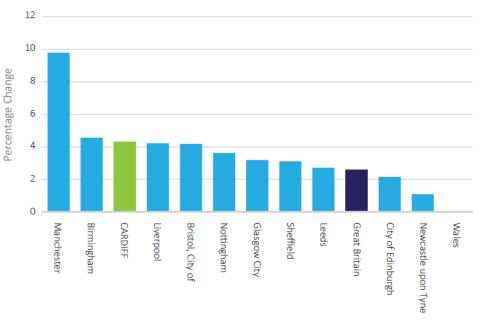


GVA (Balanced) per head (£), 2017

Source: Nomis, ONS

Improving City Performance: Employment Growth

Percentage Change in Workplace Employment, 2015-2017

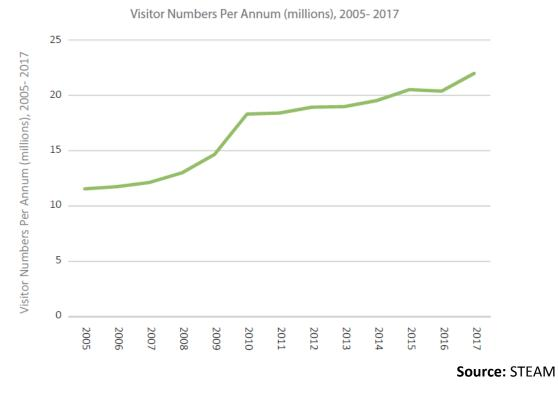


Source: Business Register and Employment Survey, ONS

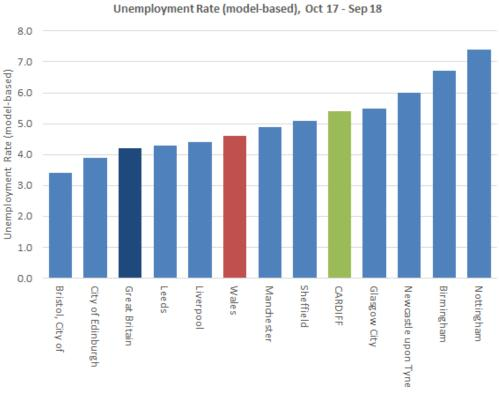
Tudalen 68

Improving City Performance: Visitor Numbers

Visitors to Cardiff



Improving City Performance: Levels of Unemployment



Source: Annual Population Survey, ONS

Progress Made

- The ongoing regeneration of the City Centre has continued following the completion of No 2 Central Square, locating the new Cardiff University's School of Journalism next to the new BBC Headquarters.
- The funding and delivery arrangements for a **new transport interchange** have been agreed. This is at the same time as KeolisAmey being awarded the contract for delivering improvements to the South Wales Metro contract, signalling over a billion pound investment in transport infrastructure.
- Cardiff successfully **won the bid to host the Creative Cities Convention** in 2019 beating Bristol and Glasgow to land one of the UK's leading media conferences.
- Cardiff has been successful in securing a £10 million Arts and Humanities Research Council's (AHRC) Creative Industries Cluster bid led by Cardiff University.
- A series of major events have been successfully delivered, including the Volvo Ocean Race, which stopped in Cardiff for the first time in its history and in the UK for the first time in twelve years; the homecoming celebration for Geraint Thomas following his Tour de France victory; the 2018 Adrian Flux British FIM Speedway Grand Prix; the Pride Cymru Big Weekend; the Cardiff Bay Beach; the Cardiff Harbour Festival; the 2018 Extreme Sailing Series; and the National Eisteddfod.

Priorities for 2019/20

Whilst Cardiff's economy continues to perform well, growing faster than our competitor cities, we know that there is still significant room for improvement. Productivity lags our competitor cities across a range of sectors, and pockets of deprivation persist across the city. We also know that whilst the city has created tens of thousands of jobs in recent years, not everyone has benefited from that growth. Austerity and Brexit also continues to place pressure on UK cities, and in particular on our ability to fund regeneration activities.

Responding to these challenges requires us to identify opportunities to exploit for the people of Cardiff, delivering a range and choice of jobs and opportunities for all. Working with the private sector, we will continue to take forward major projects, an approach that has delivered so much for our city. At the same time, we will work with the Welsh Government and UK Government to invest in our city's infrastructure to support business development.

Our approach includes expanding our commercial office offer in the city centre – based around Wales' most accessible location. We are also committed to expanding our visitor economy infrastructure, focussing in Cardiff Bay to kick-start its next phase of development. To provide a range of choice of opportunities, we will also bring forward an Industrial Strategy for the east of the city, an area that has been overlooked for too long. Underpinning this will be investment in infrastructure, be it improvements to Metro Central, or our city's digital infrastructure.

What we will do to make Cardiff a capital city that works for Wales

Steps	Lead	Lead Directorate
	Member	
Progress delivery of a new Indoor Arena to attract	Cllr Russell	Economic
premier national and international events.	Goodway	Development
Grow the City Centre as a location for businesses	Cllr Russell	Economic
and investment delivering an additional 300,000ft ² of 'Grade A' office space by 2021.	Goodway	Development
Work with the UK Government and Welsh	Cllr Russell	Economic
Government to implement a programme of	Goodway &	Development
investments over the next five years to deliver	Cllr Huw	
investment and capacity improvements at Cardiff	Thomas	
Central Station which sits at the heart of the South		
Wales Metro and the Integrated Transport Hub.		
Bring forward a new mixed-use development at	Cllr Russell	Economic
Dumballs Road through the delivery of 2,000 homes by 2022.	Goodway	Development
Deliver an Industrial Strategy for Cardiff East, which	Cllr Russell	Economic
will support the progression of the Cardiff Parkway	Goodway	Development
development.		
Develop a new vision and masterplan for Cardiff	Cllr Russell	Economic
Bay by 2020, including taking forward delivery of the	Goodway &	Development
next phase of development for the International	Cllr Peter	
Sports Village by 2019.	Bradbury	
Deliver Smart City infrastructure including	Cllr Russell	Economic
broadband and 5G.	Goodway	Development
Launch a new masterplan for the Cardiff Canal	Cllr Russell	Economic
Quarter by April 2020.	Goodway	Development
Work with Cardiff Capital Region partners to ensure	Cllr Russell	Economic
that City Deal investment supports the economic	Goodway &	Development, and
development opportunities of the city-region.	Cllr Huw	Planning, Transport
	Thomas	& Environment

Develop a sustainable events portfolio which builds on Cardiff's event hosting credentials. This will include the development of a 'signature event' and establishing Cardiff as a Music City over the next 5 years.	Cllr Peter Bradbury	Economic Development
Support the development of the creative sector and help unlock investment opportunities by working with partners across the sector to support the growth of creative enterprises through the establishment of a Creative Accelerator programme.	Cllr Peter Bradbury	Economic Development

Key Performance Measures

Measures which tell us if the Council is delivering effectively

Supporting the City's Economy

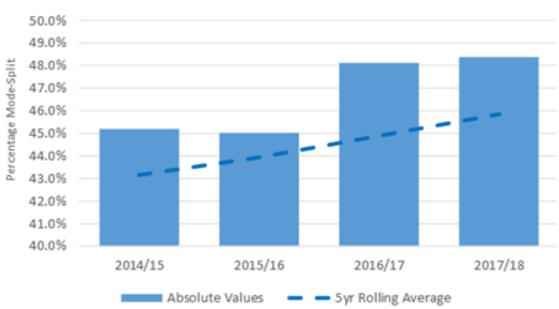
Measure	Target
The number of new jobs created.	500
The number of jobs safeguarded.	500
The amount of 'Grade A' office space committed to in Cardiff.	300,000
(This is a rolling two-year target.)	square feet
The number of staying visitors.	2% increase
Total visitor numbers.	2% increase
Attendance at Commercial Venues.	903,000

Well-Being Objective 3.1: Cardiff Grows in a Resilient Way

Cardiff is one of Britain's fastest growing cities, and is by far the fastest-growing Local Authority area in Wales. Successful cities are those in which people want to live, and so this growth is welcomed and a sure sign of strength for the city. However, this growth will bring challenges too, putting pressure on both the city's physical infrastructures, community cohesion, its natural environment and public services. Managing the impacts of this population growth and of climate change in a resilient and sustainable fashion is a major long-term challenge for Cardiff.

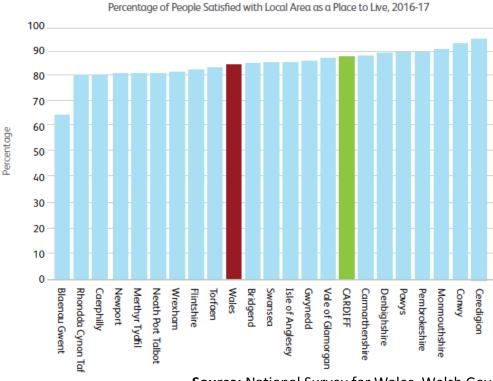
Measuring Progress against the Well-being Objective: Outcome Indicators

Improving City Performance: Mode of Travel by Sustainable Transport



Mode of Travel to Work: Sustainable Transport, 2014/15 - 2017/18

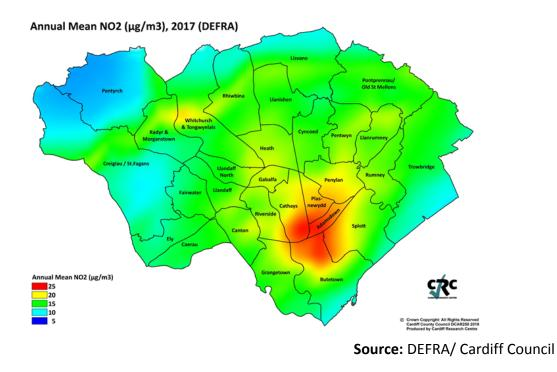
Improving City Performance: Satisfaction with Local Area



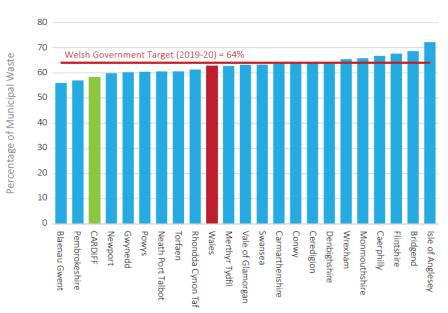
Source: National Survey for Wales, Welsh Government

Tudalen 75

Improving City Performance: Air Quality



Improving City Performance: Recycling Figures



Percentage of Municipal Waste Reused/Recycled/Composted, 2017-18

Source: Welsh Government

Progress Made

- The first new Council homes have been built and tenants moved in at Broughton Crescent in Llanrumney and Willowbrook West in St. Melons.
- The on-street cycle hire scheme has been launched with highest usage figures outside London.
- A £5.7 million grant to help bring 36 electric buses to Cardiff has been approved following a joint funding bid by the Council and Cardiff Bus.
- £1m funding for Cycling Superhighways has been secured from the Active Travel Fund.
- The next phase of funding for **District Heating** has been secured through the Heat Networks Delivery Unit (HNDU) and Council match funding, with detailed plans now being scoped for the next phases of work.
- The OUTURN results for responding to **fly-tipping** are significantly above target, with 99.87% (target 90%) cleared within five working days and 90.17% leading to enforcement action (target 70%).

Priorities for 2019/20

Housing

Cardiff's Local Development Plan sets out that 41,415 new homes will need to be built by 2026. Whole new communities will soon be created that do not currently exist and making sure that these communities are well-planned and well-connected, with easy access to public services, community facilities and green and blue spaces, will continue to be a strategic priority. Capital Ambition also sets an ambitious target for building new Council homes, setting in place a requirement that 2,000 new Council homes are built in the longer term, of which at least 1,000 must be delivered by May 2022.

The Council's partnership with Wates Residential – Cardiff Living – will see around 1,500 new homes built across the city on Council land with at 600 of these being new Council homes. On top of Cardiff Living, we have implemented an additional build programme focused on delivering sustainable, accessible and quality Council homes. Furthermore, we are delivering innovative housing schemes looking at modular construction solutions, recycling shipping containers for temporary accommodation and new forms of construction that can reduce the construction time on site.

Transport and Clean Air

Given the projected increase in population, a shift to more sustainable forms of transport will be needed. With 20% more people expected to commute to work and a 32% net increase in traffic, all this will put a strain on already congested roads and local air quality.

The Council has therefore set a target for a 50:50 modal split by 2026 with 50% of journeys to be made by sustainable transport.

Getting this right will provide a boost to the city economy, to quality of life overall, and can be expected to bring major health benefits through increased levels of cycling and walking, and improved air quality. Proposals for how to meet these ambitious targets were set out in the Transport & Clean Air Green Paper, and an ambitious package of rail, bus, car and cycling projects will be brought forward in the new Transport and Clean Air Vision in 2019.

Waste, Recycling and Clean Streets

Recycling rates in Cardiff have risen drastically. The city has a good track record for recycling and composting, with recycling increasing from 4% in 2001 to 58% in 2016/2017. These improvements will need to be continued if Cardiff is to meet the Welsh Government targets of recycling 64% of waste by 2020, rising to 70% by 2025. Focus is being placed on minimising the waste produced in the first place, encouraging increased household and business recycling, and optimising our re-use and household waste recycling centre performance.

Clean streets are a priority for the city's residents. An area-based approach to frontline services will focus on tackling all forms of littering, allied to a zero-tolerance approach to those who litter or fly-tip, and through expanding community action on this important issue by extending the successful 'Love Where You Live' campaign.

What we will do to make sure that Cardiff grows in a resilient way

Steps	Lead Member	Lead Directorate
Work with Welsh Government and Local Authorities to jointly explore a new programme of regional recycling infrastructure over the next three years, focused on delivering facilities to improve and extend the capability and capacity for the sustainable treatment of "difficult to recycle" materials.	Cllr Michael Michael	Planning, Transport & Environment
 Meet our recycling targets by working with Welsh Government and WRAP (Waste & Resources Action Programme) to: Develop and deliver short-term recycling objectives by June 2019; Develop a long-term sustainable approach to the collection of residual wastes, recyclables and food waste by March 2020. 	Cllr Michael Michael	Planning, Transport & Environment
Develop a citizen-based strategic plan for new and existing recycling centres, and promote improved recycling to 80% in centres by March 2020.	Cllr Michael Michael	Planning, Transport & Environment
Develop and deliver targeted interventions to promote recycling in communities to support achieving the 64% recycling target for 2019/20.	Cllr Michael Michael	Planning, Transport & Environment
Enhance and expand existing partnership(s) to support re-use in Cardiff by March 2020.	Cllr Michael Michael	Planning, Transport & Environment
Establish for roll-out an area-based model for cleansing and enforcement to support efficient and effective service delivery by June 2019.	Cllr Michael Michael	Planning, Transport & Environment
Develop and deliver an extended campaign for 'Love Where You Live' to encourage local volunteering, and engage with citizens and businesses on concerns in their communities by September 2019.	Cllr Michael Michael	Planning, Transport & Environment
Develop and implement the Total Street approach to drive productivity and performance improvements from April 2019.	Cllr Michael Michael	Planning, Transport & Environment
Develop a Cardiff Food Strategy for approval by May 2019 and implement the approved action plan.	Cllr Michael Michael	Planning, Transport & Environment

Deliver a 7.5 Megawatt Solar Farm at Lamby Way by September 2019 – generating renewable energy and supporting carbon-neutral aspirations – subject to the approval of a final business case in April 2019.	Cllr Michael Michael	Planning, Transport & Environment
 Ensure the Council can achieve compliance with the EU Limit Value for Nitrogen Dioxide (NO₂) in the shortest possible time by: Completing the feasibility study to identify the preferred measure(s); Submitting the Final Plan – including the full business case for the preferred option – to Welsh Government by 30th June 2019. 	Cllr Caro Wild, Cllr Michael Michael, & Cllr Susan Elsmore	Planning, Transport & Environment
Launch a new Transport & Clean Air Vision for the city and develop a Clean Air Strategy, including Active Travel solutions, by September 2019.	Cllr Caro Wild	Planning, Transport & Environment
Deliver a prioritised programme of highways enhancements through minor road repairs and full- scale resurfacing to address concerns such as potholes, and deteriorating roads and pavements.	Cllr Caro Wild	Planning, Transport & Environment
Support Transport for Wales with the implementation of the Cardiff Metro, increasing the quality of public transport infrastructure, the frequency of train journeys and the deployment of new train/tram extensions and stations across Cardiff.	Cllr Caro Wild	Planning, Transport & Environment
Develop an Electric Vehicles Strategy by December 2019, including the delivery of new electric buses.	Cllr Caro Wild & Cllr Michael Michael	Planning, Transport & Environment
Progress the City Centre Transport Masterplan through achievable and deliverable transport projects from 2019 through to 2021. Projects will focus on delivering the sustainable transport infrastructure improvements and transport deliverables outlined in the Masterplan, Transport Strategy, the new Transport & Clean Air Vision, and Local Development Plan.	Cllr Caro Wild	Planning, Transport & Environment
 Support the delivery of the Council's Active Travel agenda by: Implementing 20mph speed limits across the city, completing Grangetown and developing plans for Splott, Butetown, Canton and Penylan (subject to funding) during 2019/20. Improving the cycling and walking networks by delivering prioritised routes within the Active 	Cllr Caro Wild	Planning, Transport & Environment

 Travel Integrated Network Map, including phase 1 of the Cycle Superhighway by 2021. Expanding the on-street cycle hire scheme to 1,000 bikes by July 2019. Working with the Active Travel Advisory Groups. Ensure every school in Cardiff has developed an 	Cllr Caro Wild	Planning, Transport
Active Travel plan – including training and/or infrastructure improvements – by 2022.	& Cllr Sarah Merry	& Environment, and Education & Lifelong Learning
 Support the delivery of high-quality and well-connected communities – as described by the Council's Master Planning Principles – ensuring that: Supporting infrastructure, such as sustainable transport, schools, community facilities and green spaces, are delivered at all new strategic housing developments; New housing developments are informed by good design and infrastructure planning; Community infrastructure improvements on strategic sites are communicated to the public. 	Cllr Caro Wild	Planning, Transport & Environment
Increase the delivery of new houses to meet housing need through the development of Local Development Plan strategic sites including 6,500 new affordable homes by 2026.	Cllr Caro Wild	Planning, Transport & Environment
Deliver 2,000 new Council homes , of which at least 1,000 will be delivered by May 2022.	Cllr Lynda Thorne	People & Communities
Secure a contract for the delivery of a heat network to serve areas of the Bay and City Centre, subject to successful national government capital grant award and cabinet approval of a final business case by October 2019.	Cllr Michael Michael	Planning, Transport & Environment
Convene regular Design Review Meetings to consider and make recommendations to development proposals submitted to the Local Planning Authority, publish an annual Design Review Monitoring Report, and complete the Supplementary Planning Guidance programme.	Cllr Caro Wild	Planning, Transport & Environment
Continue to engage with the Pensions Committee to deliver an environmentally-friendly pension policy.	Cllr Chris Weaver	Resources

Key Performance Measures

Measures which tell us if the Council is delivering effectively

Housing

Measure	Target
Total number of new Council homes completed and provided.	400 cumulative
The percentage of householder planning applications determined within agreed time periods.	>85%
The percentage of major planning applications determined within agreed time periods.	>60%
The percentage of affordable housing at completion stage provided in a development on greenfield sites.	30% (LDP)
The percentage of affordable housing at completion stage provided in a development on brownfield sites.	20% (LDP)

Transport and Clean Air

Measure	Target
Modal Split for All Journeys (2026 target 50:50): Proportion of people travelling to work by sustainable transport modes.	46.6%
The number of schools supported to develop an Active Travel Plan	ТВС
The percentage reduction in carbon dioxide emissions from Council buildings.	2%
The level of nitrogen dioxide (NO ₂) across the city.	35µg/m³

Waste and Recycling

Measure	Target
Percentage of total recycling and waste collections reported as missed by	Less than
customer	0.01%
The percentage of municipal waste collected and prepared for re-use and/ or recycled.	64%
The maximum permissible tonnage of biodegradable municipal waste sent to landfill.	<33,557 tonnes
Number of Street Scene investigation actions per month	500
Number of Street Scene legal enforcement actions per month (with enforcement actions including Fixed Penalty Notices, Cases which proceed	300
to prosecution, Section 46 or other legal notices)	

Clean Streets

Measure	Target
The percentage of principal (A) roads that are in overall poor condition.	5%
The percentage of non-principal/classified (B) roads that are in overall poor condition.	7%
The percentage of non-principal/classified (C) roads that are in overall poor condition.	7%

The percentage of highways land inspected by the Local Authority found to be of a high or acceptable standard of cleanliness.	90%
The percentage of reported fly-tipping incidents cleared within five working days.	90%
The percentage of reported fly-tipping incidents which lead to enforcement activity.	70%

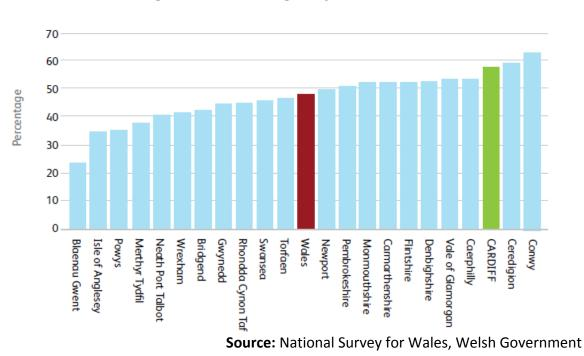
Well-being Objective 4.1: Modernising and Integrating Our Public Services

In the face of rising demand and reducing budgets, we are committed to modernising the Council's systems and processes to support service delivery. This will mean streamlining and simplifying the way the Council does business, making better use of the Council's asset base, finding new and better ways of working to take advantage of new technology and investing in our workforce so that they have the skills to meet the complex challenges facing public services in the 21st Century.

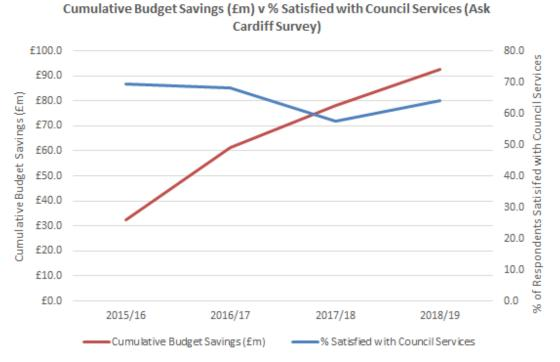
Measuring Progress against the Well-being Objective: Outcome Indicators

Improving Council Performance: People who agree that 'the Council Provides High Quality Services'

Agree that Council Provides High Quality Services (%), 2016/17



Improving Council Performance: Cumulative Budget Savings (£m) v % Satisfied with Council Services



Source: Ask Cardiff/ Cardiff Council Budget Report

Tudalen 85

Progress Made

- Citizen satisfaction with Council services has increased from 57% to 64% in the 2018 Ask Cardiff Survey.
- The **Council's Digital Strategy has been launched** and the **Cardiff App is now available**, digitising Council services and making them more accessible.
- The number of customer contacts to the Council using digital channels, and those choosing to make payments online, has risen.
- The Council has achieved the Silver Level Corporate Health Standard Award
- The Council has generated capital receipts in excess of £23m to reinvest in valuable services and reduced the running cost of Council buildings by almost £5m.
- The Council has increased its income streams in a number of areas, including:
 - Highway licensing which has seen an increase in income of 40% or £150,000.
 - Civil Parking Enforcement where **income has increased from £5.8m to £11.1m** in five years, with a further £200k per annum through advertising contracts.

Priorities for 2019/20

Assets and Property

The Council manages an estate of around 1,000 properties with an estimated use value of over £1.2 billion. The aim is to have fewer but better buildings in order to reduce the maintenance backlog and running costs, whilst also unlocking investment to modernise the Council estate. Since 2015 the Council has generated capital receipts totalling £23m, reduced the maintenance backlog by over £16m and reduced running costs by almost £5m. Plans are also being brought forward to deliver the £40m of capital receipts required to deliver major investment in the city, including significant investment in Cardiff schools. Good progress is also being made across the Corporate Landlord Programme, in particular in managing high priority Health & Safety issues. Even so, the Corporate Landlord functions and responsibilities remain a significant challenge in terms of the level, risk and liability which the Council needs to effectively manage.

Digital Ambition

Modernising Council services will mean using technology to help the Council better manage increasing demand for services, whilst increasingly providing digital access to services indistinguishable from that available to citizens in every other aspect of their lives. The launch of the Digital Strategy has made clear the Council's priorities of increasing the number of services available digitally, providing an accessible, informative award-winning website and deploying virtual agent to support 24/7 citizen requirements.

The launch of the Cardiff Gov App in 2018 has provided citizens with digital access to a number of Council services, including waste collection information, council tax e-billing and

reporting fly-tipping. The further development of the Cardiff Gov app will enable citizens to report other important issues, such as any instance of waste non-collections, pavement defects as well as ordering bins or bags for waste collection.

Workforce Development

Few organisations deliver such a wide variety of services – through a range of business models – so successfully. Every day, Council officers deliver some of the city's most valuable services with commitment, creativity and compassion. That is why the Council has committed to investing in its workforce. The award-winning programme of staff engagement is supported by a package of measures designed to promote their welfare, which includes a range of health and well-being services such as the 24/7 Employee Assistance Programme and a the Employee Counselling Service. The commitment to staff also includes a range of training opportunities through the Cardiff Academy, though more needs to be done to reduce the number of sickness absences which remain too high across the Council. The Council is also taking decisive action to ensure it is representative of the communities it serves, not least by creating more opportunities for young people and increasing the Welsh language skills within the workplace.

Overall Organisational Performance

Despite having to achieve budget savings of over £145m during the last five years and losing 22% of non-school Council staff, Cardiff Council has continued its journey of improvement. Over the course of recent years, the Council has been able to evidence a broad pattern of year-on-year improvement, which has been consistently reflected by external regulators and comparative data. A corporate focus on improvement and performance management has underpinned the Council's progress, with a sustained increase in the Council's performance relative to other Local Authorities.

The National Accountability Measures provide a set of performance indicators against which all Local Authorities in Wales can be measured. The annual performance data for all 22 Local Authorities in Wales, published in August 2018 by Data Wales, showed that in 2017/18 Cardiff Council was ranked 5th out of the 22 Welsh Local Authorities, compared to 13th in 2016/17. This means that the Council has improved its Local Authority ranking for the third year in a row.

Citizen satisfaction with Council services also increased by 7% over the last year, and Cardiff was also ranked third for the level of citizen satisfaction with Council services and emerged as one of the most trusted public service providers in Wales according to one of the Welsh Government's most wide-reaching opinion surveys. The Council's Annual Complaints Report also shows a decrease in complaints for the fifth year running, whilst noting an increase in compliments received. Whilst the Annual Statutory Well-being Report published by the Council in October 2018 highlights performance challenges, the Corporate Plan identifies the Council's strategic response.

What we will do to modernise and integrate our public services

Steps	Lead Member	Lead Directorate
 Progress the seven strands of the Council's Digital First Agenda, with a focus on: Identifying priorities for the 'connected citizen strategy' by June 2019; Working with stakeholders to identify the priorities of the remaining 'connected' strands by December 2019. 	Cllr Chris Weaver	Resources
Modernise the Council's estate and reduce the footprint through rationalisation and investment in maintenance.	Cllr Russell Goodway	Economic Development
Develop a new five-year Property Strategy by March 2020.	Cllr Russell Goodway	Economic Development
Take forward delivery of the Core Office Strategy .	Cllr Russell Goodway	Economic Development
Improve the health and well-being of our employees by reducing sickness absence through continued monitoring, compliance and support for employees and managers.	Cllr Chris Weaver	Resources
Work towards Gold Level Corporate Health Standard Award by March 2020.	Cllr Chris Weaver	Resources
Continue to reinforce the Agency Workers Charter and embed core processes to review Agency Worker placements at 12 and 18 months.	Cllr Chris Weaver	Resources
Support people and communities to be more engaged with the work of the Council.	Cllr Huw Thomas & Cllr Chris Weaver	Resources
Ensure that the Council's workforce is representative of the communities it serves.	Cllr Chris Weaver	Resources
Progress and deliver the seven priorities as recommended in the Customer & Leadership report by March 2020.	Cllr Chris Weaver	Resources
Deliver the Council's priorities within the Strategic Equality Plan 2016-2020 and launch a new Strategic Equality Plan by April 2020.	Cllr Chris Weaver	Resources

Key Performance Measures

Measures which tell us if the Council is delivering effectively

Modernisation, Resilience and Organisational Development

Measure	Target
Reduce the gross internal area of buildings in operational use.	3%
Reduce the total running cost of occupied operational buildings.	1.7%
Reduce the maintenance backlog.	£4,000,000
Capital income generated.	£15,000,000
The number of customer contacts to the Council using digital channels.	5% increase on the 2018/19 outturn figure
The percentage of staff that have completed a Personal Review (excluding school staff).	100%
The number of working days/shifts per full-time equivalent (FTE) Local Authority employee lost due to sickness absence.	9.5
Maintaining customer/citizen satisfaction with Council services.	75%
The percentage of draft committee minutes published on the Council website within ten working days of the meeting being held.	80%
The total number of webcast hits (Full Council, Planning Committees, Scrutiny Committees, Audit Committee, Cabinet).	5,500
The number of Facebook followers.	24,000
The percentage of voter registration.	90%

Mae'r dudalen hon yn wag yn fwriadol

	Social Services - Controllable Budgetary Analysis 2018/19											
			Expenditure					Income	Net	PROPOSED SAVINGS		
	Sub Division of Service		Employees £	External Spend £	Other Expenditure £	Internal Income £	Gross Expenditure £	Grant Income	Other Income £	Total Income £	Net Expenditure £	2019/20
	Children's Services											
	Targeted Children in Need Services	ר ר										
A	Children in Need/Protection		4,185,690	4,026,500	894,690	0	9,106,880	0	(105,850)	(105,850)	9,001,030	
В	Intake and Assessment		1,707,900	76,710	36,740	0	1,821,350	0	(205,450)	(205,450)	1,615,900	
С	Early Help & Family Support		116,510	888,860	18,420	0	1,023,790	0	(35,490)	(35,490)	988,300	
	Targeted Children in Need Services		6,010,100	4,992,070	949,850	0	11,952,020	0	(346,790)	(346,790)	11,605,230	
	Specialist Looked After Children Services	ן ר										
D	Personal Advisor Services		834,100	0	11,870	0	845,970	0	0	о	845,970	
E	Unaccompanied Asylum Seeking Children		95,010	443,230	211,350	0	749,590	(400,000)	(4,600)	(404,600)	344,990	
F	Looked After Children Service		2,637,590	2,646,470	152,000	0	5,436,060	(55,230)	(1,750)	(56,980)	5,379,080	
G	Adoption		690	1,361,000	1,430	0	1,363,120	0	(34,000)	(34,000)	1,329,120	
∣ *	Fostering		672,730	2,710,150	12,930	0	3,395,810	0	(550)	(550)	3,395,260	
L	Leaving Care Grants		32,000	227,560	34,710	0	294,270	(134,710)	(27,010)	(161,720)	132,550	
J	Crosslands		881,790	39,620	11,000	0	932,410	0	0	0	932,410	
	Specialist Looked After Children Services		5,153,910	7,428,030	435,290	0	13,017,230	(589,940)	(67,910)	(657,850)	12,359,380	
	Early Intervention & Prevention	ן ר										
к	MASH		563,580	7,090	107,310	0	677,980	0	(4,300)	(4,300)	673,680	
L	Integrated Family Support Services (IFSS)		577,500	0	0	0	577,500	0	(284,000)	(284,000)	293,500	
М	Grants		521,520	77,010	9,540	0	608,070	(263,830)	(344,240)	(608,070)	0	
N	Early Intervention		992,230	218,740	78,000	0	1,288,970	0	0	0	1,288,970	
	Early Intervention & Prevention		2,654,830	302,840	194,850	0	3,152,520	(263,830)	(632,540)	(896,370) (2,256,150	
0	Safeguarding	ר ר	1,419,780	5,200	6,430	0	1,431,410	0	(107,120)	(107,120)	1,324,290	
	Strategy Performance & Resources	ו ד										
)*	Placements		2,322,100	22,980,500	3,480	о	25,306,080	0	(77,090)	(77,090)	25,228,990	
Q	Performance Management		718,650	206,610	550	(268,470)	657,340	0	0	0	657,340	
R	Management & Support		560,360	602,830	(43,500)	(118,650)	1,001,040	0	(62,880)	(62,880)	938,160	
S	Training & Development		209,940	0	67,300	(412,440)	(135,200)	0	(140,000)	(140,000)	(275,200)	
Т	Social Care Workforce Development Programme		1,382,660	41,490	47,040	0	1,471,190	(1,029,830)	(117,070)	(1,146,900)	324,290	
	Strategy Performance & Resources		5,193,710	23,831,430	74,870	(799,560)	28,300,450	(1,029,830)	(397,040)	(1,426,870)	26,873,580	
U	Youth Offending Service		1,302,740	462,780	42,520	(79,970)	1,728,070	(1,073,380)	(18,270)	(1,091,650)	636,420	
v	Families First	ן ב	133,617	4,824,836	23,000	0	4,981,453	(4,981,453)	0	(4,981,453)	0	
& F	P Fostering & Placements Commissioning											2,250,00
-V	Children's Services	ה ה	21,868,687	41,847,186	1,726,810	(879,530)	64,563,153	(7,938,433)	(1,569,670)	(9,508,103)	55,055,050	

				Expenditure				Income		Net	PROPOSED SAVINGS
	Sub Division of Service	Employees £	External Spend £	Other Expenditure £	Internal Income £	Gross Expenditure £	Grant Income £	Other Income £	Total Income £	Net Expenditure £	2019/20 £
	Adult Services			_				_	_		
	Older People Services										
W	Older People (Commissioning and Assessment)	3,668,580	38,573,490	2,476,510	(548,000)	44,170,580	0	(7,532,880)	(7,532,880) #	36,637,700	1,000,000
Х	Older People Internal Day Care	912,580	49,970	31,000	0	993,550	0	(43,670)	(43,670)	949,880	0
Y	Reablement Service	4,044,450	67,010	163,490	0	4,274,950	0	(490,000)	(490,000)	3,784,950	0
Z	ICF Schemes	590,450	8,600	8,250	0	607,300	0	(607,300)	(607,300)	0	0
AA	MHSOP (Commissioning and Assessment)	503,320	6,561,440	425,490	0	7,490,250	0	(1,107,000)	(1,107,000) #	6,383,250	0
W- AA	Cross Division - Older People Services										1,000,000
	Older People Services	9,719,380	45,260,510	3,104,740	(548,000)	57,536,630	0	(9,780,850)	(9,780,850)	47,755,780	2,000,000
	Learning Disabilities										
AB	Learning Disabilities - Assessment and Care	2,162,880	61,740	15,430	0	2,240,050	0	(686,220)	(686,220) #	1,553,830	0
AC	Learning Disabilities - Commissioned Services	0	33,669,770	1,470,240	0	35,140,010	0	(4,107,000)	(4,107,000)	31,033,010	500,000
AD	Learning Disabilities - Internal Supported Accommodation	2,567,410	27,980	61,380	0	2,656,770	(197,110)	(50,000)	(247,110)	2,409,660	0
AE	Learning Disabilities - Day Centres	2,106,260	56,610	73,830	0	2,236,700	0	(470)	(470)	2,236,230	0
	Learning Disability Services	6,836,550	33,816,100	1,620,880	0	42,273,530	(197,110)	(4,843,690)	(5,040,800) #	37,232,730	500,000
AF	Mental Health	2,466,260	5,990,640	193,970	0	8,650,870	0	(476,030)	(476,030) #	8,174,840	500,000
AG	Physical Disabilities	20,600	5,927,490	4,716,570	0	10,664,660	0	(353,000)	(353,000) #	10,311,660	0
AH	Alcohol & Drugs	506,180	739,890	32,820	0	1,278,890	(20,970)	(59,190)	(80,160) #	1,198,730	0
AI	Emergency Duty Team/Grants/Other Adults Services	838,620	1,508,980	2,090	0	2,349,690	0	(147,000)	(147,000) #	2,202,690	0
	Support										
AJ	Commissioning Support and Recharges	804,930	196,800	784,620	0	1,786,350	0	(5,180)	(5,180) #	1,781,170	0
AK	Management Support	215,510	135,000	16,320	0	366,830	0	(131,710)	(131,710) #	235,120	0
AL	Business Support	1,441,520	18,240	3,580	0	1,463,340	0	(30,350)	(30,350) #	1,432,990	0
	Support	2,461,960	350,040	804,520	0	3,616,520	0	(167,240)	(167,240) #	3,449,280	0
W-AL	Cross Division - Adult Services										750,000
W-AL	Adult Services	22,849,550	93,593,650	10,475,590	(548,000)	126,370,790	(218,080)	(15,827,000)	(16,045,080) #	110,325,710	3,750,000
A-AL	Social Services	44,718,237	135,440,836	12,202,400	(1,427,530)	190,933,943	(8,156,513)	(17,396,670)	(25,553,183) #	165,380,760	3,750,000

				Expenditure				Income		<pre>f f 183,270 183,270 63,600 1,391,830 13,240 2,034,990 169,490 0 3,673,150 2,039,240 0 2,039,240 1,370,640 957,000 0 205,820 0 205,820 0 205,820 0 205,820 0 169,220 0 205,820 0 169,220 0 205,820 0 169,220 0 205,820 0 205,</pre>	PRO SAV
	Sub Division of Service	Employees £	External Spend £	Other Expenditure £	Internal Income £	Gross Expenditure £	Grant Income	Other Income £	Total Income £		
A	Service Management and Support	548,780	11,830	8,900	(12,000)	557,510	0	(374,240)	(374,240)	183,270	
	Assessment & Support										
В	Assessment & Support OM	74,480	4,000	0	0	78,480	0	(14,880)	(14,880)	63,600	
С	Benefits Assessment	3,918,530	77,560	189,900	(479,060)	3,706,930	(1,668,830)	(646,270)	(2,315,100)	1,391,830	
D	Supporting People & Tenant Support	626,860	12,420	7,170	(572,990)	73,460	0	(60,220)	(60,220)	13,240	
Е	Homelessness & Housing Options	2,211,030	372,870	246,950	(761,620)	2,069,230	0	(34,240)	(34,240)	2,034,990	
F	Outreach, Hostels & Gypsy Sites	549,780	88,040	341,770	(240,100)	739,490	0	(570,000)	(570,000)	169,490	
	Total Assessment & Support	7,380,680	554,890	785,790	(2,053,770)	6,667,590	(1,668,830)	(1,325,610)	(2,994,440)	3,673,150	
G	Preventative Services	3,738,380	2,139,010	543,570	(527,840)	5,893,120	0	(3,853,880)	(3,853,880)	2,039,240	
н	Housing Strategy, Grants and Advice	2,091,630	2,904,790	118,970	(1,516,560)	3,598,830	(1,634,930)	(593,260)	(2,228,190)	1,370,640	
Ι	Systems & Subsidy	0	1,438,000	147,130,660	0	148,568,660	(142,711,660)	(4,900,000)	(147,611,660)	957,000	
	Supporting People Services										
J	Supporting People Administration	198,530	6,330	760	0	205,620	0	0	0	205,620	
Κ	Supporting People Programme Grant (SPPG)	200	14,061,340	2,206,140	0	16,267,680	(16,267,480)	0	(16,267,480)	200	
	Total Supporting People Services	198,730	14,067,670	2,206,900	0	16,473,300	(16,267,480)	0	(16,267,480)	205,820	
L	Neighbourhood Regeneration	615,370	12,810	71,425	(104,000)	595,605	0	(426,385)	(426,385)	169,220	
Μ	Community Hubs and Libraries	2,396,000	921,970	650,560	(194,430)	3,774,100	0	(415,410)	(415,410)	3,358,690	
Ν	Employability Services	1,819,940	316,470	96,490	(43,170)	2,189,730	(1,725,980)	(391,000)	(2,116,980)	72,750	
0	Adult & Community Learning	1,196,260	192,690	127,920	0	1,516,870	(1,064,400)	(502,240)	(1,566,640)	(49,770)	
Ρ	Community Asset Transfers	0	0	0	0	0	0	0	0	0	
Q	Early Help	3,665,033	9,105,160	522,730	(180,820)	13,112,103	(12,848,963)	(215,000)	(13,063,963)	48,140	
۵-0	Housing & Communities	23,650,803	31,665,290	152,263,915	(4,632,590)	202,947,418	(177,922,243)	(12,997,025)	(190,919,268)	Net Expenditure £ 183,270 63,600 1,391,830 13,240 2,034,990 169,490 3,673,150 2,039,240 1,370,640 957,000 205,620 200 205,820 169,220 3,358,690 72,750 (49,770) 0	

Mae'r dudalen hon yn wag yn fwriadol

DIRECTORATE BUDGET SAVINGS PROPOSAL SUMMARY 2019/20

					F 1	Sav	ring						1
					Employee Costs	Other Spend	Income	2019/20		Risk Ar	nalysis		
No	Directorate	Theme	Proposal	X Ref	£000	£000	£000	£000	Status	Residual	Achievabil itv	EIA	Cabinet Portfol
1	ate ment	ses	Reduction of funding available to react to opportunities to fund City wide events Further reduction of funding available to react to opportunities to fund City wide events. The current budget in respect of this area is £274,000.	М	0	126	0	126	Detailed plan	Amber- Green	Amber- Green	Amber- Green	Leader's Portfo
2	Corporate Management	Business Processes	Reduction in Past Service Contributions A review of past service contributions to be made in respect of ex-employees has identified that there will be a £40,000 reduction in costs for the year 2019/20. The current budget in respect of this area is £865,000.	D	40	0	0	40	Detailed plan	Green	Green	Green	Leader's Portfo
	Corporate M	lanagement			40	126	0	166				•	
3		Generation	Cardiff Castle - Income / Staff Rationalisation Saving to be achieved through the rationalisation of agency staff and overtime and the deletion of one post through voluntary redundancy, and the generation of additional income through new attractions (Black Tower Tales and Dr Who). The current staffing budget for Cardiff Castle is £1.359 million with an income target of £4.076 million.	W	52	0	70	122	Detailed plan	Amber- Green	Green	Green	Culture & Leisu
4		Income Gene	Pest Control - Exploring opportunities for expanding markets Further expanding the Council's market share through exploring opportunities for working with the private sector and other public bodies. The current staffing budget for the Pest Control service within Facilities Management is £321,000 with related income targets of £282,000.	AJ	(30)	0	60	30	General planning	Green	Amber- Green	Green	Investment & Development
5	jut j	_	Workshops Income Increased rental income from workshop units. The current rental and service charge income target for Workshops is £728,000.	Н	0	0	20	20	Detailed plan	Amber- Green	Amber- Green	Green	Investment & Development
6	velopmei		New Operating model for Leisure Centres Further year's saving as a result of the transfer of the operation of Cardiff Council's Leisure Centres to the new operator, Greenwich Leisure Ltd. The current budget for the Leisure Client Management Fee is £1.988 million.	AA	0	1,822	0	1,822	Detailed plan	Green	Green	Green	Culture & Leisi
7	nic Dev	iboration	New Theatre Secure a private theatre tenant for the New Theatre building to develop and sustain the current theatre offer in the city. The current net budget for the Arts Venues (St David's Hall and New Theatre) is £808,000.	S	1,380	4,576	(5,552)	404	General planning	Red- Amber	Red- Amber	Red- Amber	Culture & Leisi
8	Econor	Colla	Parks and Sport – Continue transfer of parks buildings to reduce costs to the Council and attract investment The further transfer of changing rooms and other sports buildings to local clubs, organisations, leagues and governing bodies to provide security of tenure, enabling external investment and grant aid and to reduce the cost to the Council of holding these assets. The Facilities Management premises budget for Outdoor Leisure is currently £232,000.	Z	0	25	0	25	General planning	Amber- Green	Amber- Green	Green	Culture & Leisi
9		Processes	Review of Facilities Management Staffing Resource A restructure of Facilities Management will result in the deletion of six posts within the service through voluntary redundancy. These posts are part of the Building Maintenance unit which currently has a staffing budget of £2.235 million.	AF	157	0	0	157	Detailed plan	Amber- Green	Amber- Green	Green	Investment & Development
10		Business PI	Corporate Landlord - Review of Security Costs Saving will be achieved through the increased use of digital technologies in enhanced security plans for some Council sites. The current staffing budget for the Security and Portering service within Facilities Management is £972,000 with related income targets of £1.066 million.	AG	80	0	0	80	General planning	Amber- Green	Red- Amber	Green	Investment & Development
11			Corporate Landlord Model - Reduced Operational Cost of the Estate Reduced utility and operational costs through the closure of St Mellons Enterprise Centre and St Mellons Youth Centre, with youth provision transferring to St Mellons Hub. The Facilities Management budget for these premises is currently £87,000.	AK	0	63	0	63	Detailed plan	Green	Amber- Green	Green	Investment & Development

1 of 11

						Sav	ing						
					Employee Costs	Other Spend	Income	2019/20		Risk Ar	nalysis		
N	o Directorate	Theme	Proposal	X Ref	£000	£000	£000	£000	Status	Residual	Achievabil itv	EIA	Cabinet Portfolio
1	2		Revised and restructured model for Economic Development Restructure within Economic Development which will allow the deletion of a vacant post. This proposal relates to Economic Development Management and Support Services with a current staffing budget of £813,000.	D	56	0	0	56	Detailed plan	Amber- Green	Amber- Green	Green	Investment & Development
1	3	cesses	Corporate Landlord Model - Cleaning of operational buildings Redesign of the programme for the cleaning of Council operational buildings to align with a reduced budget. The current staffing budget for the Cleaning Service within Facilities Management is £5.092 million. The related income targets are currently set at £5.589 million.	АН	53	0	0	53	General planning	Green	Amber- Green	Green	Investment & Development
14	⁴ uent	Business Pro	Revised and restructured model for the Tourism service and reduction in Tourism budget Deletion of a vacant post in the Tourism team along with a reduction in the budget for tourism initiatives. The current net budget for Tourism Development and Visitor Services is £411,000.	х	31	10	0	41	Detailed plan	Amber- Green	Green	Green	Investment & Development
1	Development	E E	City Centre Management - Remove Subsidy Reduce costs in order to make City Centre Management cost neutral. The current net budget for the City Centre Management function is £40,000.	Р	40	0	0	40	Detailed plan	Amber- Green	Green	Green	Investment & Development
1			Review of Venues & Catering Staffing Resource Deletion of two 0.5 FTE posts through voluntary redundancy. The current staffing budget for Retail Catering is £155,000.	W	19	0	0	19	Detailed plan	Green	Green	Green	Culture & Leisure
1	Economic ²		Closure of Public Conveniences in Caedelyn Park The public conveniences in Caedelyn park are unused and in poor condition with no electrical supply, sinks or hand driers. Toilets will continue to be provided in the changing room block when there are pitch bookings. The public conveniences premises budget within Parks is £59,000.	Z	0	6	0	6	Detailed plan	Amber- Green	Green	Red- Amber	Culture & Leisure
13	8	l Spend	Reduced Subsidisation of EventsSeek to reduce the level of subsidy of the current annual events programme through a staffrestructure and removal of a level of subsidy for the events programme. The current staffingbudget for the Events Operational Support service is £310,000 with Council subsidies for the EventsProgramme in the region of £216,000.	U	38	87	0	125	General planning	Red- Amber	Red- Amber	Red- Amber	Culture & Leisure
1	9	Review of Externa	Reduction in funding for annual Cultural Project Schemes The Cultural Projects Scheme is a financial award scheme designed to support one-off cultural projects that meet the corporate priorities of the council. The saving will be achieved by removing the funding for the scheme. Given the one-off nature of projects, there is no impact for those that have been supported previously. The existing budget for Arts Revenue Grants is £62,000.	U	0	62	0	62	Detailed plan	Amber- Green	Red- Amber	Amber- Green	Culture & Leisure
20	D	Re	Economic Development Projects and Initiatives Reduction in the Business & Investment initiatives budget. This proposal relates to the Cardiff Convention budget which currently stands at £50,000.	К	0	28	0	28	Detailed plan	Amber- Green	Green	Green	Investment & Development
	Economic De	velopment	: Total		1,876	6,679	(5,402)	3,153					
2	1	Income Generation	Generation of additional income for traded Additional Learning Needs (ALN) services Exploring opportunities to generate additional income through increases to School Service Level Agreements, reduced subsidisation of training and opening up the trading base to schools in other Local Authorities. The current level of income generated through traded ALN services with Cardiff schools is £3.014 million.	E	0	0	140	140	Detailed plan	Green	Amber- Green	Green	Education, Employment & Skills
2:	ation	hrocesses	Delegation of responsibility for the Local Authority contribution to the Education ImprovementGrantThis saving would be achieved by delegating the responsibility for the Council's contribution to theEducation Improvement Grant to schools. The proposal delegates the current budget for theCouncil's contribution to the Education Improvement Grant in full.	R	0	962	0	962	Detailed plan	Amber- Green	Amber- Green		Education, Employment & Skills

Tudalen 96

						Sav	ing						_
					Employee Costs	Other Spend	Income	2019/20		Risk Ar	alysis		
P	Directorate	Theme	Proposal	X Ref	£000	£000	£000	£000	Status	Residual	Achievabil ity	EIA	Cabinet Portfolio
2	Educ	Business	Full Year financial impact of Education Directorate Restructure This is the full financial year impact of the staffing restructure of the Education directorate which took place in the 2018/19 financial year. The current base budget funded staffing budget is £4.215 million.	A-Z	270	0	0	270	Detailed plan	Amber- Green	Amber- Green	Green	Education, Employment & Skills
2	Ļ	Review of External Spend	Reduction in contribution to the Central South Education Consortium (CSC) The Joint Committee of the Central South Consortium determined the 2019/20 budget during the Autumn term. Directors from each of the partner Local Authorities asked for a reduction in budget together with a closer examination of the opportunities for the Consortium to use grant funding to offset core budget costs. There will be a 5% reduction in the required contribution from each LA in 2019/20. The current budget in respect of the contribution is £1.43 million.	N	0	70	0	70	Detailed plan	Amber- Green	Amber- Green	Green	Education, Employment & Skills
	Education To	otal	1		270	1,032	140	1,442					
2		Income Generation	Smart House/Shop Services Income generation from the sale of equipment to those not eligible for assessed support through the Joint Equipment Service. It is also possible that sales could potentially be made from one of the new wellbeing hub facilities in the future . This is a new scheme with no existing income target.	G	0	0	30	30	Detailed plan	Green	Red- Amber	Green	Social Care, Health & Well-being
2	ommunities - Communities		Realignment of funding for homelessness service delivery The saving will be achieved through a prudent use of the Homelessness Reserve over the following two years. The current net General Fund budget for Homelessness prevention and provision is £2.035 million. The anticipated balance on the Homelessness Reserve at March 2019 is £1.256 million.	E	0	0	250	250	Detailed plan	Green	Green	Amber- Green	Housing & Communities
2	a a	Business Processes	Community Wellbeing Hubs implementation Delivery of the Community Wellbeing Hubs brings together Libraries and Hubs under one management structure. There the saving will result from greater join up of services between libraries and hubs, however the new structure does require significant changes to staffing. The new model will improve on the range of services being provided at our existing standalone branches especially around the provision of advice services for older people. The current General Fund staffing budget for Community Wellbeing Hubs and Libraries is £2.396 million.	Μ	250	0	0	250	Detailed plan	Green	Green	Green	Housing & Communities
2			Review of Benefits Service in line with rollout of Universal Credit The implementation of new business processes and the new online application will allow the deletion of vacant posts and a reduction in postage and printing costs. The current Housing Benefit Assessment staffing budget is £2.574 million of which £1.760 million is externally funded, with postage costs budgeted at £57,000.	с	113	12	0	125	Detailed plan	Green	Amber- Green		Housing & Communities
2			Review of Independent Living Service As the Council continues to expand the range of services that are provided by the Independent Living Service, including the rollout of the First Point of Contact to Hospitals, there is an opportunity to better align existing grant funding which would offset management costs, thereby releasing savings. The net budget for this service is £570,000.	G	0	0	60	60	Detailed plan	Green	Green	Green	Social Care, Health & Well-being
(1)		Processes	Deletion of an Into Work Advisor Post Following the creation of the employability gateway, efficiencies have enabled the deletion of this vacant Into Work Advisor post. The current net budget for the Into Work Service is £118,000.	N	40	0	0	40	Realised	Green	Green	Green	Housing & Communities
(1)	mmunities	Business	Review of Adams Court and realignment of grant funding Realignment of existing grant budgets to reflect activities undertaken at Adams Court Supported Housing Project and a reduction in the amount required to be spent on furniture. The Adams Court budget currently stands at £45,000.	F	0	20	10	30	Detailed plan	Green	Green	Green	Housing & Communities

							Sav	ing						
						Employee Costs	Other Spend	Income	2019/20		Risk Ar	nalysis		
r	Dire	ctorate	Theme	Proposal	X Ref	£000	£000	£000	£000	Status	Residual	Achievabil ity	EIA	Cabinet Portfolio
		People & Cor Housing & Co		Review of the Day Opportunities Team within Independent Living Services Following a review of the work undertaken by the Day Opportunities Team there is an opportunity to join up with the new Community Inclusion Service to find opportunities to integrate individuals in local groups. The current staffing budget for Day Opportunities is £413,000.	G	20	0	0	20	Detailed plan	Green	Amber- Green	Green	Social Care, Health & Well-being
17	3	Peo Hou	of External pend	Provision of all Into Work Services in-house Following the implementation of the new model for Into Work Services in Cardiff, which included the creation of the Employability Service Gateway, there is the opportunity to provide more of the employment services in-house and reduce the management costs. The current net budget for the Into Work Service is £118,000.	N	0	33	0	33	General planning	Green	Green	Green	Housing & Communities
101	1		Review	Citizen Advice Bureau (CAB) Contract - Agreed Reduction This saving reflects the third year of a three year phased reduction in the cost of the Advice Services Contract. The related budget for the Cardiff Advice Services contract is £380,000.	н	0	30	0	30	Detailed plan	Green	Green	Green	Housing & Communities
	Рео	ple & Con	nmunities -	Housing & Communities Total		423	95	350	868					
l ³	5	ommunities - Services	Practice and lation of Need	Maximise use of Community Resource Team (CRT) to support people to become more independent Reduction in the use of externally commissioned homecare services by reducing the need for intensive and long term packages of care. This will be achieved by increasing the capacity and impact of CRT to support people to become more independent, through a review of the Council element of CRT, changes to staffing structures to create additional capacity to assess service users, performance management, and a system review with Cardiff & Vale Health Board in order to repurpose the integrated elements of the CRT. The current budget for domiciliary care commissioning totals £22.531 million.	w	0	1,000	0	1,000	Detailed Plan	Amber- Green	Red- Amber	Green	Social Care, Health & Well-being
		People & Commun Social Service	Strength Based Pri Preventing Escalati	Community Provision for older people - Improve the use and effectiveness of community provision to ensure people receive the right type and level of support at the right time in their lives The Directorate will improve the availability of community provision and ensure that individuals are supported to access the most appropriate level of provision to maximise their independence. This support will be joined-up with partners and other organisations where appropriate and take into account social, cultural and family networks. This will include making better use of night time care, the introduction of a Hospital First Point of Contact (FPOC) and the implementation of a strengths based practice approach to ensure assessment / review takes place in the right way at the right time. All these steps will seek to support more people to remain living in their own home. The current Older People commissioning budget totals £48.01 million.	W-AA	0	1,000	0	1,000	Detailed Plan	Red- Amber	Red- Amber	Green	Social Care, Health & Well-being
	7			Safely reduce the number of children entering local authority care by enhancing protective factors within the child's home and community Build on prevention models and service delivery that enables work with families to take place at an earlier opportunity, using the range of professionals within the early help context. This could involve extending the ARC model of intervention to younger children. The current budget for placement costs for children totals £25.211 million.	H&P	0	500	0	500	Detailed Plan	Amber- Green	Amber- Green	Amber- Green	Children & Families

							Sav	ing						_
						Employee Costs	Other Spend	Income	2019/20		Risk Ar	nalysis		
	No	Directorate	Theme	Proposal	X Ref	£000	£000	£000	£000	Status	Residual	Achievabil ity	EIA	Cabinet Portfolio
	38	Services	ength Based Practice and enting Escalation of Need	Enabling people with a Learning Disability to live the lives they want to live with reduced levels of community support To improve the lives of people with learning disabilities and reduce the overall cost of provision. This will be achieved by implementing a strengths based practice approach to ensure assessment/review takes place in the right way at the right time, increased use of community facilities and services to enable people to participate fully in local communities with improved networks and rights, the identification of future accommodation needs to ensure appropriate local provision and reduce use of residential care and an increased use of adult placements for accommodation and respite where appropriate. The current Learning Disability commissioning budget totals £34.316 million.	AC	0	500	0	500	Detailed Plan	Red- Amber	Red- Amber	Green	Social Care, Health & Well-being
4	39	Communities - Social	Strength Preventing	Enabling people with a Mental Health Issue to live the lives they want to live with reduced levels of community support Deliver improvements in practice and use of provision, to improve the lives of people with a mental health issue and reduce the overall cost of provision. This will be achieved by implementing a strengths based practice approach to ensure assessment/review takes place in the right way at the right time, continuing to reduce the number of people moving into Supported Living accommodation through the development of appropriate step down accommodation solutions, and investigating opportunities to reduce the use of residential home placements or to 'step-down' individuals into lower level forms of supported accommodation. The current Mental Health commissioning budget totals £6.12 million.	AF	0	500	0	500	Detailed Plan	Red- Amber	Red- Amber	Green	Social Care, Health & Well-being
)))	40	People & Co	ernal Spend	More children supported in Cardiff and through Council provision - Change the type and level of provision available in Cardiff and how this is commissioned, purchased and used Of the children that are supported by the Council to live in residential homes, more of them will live in or close to Cardiff than at present. To achieve this, the Council will support the opening of 5 new residential homes in Cardiff during 2019. We will also take action to ensure that of the children in foster care, a greater proportion are in internal placements and live within Cardiff, than currently do. To support this, a new fostering service will be implemented from April 2019. The current budget for placement costs for children totals £25.211 million.	H&P	0	1,500	0	1,500	Detailed Plan	Red	Red- Amber	Amber- Green	Children & Families
	41		Review of Exter	Improve the cost effectiveness of Social Services commissioning arrangements To improve the cost-effectiveness of the service's commissioning arrangements by seeking opportunities for rationalisation across the Directorate in terms of commissioning strategy, contract monitoring and financial management. To continue to use commissioning opportunities to seek higher quality services and added value for money where possible, through the implementation of an evidence based fee setting methodology for adults care home services and Care Home Charging Policy, and ensuring the best arrangements are in place for the commissioning of children's residential and foster placements. The current budgets for children's placements, and adult residential and nursing care commissioning total £69.795 million.	H&P, W-AL	0	750	250	1,000	Detailed Plan	Red- Amber	Red- Amber	Green	Children & Families / Social Care, Health & Well-being
	F	People & Cor	nmunities -	Social Services Total		0	5,750	250	6,000					
	42			Bereavement Services Generate additional income through increases to fees for burials and cremations, and memorial products and the introduction of fees for wooden grave markers. The income target is currently £2.790 million.	K	0	0	301	301	Detailed plan	Amber- Green	Green	Amber- Green	Clean Streets, Recycling and Environment
	43			Fleet - income from enhanced commercialisation of the service Income from enhanced commercialisation of the service. The current income target is £447,000.	AA	0	0	200	200	General planning	Amber- Green	Red- Amber	Amber- Green	Clean Streets, Recycling and Environment
	44			Transport Policy - Improved income recovery Improved income recovery through the digitalisation of the Network Management function and benchmarking against other local authorities. The current income target is £483,000.	I	0	0	120	120	Detailed plan	Amber- Green	Amber- Green	Green	Strategic Planning & Transport

Tudalen 99

						Sav	ing						_
					Employee Costs	Other Spend	Income	2019/20		Risk Ar	alysis		
N	o Directorate	Theme	Proposal	X Ref	£000	£000	£000	£000	Status	Residual	Achievabil ity	EIA	Cabinet Portfolio
45			Clamping and Removal of Nuisance Vehicles This saving will be achieved following the DVLA's authorisation of Cardiff Council to enforce against untaxed vehicles under devolved powers to use the Vehicle Excise Duty (Immobilisation, Removal and Disposal of Vehicles) Regulations 1997. This would allow the Council to monitor, report and with the permission of the DVLA, either to clamp and/or remove untaxed vehicles from the highway and Council-owned land, which would require payment of a release fee. This is a new initiative and therefore no existing budgets.	Ρ	(50)	(55)	225	120	Detailed plan	Green	Amber- Green	Amber- Green	Strategic Planning & Transport
46	Environment	ion	Delivery of approval body for Sustainable Drainage The delivery of the approval body for Sustainable Drainage will provide a net income through applications after taking into account additional staff costs. This is a new legislative requirement so does not currently have any budget.	Q	(112)	0	220	108	Detailed plan	Amber- Green	Amber- Green	Green	Strategic Planning & Transport
47	ort &	Generation	Commercial Waste and Recycling Increase income by growing the commercial waste and recycling centres at Bessemer Close and Lamby Way. The current income target is £978,000.	V	0	0	100	100	General planning	Green	Amber- Green	Green	Clean Streets, Recycling and Environment
48	Transpor	Income	Planning - Progressing development proposals and enhanced information gathering Enhanced income opportunities in relation to the role of the Planning Service in progressing development proposals and enhanced information gathering in respect of new applications in the pipeline. The income target is currently £2.4 million.	С	0	0	80	80	General planning	Green	Amber- Green	Green	Strategic Planning & Transport
49	Planning,		Improved income from Developments Increased income from enhanced delivery of key developments across the City. The current income target is £756,000.	0	(25)	0	70	45	General planning	Amber- Green	Amber- Green	Green	Strategic Planning & Transport
50	Plar		Transport Policy - Improved Recharging Maximising opportunities for recharging of services to grant funding streams. The current income target is £273,000.	G	0	0	40	40	General planning	Green	Red- Amber	Green	Strategic Planning & Transport
5:	1		General Fees & Charges Increase in fees & Charges across the Planning, Transport and Environment directorate including licensing and fixed penalty notices. The current income target for licensing is £564,000 and for fixed penalty notices £413,000.	A-AB	0	0	32	32	Detailed plan	Amber- Green	Green	Green	Strategic Planning & Transport / Clean Streets, Recycling and Environment
52	2		Lamby Way Solar Farm Scheme Lamby Way Solar Farm will provide a substantial amount of clean, renewable energy to supply the local electricity grid and connected Council buildings. It will make a positive contribution to national and local renewable energy generation and carbon reduction targets. Through this solar farm scheme additional income will be generated from January 2020. This is a new scheme so there is no existing budget.	E	0	0	30	30	Detailed plan	Amber- Green	Red- Amber	Green	Clean Streets, Recycling and Environment
53	3		Registration Services Income Generate additional income through increases to fees for marriage ceremony room hire and private citizenship ceremonies. The income target is currently £798,000.	L	0	0	23	23	Detailed plan	Amber- Green	Amber- Green	Green	Clean Streets, Recycling and Environment
54	4	Income Generation	Cardiff Dogs Home Improved coordination of volunteers and increased income opportunities. This is a new initiative. The net budget provision for Cardiff Dogs Home is currently £284,000.	М	(28)	0	48	20	Detailed plan	Amber- Green	Amber- Green	Green	Clean Streets, Recycling and Environment
55	5	Collaboration	Regulatory Collaboration Reflects a further year's saving for Cardiff from the creation of a single shared service for Environmental Health, Trading Standards and Licensing functions of Cardiff, Bridgend and the Vale of Glamorgan Councils under a single management structure. As agreed in the service's financial business plan, this equates to 5% compounded over three years. The current budget provision is £4.978 million.	Y	0	286	0	286	Detailed plan	Amber- Green	Amber- Green	Green	Clean Streets, Recycling and Environment

Tudalen 100

						Sav	ing						
					Employee Costs	Other Spend	Income	2019/20		Risk Ar	nalysis		
No	Directorate	Theme	Proposal	X Ref	£000	£000	£000	£000	Status	Residual	Achievabil ity	EIA	Cabinet Portfolio
56	t		Fleet Services Review of vehicle operations including utilisation and rationalisation, in addition to procurement and maintenance. The current budget for vehicle provision including maintenance and running costs is £6.698 million.	AA	0	500	100	600	General planning	Red- Amber	Red	Amber- Green	Clean Streets, Recycling and Environment
57	Environment		School Transport - Route Optimisation/Retender Optimisation of school transport routes in line with requirements for new academic year and associated retendering exercise. The current budget for payments to bus and taxi operators is £5.729 million.	Z	0	400	0	400	Detailed plan	Amber- Green	Amber- Green	Amber- Green	Education, Employment & Skills
58			Civil Parking Enforcement - Fundamental Service Review Fundamental review of Civil Parking Enforcement service to optimise performance and service delivery. The current operating costs are £6.290 million.	R	0	0	300	300	Detailed plan	Green	Amber- Green	Green	Strategic Planning & Transport
59	Transport &	(0)	Recycling & Waste Management Services Full review of waste disposal governance and financial controls resulting in improved business processes and efficiencies. The net budget for the recycling & waste service is £15.657 million.	U-X	50	200	0	250	General planning	Amber- Green	Red	Green	Clean Streets, Recycling and Environment
60	-	rocesses	Neighbourhood Services - Service Redesign Rebalancing street cleansing rounds, reshaping on an area basis in order to optimise use of resources. The current staffing budget is £5.099 million.	Т	160	0	0	160	General planning	Red- Amber	Amber- Green	Amber- Green	Clean Streets, Recycling and Environment
61	Planning,	Business Processes	Recycling & Waste Management Services - Review of Staffing Resource Restructure to be undertaken within the Waste service to allow various posts to be deleted. The current staffing budget is £722,000.	U-X	134	0	0	134	General planning	Amber- Green	Amber- Green	Green	Clean Streets, Recycling and Environment
62	Pla	Bu	Reshaping Highways Operations A review of demand for highways related work has identified the opportunity to grant voluntary redundancy in respect of three posts. A reduction in the need for reactive works, along with improvements in technologies and ways of working, supports a reduction in resources within Highways Operations, with no detrimental effect on service provision. The current staffing budget is £4.116 million.	Q	132	0	0	132	General planning	Amber- Green	Red- Amber	Green	Strategic Planning & Transport
63			Electrical - Lighting Energy Reduction Reduction in energy usage and cost due to introduction of LED on strategic routes. The current Street Lighting energy budget is £2.413 million.	Q	7	115	0	122	Detailed plan	Green	Amber- Green	Green	Strategic Planning & Transport
64			Restructure of Transport Teams Following the appointment of a new Operational Manager, this saving will be achieved through the restructure of various teams within Transport Services. The current staffing budget is £740,000.	G	80	0	0	80	Detailed plan	Green	Amber- Green	Green	Strategic Planning & Transport
65			Environment Enforcement Improved efficiency and effectiveness through digital working. The current income target is £465,000.	S	0	0	60	60	Realised	Green	Amber- Green	Green	Clean Streets, Recycling and Environment
66			Review of Active Travel plans for Cardiff Deletion of vacant posts in line with Active Travel plans for Cardiff. The current staffing budget for Active Travel is £277,000.	Р	55	0	0	55	Realised	Green	Green	Green	Strategic Planning & Transport
67		ses	Service Management & Support - Team Restructure Restructure of Support Team resulting in deletion of posts through flexible retirement and voluntary redundancy. The current staffing budget is £644,000.	А	52	0	0	52	Detailed plan	Green	Amber- Green	Green	Strategic Planning & Transport
68	Environment	Business Processes	Recycling & Waste Management Services - Residual Waste to Recycling Increased productivity & recycling efficiency from the Household Waste Recycling Centres. The current residual waste disposal budget is £5.566 million although £1.768 million is funded by a Welsh Government grant.	W	0	40	0	40	Detailed plan	Amber- Green	Red- Amber	Green	Clean Streets, Recycling and Environment
69	k Enviro	Busin	Energy Management - Sustainability Team Leader Saving will be achieved through charging 60% of the Sustainability Team Leader Post to the Housing Revenue Account (HRA) to reflect the proportion of work undertaken in relation to Housing. There is currently no recharge to the HRA.	E	0	0	33	33	Detailed plan	Green	Amber- Green	Green	Clean Streets, Recycling and Environment

7 of 11

						Sav	ing						_
					Employee Costs	Other Spend	Income	2019/20		Risk Ar	nalysis		
No	Directorate	Theme	Proposal	X Ref	£000	£000	£000	£000	Status	Residual	Achievabil ity	EIA	Cabinet Portfolio
70	ort 8		Planning - Deletion of Vacant Post Deletion of vacant administrative post in Planning. The current administrative support budget is £357,000.	С	22	0	0	22	Realised	Green	Green	Green	Strategic Planning & Transport
71	ng, Transpo	Spend	Reduction in Energy Levies A change in government policy means that rather than a Carbon Management tax being levied on specific organisations, there will be an increase to the Climate Change Levy (CCL) on every bill. There is a resultant decrease in the cost to the Council. The current budget in respect of the Carbon Reduction Commitment is £471,000.	E	0	230	0	230	Detailed plan	Green	Green	Green	Clean Streets, Recycling and Environment
72	Planning,	of External	School Transport - Active Travel Walking routes put in place to remove transport requirements to Schools, in line with Active Travel Plans for schools and independent travel training. The current budget for payments to bus and taxi operators is £5.729 million.		0	50	0	50	General planning	Amber- Green	Amber- Green	Red- Amber	Education, Employment & Skills
73		Review o	Bereavement Services - Public Health Funeral Contract Saving will be achieved through carrying out the Public Health Funeral Contract in-house. The current budget for payments to funeral directors and overheads is £24,000.	К	0	24	0	24	General planning	Green	Amber- Green	Green	Clean Streets, Recycling and Environment
74		E C	Structures & Tunnels - Maintenance Reduction in maintenance expenditure following new contract and other efficiencies. The current budget provision for maintenance is £532,000.	Q	0	20	0	20	General planning	Green	Green	Green	Strategic Planning & Transport
	Planning, Tra	nsport & E	nvironment Total		477	1,810	1,982	4,269					
75	egal	Income Generation	Increase in income Increase in income and charges for legal work carried out for City Deal (£20,000), highways (£40,000), waste (£58,000), regeneration (£37,000) and client contributions for procurement lawyer (£58,000)and miscellaneous legal charges. Budgeted Legal Services income amounts to £1.015 million.	В	0	0	211	211	Detailed plan	Green	Amber- Green	Green	Leader's Portfolio
76	sources - nance & l ervices	esses	Review of Legal Services Staffing Resource Restructure of Legal Services resulting in the deletion of two posts, and reducing capacity to undertake in-house legal work. The current Legal Services staffing budget is £2.724 million.	В	119	0	0	119	Detailed plan	Red- Amber	Red- Amber	Amber- Green	Leader's Portfolio
77	Re: vern S	s Proc	Reduction in annual contribution to election reserve Following a review, it is possible to reduce the annual contribution to the election reserve to pay for local elections. The current annual contribution is £96,000.	F	0	20	0	20	Detailed plan	Green	Green	Green	Leader's Portfolio
78	Ő	Busines	Cease printing meeting agenda and reports for Councillors and Senior Officers Cease printing meeting agenda and reports for Councillors and Senior Officers unless necessary to comply with the Equality Act 2010. This proposal would result in the removal of the entire printing budget.	E	0	13	0	13	General planning	Green	Red- Amber	Green	Leader's Portfolio
79	Kesources - Governance & Legal	ss Processes	Removal of Webcasting Equipment from County Hall Council Chamber Any formal council meetings held in the County Hall Council Chamber will not be able to be webcast. However, currently only one Council meeting a year is held there and this could be held at City Hall. This proposal would result in the removal of the entire budget.	Е	0	6	0	6	General planning	Green	Amber- Green	Green	Leader's Portfolio
80	Kes Gov	Business	Reduction in Training and Development budget for Members The current Training and Development budget is £9,000.	G	0	3	0	3	Detailed plan	Green	Green	Green	Leader's Portfolio
	Resources - G	Governance	& Legal Services Total		119	42	211	372					
81			Income generation for Council's branding team Saving will be achieved by operating the Council's internal branding team on a more commercial basis, increasing income collection from internal and external customers. The current income target is £133,000.	J	0	0	100	100	Detailed plan	Amber- Green	Amber- Green	Green	Leader's Portfolio

						Sav	ing						
					Employee Costs	Other Spend	Income	2019/20		Risk Ar	nalysis		
N	o Directorate	Theme	Proposal	X Ref	£000	£000	£000	£000	Status	Residual	Achievabil ity	EIA	Cabinet Portfolio
8	2		Generation of Additional Income within Health & Safety The new Health & Safety structure will provide opportunities for additional income generation including training in areas such as asbestos. The current income target stands at £63,000.	Q	0	0	99	99	Detailed plan	Green	Amber- Green	Green	Finance, Modernisation and Performance
8	3	tion	Income generation in Bilingual Cardiff Continued commercialisation of the Council's Bilingual Cardiff team to increase the amount of income generated by providing translation services to other organisations. The current external income budget for Bilingual Cardiff is £334,000.	Ρ	0	0	42	42	Detailed plan	Red- Amber	Red- Amber	Green	Leader's Portfolio
8	4 S	e Generation	Information Governance Team Review Generation of additional income in order to support current resources allocated to Information Governance. The current income target within this area is £179,000.	В	0	0	33	33	General planning	Amber- Green	Amber- Green	Green	Finance, Modernisation and Performance
8	esc	Income	Additional income from HR support to schools Additional income from supporting schools for services outside of the current Schools HR Service Level Agreement. The current income budget for schools SLAs is £1 million.	S	0	0	30	30	General planning	Amber- Green	Red- Amber	Green	Finance, Modernisation and Performance
8	Resources - R		Atebion Solutions Additional Income Atebion Solutions is a trading company wholly owned by the Council which trades commercial and procurement services to other public sector organisations. The model that has been developed is based on reducing the fixed costs of the Strategic Procurement Team through the charging of full costed staff time to the company. Due to the success of the company to date, the annual income target for the Council will be stretched by £20,000. The current income target related to Atebion stands at £180,000.	G	0	0	20	20	Detailed plan	Red- Amber	Amber- Green	Green	Finance, Modernisation and Performance
8			Additional Income from HR Support to City Deal Maximising opportunities for recharging of HR services in respect of City Deal. There is currently no income target for this area.	S	0	0	18	18	Detailed plan	Green	Green	Green	Finance, Modernisation and Performance
8	8	Processes	Capital Ambition Delivery Team Saving will be achieved through the ongoing restructure of the Capital Ambition Delivery Team, to align the focus of the team with the major transformational change projects contained within Capital Ambition Delivery Programme, and a planned drawdown from reserve for one year. The current staffing budget within the Capital Ambition Delivery Team is £949,000. The current budgeted drawdown from reserve stands at £110,000.	AC	184	0	190	374	General planning	Red- Amber	Green	Green	Finance, Modernisation and Performance
8	9	Business	Restructure the Accountancy Function A review of staffing structures and responsibilities in the section, enabling staff savings through a combination of vacant posts and voluntary redundancy together with the use of reserves in order to assist with the timing of the restructure. The current staffing budget for this area is £2.84 million.	D	209	0	150	359	Detailed plan	Red- Amber	Amber- Green	Green	Finance, Modernisation and Performance
9	0		Connect to Cardiff (C2C) - Channel Shift C2C management are exploring means of automating as many interactions as possible for customers. This improves the customer journey and hours of service availability, but can also significantly reduce demand on resources, allowing the release of contact centre staff. A planned drawdown from reserve for one year will assist with the timing of this shift. The current C2C staffing budget stands at £2.4 million.	х	250	0	50	300	Detailed plan	Red	Red- Amber	Amber- Green	Finance, Modernisation and Performance
9	1		Policy, Performance and Research restructure Reconfiguring three functional areas to ensure the best use of resources, and to enable more effective utilisation of skills. The current staffing budget for this area is £722,000.	К	204	0	0	204	General planning	Red- Amber	Green		Housing & Communities
9	2		Process efficiencies within Revenues and Council Tax Savings will be achieved through efficiencies within Revenues and Council Tax. This will include a range of measures, including staff savings which will be delivered through a combination of a reduction in vacant posts and voluntary redundancy. The current staffing budget for this area is £3.3 million.	E	174	0	0	174	General planning	Red- Amber	Red- Amber	Green	Finance, Modernisation and Performance

				1		Savi	ing						_
					Employee Costs	Other Spend	Income	2019/20		Risk A	nalysis		
N	o Directorate	Theme	Proposal	X Ref	£000	£000	£000	£000	Status	Residual	Achievabil	EIA	Cabinet Portfolio
9	3		Savings from reduction in Support Costs for Human Resources (HR) IT System Savings arising from planned reduction in support costs for HR IT systems. The costs associated with this were previously funded by post reductions in HR as required in the original business case model. The current budget for HR IT systems is £579,000.	R	0	169	0	169	Realised	Green	Green	Green	Finance, Modernisation and Performance
9.	esources	6	Human Resources (HR) IT System Move the Council's HR IT system on to the Council's private cloud platform. The current budget for HR IT systems is £579,000.	R	0	116	0	116	Realised	Green	Green	Green	Finance, Modernisation and Performance
9	es - Resol	ess Processes	Review of Human Resources Staffing Resource Restructure of Cardiff Works and Cardiff Academy under one new manager role resulting in the deletion of two posts through voluntary redundancy. An additional deletion of one post in HR First Contact Team through Voluntary Redundancy. The current staffing budget for these areas is £548,000.	S, V & ₩	113	0	0	113	Detailed plan	Red- Amber	Amber- Green	Green	Finance, Modernisation and Performance
9	Resource	Business	Deletion of vacant Enterprise Architecture Posts The new digital strategy for Cardiff refocuses the areas of work for the Enterprise Architecture Team and has identified the opportunity to delete two existing vacant posts. The current Enterprise Architecture staffing budget stands at £424,000.	AD	80	0	0	80	Detailed plan	Amber- Green	Green	Green	Finance, Modernisation and Performance
9			Restructure of Exchequer Support Function Further restructuring of the Exchequer Support function, to include a reduction of supervisory / management roles as well as a further reduction of administrative staff through a combination of vacant posts and voluntary redundancy. The current net budget for this area is £540,000.	A	120	0	(40)	80	General planning	Amber- Green	Amber- Green	Green	Finance, Modernisation and Performance
9	3		Restructure of Branding and Media teams Restructure of the Council's communications, media and branding function, to ensure the best possible use of resources. The current staffing budget for this area is £813,000.	J	76	0	0	76	Detailed plan	Green	Green	Amber- Green	Leader's Portfolio
9	Э		Reduction of Audit Resource The deletion of a Principal Auditor post through voluntary redundancy along with a reduction in hours worked. The current staffing budget for this area is £551,000.	С	62	0	0	62	Detailed plan	Amber- Green	Green	Green	Finance, Modernisation and Performance
10	0		Review the service delivery arrangements for risk management A review of the service delivery arrangements for corporate Risk Management has enabled the deletion of a vacant post. The current staffing budget for Information Governance is £846,000.	В	52	0	0	52	Detailed plan	Amber- Green	Amber- Green	Green	Finance, Modernisation and Performance
10	11		HR Organisational Development Restructure of management of HR Organisational Development team and deletion of HR Organisational Development Team leader post through voluntary redundancy. The current staffing budget for this area is £220,000.	U	52	0	0	52	Detailed plan	Green	Green	Green	Finance, Modernisation and Performance
10	2		Review of the Revenues Management Team Saving will be achieved through the deletion of one post from the management structure in the Revenues Section. The current staffing budget for this area is £3.3 million.	E	50	0	0	50	Detailed plan	Amber- Green	Amber- Green	Green	Finance, Modernisation and Performance
10	13	Processes	eProcurement Team - Staffing Review Review of staffing resource within the eProcurement team allows the deletion of the Development and Support Manager post through voluntary redundancy. The current eProcurement staffing budget stands at £252,000.	G	47	0	0	47	Realised	Green	Green	Green	Finance, Modernisation and Performance
10	⁴ Səyı	Business Proc	Revised funding arrangements for posts within HR People Services Saving will be achieved via a planned and prudent use of reserves over a two year period, allowing a reduction in base funding for posts. The current staffing budget in respect of HR is £9.455 million.	U	0	0	43	43	Detailed plan	Green	Amber- Green	Green	Finance, Modernisation and Performance
10	Resources	Bus	Contract Management Officer Funding of planned Contract Management Officer post from reserves for a two year period. The Contract Manager post will be funded in full by this arrangement.	G	0	0	37	37	Realised	Green	Green	Green	Finance, Modernisation and Performance
10			Relocation of Council's In-House Occupational Health Service Relocation of the Council's in-house Occupational Health Service from the current leased building at Nant Garw to a Council owned building. The current budget is £163,000.	S	0	23	0	23	Detailed plan	Amber- Green	Red- Amber	Amber- Green	Finance, Modernisation and Performance

		Saving								_			
					Employee Costs	Other Spend	Income	2019/20		Risk Ar	nalysis		
No	Directorate	Theme	Proposal	X Ref	£000	£000	£000	£000	Status	Residual	Achievabil ity	EIA	Cabinet Portfolio
107	soure	end	Reduction in external spend in Communications and Media Reduction in the Council's publicity campaign budget. The current budget for this area is £50,000.	J	0	44	0	44	Detailed plan	Amber- Green	Amber- Green	Green	Leader's Portfolio
108	Re	xternal Sp	Reduction to Third Sector Council infrastructure grant Reduction in direct grant to Cardiff's voluntary sector umbrella groups as part of a continuing development of a commissioning relationship between the Council and the sector. The current budget for this is £231,000.	к	0	40	0	40	Detailed plan	Amber- Green	Green	Amber- Green	Housing & Communities
109		iew of E	General reduction in external ICT spend This will be achieved through a review of the current ICT contract arrangements. The current ICT Holding Account supplies & services budget stands at £1.95 million.	Z	0	25	0	25	General planning	Green	Green	Green	Finance, Modernisation and Performance
110		Rev	Reduction in Special Projects Budget Reduction in budget available to fund projects within the Resources Directorate. The current budget for this area is £57,000.	F	0	25	0	25	Realised	Green	Green	Green	Finance, Modernisation and Performance
	Resources - Resources Total				1,673	442	772	2,887					
	Council Tota	I			4,878	15,976	(1,697)	19,157					

Mae'r dudalen hon yn wag yn fwriadol

Financial Pressures Summary 2019/20

No.	Pressures Title					
FP1	Education Other Than At School (EOTAS) Budget requirement for pupils being educated other than at school or in the City wide Pupil Referral Unit provision.					
FP2	Local Development Plan - Educational Implications To create the officer capacity necessary to properly plan for, consult upon, and manage the construction of additional schools arising from the Local Development Plan.					
тот	OTAL EDUCATION & LIFELONG LEARNING					
FP3	Older Persons & Accessible Homes Unit Developing an "Older Persons & Accessible Homes Unit" to: - Provide specialist housing advice for all older people, to help them better understand their housing options. - Ensure that high quality advice and information is available on the Council's websites, in Hubs and through information sessions and events. - Support people with disabilities to access adapted properties. - Actively promote Extra Care Housing as an alternative to residential care and as step down from hospital – raising awareness of the advantages with older people and professionals. The £150,000 will fund the five posts required for this unit.					
FP4	Implementation of the Support For Families Model A Cabinet report in October 2018 sought authorisation to create a Gateway for families as a first point of contact for information, advice and assistance. This new approach proposed the bringing together of common services that are both provided in-house and commissioned, to ensure that services are person-centred. It is anticipated that the join up of these services and being able to provide the right intervention at the right time will lead to a reduction in families reaching crisis and the number of new children being looked after. This comprehensive approach will also support the step-down of children from care.					
ΤΟΤΑ	L HOUSING & COMMUNITIES					
FP5	Create new additional workers at Ty Canna- Transitional Outreach Workers To recruit four Transitional Outreach Workers (Grade 5) at Ty Canna. These workers will specifically work with young people in the process of transitioning from Children's Services / Child and Adolescent Mental Health Services to Adult Mental Health Services. Four workers are needed to meet demand - two will work in the north and two in the south, though they would work flexibly across the city to meet demand as required. This structure will align with the Locality Model and the plans for two Community Mental Health Teams to replace the existing five.					
FP6	Extension of Adolescent Resource Centre (ARC) To provide funding for a team made up of 1 x Principal Social Worker (Grade 9), 1 x Senior Intervention Worker (Grade 6), 4 x Intervention Workers (Grade 5), 1 x Business Support Officer (Grade 4). The team will work with 50 families. This resource will be added to the existing infrastructure known as the ARC (Adolescent Resource Centre), which uses best practice approaches to support adolescents and their families to keep older children out of public care. These additional resources will allow this approach to be extended to younger children.					
FP7	Safe systems for lone workers To fund the ongoing monthly costs of 300 'Archie' devices (lone working devices), the purchase of which will be funded through the Financial Resilience Mechanism in 2019/20. It is estimated that potentially 1100 staff within Social Services work alone and this presents varying levels of risk, depending on their roles and the situations they are in. The 300 devices would be allocated to those staff assessed as having the highest levels of risk, to help safeguard employees working on the front line. The bid follows-on from a six month pilot of the Archie device during 2017/18, where 24 randomly selected members of staff across Childrens and Adults (various roles that were not necessarily the highest risk rated) tested and used the device. Those staff working on the front line and in particularly challenging situations found the device to be an effective safeguarding tool					

Value of Pressure	Risk Assessment					
2019/20 £000	Residual	EIA				
500	Red-Amber	Green				
104	Amber-Green	Green				
604						
150	Amber-Green	Amber-Green				
500	Red-Amber	Red-Amber				
650						
108	Red-Amber	Red				
335	Red-Amber	Green				
32	Green	Green				

Г

No.	Pressures Title					
FP8	Implement new Fostering Business Model This funding is required to allow the creation of a new structure that will incorporate the new specialist functions within the service. The current operating model of the Fostering Service and the reduced number of Council Carers available means the Council is spending an increasing amount on child placements. This is not sustainable, so investment and change is needed in order to facilitate a significant reduction in costs of child placements and to create the best life experience for children and young people being looked after. The Fostering Service Review Project aims to develop an effective business model for the Fostering Service in Cardiff. This will focus on three key aspects of the service: • The marketing of the Service and the recruitment of Foster Carers • The support provided to Foster Carers once they have been approved • The need to reduce the cost of Fostering to the Council The project will be delivered initially in three phases, run concurrently: 1. The development of the Fostering Services Offer for the support and development of Foster Carers 3. A review of the current Fostering Services structure to support the implementation and delivery of the new business model.					
FP9	Potential Cost Implications of Supported Living Tender in 2019 The Directorate has in place a sustainable supported living service model where providers deliver services which meet the outcomes of individuals as set out in their support plans, offering individuals more choice, control and independence in their lives. This model was introduced in August 2015, with the award of contracts for the provision of Personal Domiciliary Care Supported Living Services contracts and the Housing Related Support Supported Living Services commenced on 1 August 2015. In line with contract extension clauses, these arrangements have been extended until end of September 2019. New contracts will be introduced from October 2019. This funding is a contingent sum to be used in the event that the new contract costs are higher than current.					
FP10	Increased capacity for information governance activity related to disclosures in care proceedings To create two additional Information Request Case Officers, two case management system licences and ICT equipment to undertake redaction as a proof of concept. There is a Memorandum of Understanding between Information Governance and Social Services which considers service volumes and compliance on a monthly basis. The increase in activity of disclosures plus the need to identify a resource for rolling disclosures has resulted in the need for these additional posts.					
тоти	AL SOCIAL SERVICES					
тот	AL PEOPLE & COMMUNITIES					
FP11	City Centre Public Realm improvements - including Central Square (no S278/commuted sums etc) Maintenance of the City Centre with its prestige walking zones and shopping areas requires special consideration. The use of high quality paving materials and street furniture in this location means its maintenance costs are not comparable to other areas of the city.					
FP12	Maintenance and operation of new hostile vehicle mitigation bollards Ongoing maintenance and operation resource to manage bollards during retail delivery window each day.					
FP13	Street Scene - Cleansing growth due to night time economy & increase in food outlets (2-10pm shift) To create an additional cleansing team with working hours of 2-10pm to cover areas such as Roath, Cathays & Canton. This would support cleansing & enforcement activities outside of "normal" working hours in areas of significant nightime activity. There has been an increased amount of waste deposited in or alongside litter bins & this new team would alleviate the pressure on cleansing teams, particularly in these high footfall areas.					
FP14	Street Scene - Increased recycling costs Achieve recycling target - £250k The Council has to meet statutory recycling targets, therefore to achieve annual increases in performance more tonnage is required to be recycled. The recycling target will increase from 58% to 64% in 2019/20.					

2019/20 £000	Residual	EIA				
300	Red-Amber	Amber-Green				
500	Red	Amber-Green				
64	Red-Amber	Green				
1,339						
1,989						
120	Red-Amber	Amber-Green				
50	Red	Green				
100	Red-Amber	Green				
704	Red	Green				

No.	Pressures Title
FP15	Street Scene - City Wide Roll Out of Separate Glass Collections To support the city wide rollout of separate glass recycling collections (domestic) from September 2019, to protect against future market changes and reduce the risk of failing statutory recycling targets.
FP16	Fleet - Additional lease cost of existing fleet Increase in lease costs of replacement vehicles and plant due to previous rental agreements expiring.
FP17	Additional Learning Needs (ALN) Transport New routes resulting from additional "revolving door" and for children with autism.
тоти	AL PLANNING, TRANSPORT & ENVIRONMENT
FP18	Legal Services - Increase in demand for Children's Safeguarding Work The number and complexity of children's safeguarding cases have continued to increase. This is an issue across the UK not just in Cardiff and Wales. Because of this the external legal fees budget is projected to overspend this financial year. While there will always be a need to use barristers for some cases because of capacity or the skills needed, it is more cost effective to employ additional legal staff (one lawyer, one legal assistant and one admin assistant (total £131,000)), as well as making additional budget provision for external legal fees (£220,000) where necessary.
тоти	AL GOVERNANCE & LEGAL SERVICES
FP19	Council Tax Premiums and Growth Additional staff required to implement Council Tax Premiums and increasing workloads (two Grade 4) due to significant property growth each year.
FP20	Deployment of Virtual Assistant Technologies (Supporting the Digital Agenda) This project aims to modernise customer contact (internal and external) through the implementation of tools to automate transactional services which fall under the over- arching concept of the 'virtual assistant'. The tools and technologies proposed will produce an automated, conversational response at the first point of customer contact, using artificial intelligence to guide transactions. The £150,000 reflects the licensing costs and additional staff resource associated with the project.
тоти	AL RESOURCES
тоти	AL

2019/20 £000	Residual	EIA
163	Red-Amber	Green
200	Red	Green
310	Red	Red-Amber
1,647		
351	Red	Red
351		
54	Red-Amber	Green
150	Red	Amber-Green
204		
4,795		

Mae'r dudalen hon yn wag yn fwriadol

Capital Resources 2019/20 - 2023/24

	<u>2019/20</u> £000	Indicative <u>2020/21</u> £000	Indicative <u>2021/22</u> £000	Indicative <u>2022/23</u> £000	Indicative <u>2023/24</u> £000	<u>Total</u> £000
General Fund						
WG Unhypothecated Supported Borrowing	(8,566)	(8,566)	(8,566)	(8,566)	(8,566)	(42,830)
WG General Capital Grant	(5,212)	(5,212)	(5,212)	(5,212)	(5,212)	(26,060)
WG General Capital Grant - Additional Allocation 2018/19 - 2020/21	(2,569)	(3,300)	(3,200)	(500)	0	(9,569)
Additional Borrowing to cover estimated slippage from 2018/19	(10,803)	0	0	0	0	(10,803)
Additional Borrowing to balance existing Capital Programme	(12,486)	(17,087)	(15,106)	(6,622)	(2,911)	(54,212)
Additional Borrowing - Invest to save/earn schemes to be repaid from revenue savings/income or directorate budgets	(16,257)	(19,695)	(36,988)	(24,190)	(3,011)	(100,141)
Earmarked Capital Receipts	(1,816)	(2,380)	0	(15,000)	0	(19,196)
Non Earmarked Capital Receipts	(3,000)	(11,500)	(13,000)	(7,000)	(1,000)	(35,500)
Direct Revenue Financing	(210)	(210)	(210)	(210)	(210)	(1,050)
Parking and Enforcement - Earmarked Reserve	(1,035)	(1,447)	(1,195)	(1,090)	(1,060)	(5,827)
Other Earmarked Reserves	(445)	(130)	(285)	(338)	(140)	(1,338)
External funding estimates and contributions	(36,772)	(42,610)	(88,039)	(50,998)	(3,550)	(221,969)
Total General Fund	(99,171)	(112,137)	(171,801)	(119,726)	(25,660)	(528,495)
Public Housing Resources (HRA)						
Major Repairs Allowance WG Grant	(9,500)	(9,500)	(9,500)	(9,500)	(9,500)	(47,500)
Additional Borrowing	(27,565)	(46,880)	(59,750)	(52,000)	(34,950)	(221,145)
Direct Revenue Financing	(6,400)	(3,900)	(3,400)	(3,400)	(3,400)	(20,500)
External funding estimates and contributions	(1,620)	(1,130)	(5,300)	(2,000)	(3,700)	(13,750)
Capital Receipts - Dwelling and land sales	(2,300)	(3,100)	(1,800)	(1,850)	(2,800)	(11,850)
Total Public Housing	(47,385)	(64,510)	(79,750)	(68,750)	(54,350)	(314,745)
Total Capital Programme Resources Required	(146,556)	(176,647)	(251,551)	(188,476)	(80,010)	(843,240)

Mae'r dudalen hon yn wag yn fwriadol

	<u>ceneral r una capital r rogramme</u>		<u>2019/20</u>	Indicative	Indicative	Indicative	Indicative	
			Including Slippage	<u>2020/21</u>	<u>2021/22</u>	<u>2022/23</u>	<u>2023/24</u>	Total
			£000	£000	£000	£000	£000	£000
	Annual Sums Expenditure							
1	Disabled Adaptations Grants (see also Public Housing)	To provide adaptations and internal modifications to allow the recipient to live independently within their own home.	3,800	3,800	3,800	3,800	3,800	19,000
2	Owner Occupier Costs - Housing Regeneration	A coordinated approach to improving the city's oldest and worst condition housing stock including energy efficiency. Also to fund owner occupier costs of improvements to housing and boundary	480	140	140	140	140	1,040
3	Alleygating	To prevent anti-social behaviour with other benefits such as reduced street cleansing and highway maintenance costs.	95	50	50	50	50	295
4	Neighbourhood Renewal Schemes (NRS)	Local regeneration schemes based on ward member priorities.	310	310	550	300	0	1,470
5	Schools Property Asset Renewal	To address the condition of the schools property stock within the Council in accordance with directorate Asset Management Plans and priority works arising from surveys, health and safety and Additional Learning Needs Strategy.	8,802	8,802	8,302	5,388	2,815	34,109
6	Schools Suitability and Sufficiency	To cater for increasing accessibility issues in schools, to address rising pupil numbers and works required that are not part of the 21st Century Schools programme.	979	1,040	1,040	1,040	1,040	5,139
7	Highway Carriageway Reconstruction	Programme to address structural failure beyond routine repairs.	400	400	400	100	0	1,300
8	Carriageway Investment	Road resurfacing - Priorities based on annual engineering inspections.	3,965	2,450	2,750	1,450	1,350	11,965
9	Footway Investment	Footway resurfacing including implementation of dropped kerbs - Priorities based on annual engineering inspections.	1,035	1,035	1,135	670	470	4,345
10	Footway Improvements around Highway Trees	To address the condition of tree roots and tree pits on footways.	125	125	125	125	125	625
11	Street Lighting Renewals	To replace and install new street lighting columns including renewal of electrical cabling	705	570	470	500	270	2,515
12	Highway Structures including Bridges	The strengthening or replacement of sub standard bridges, culverts and other highways structures following principal inspection reports.	1,350	1,200	1,100	900	750	5,300
13	Bus Corridor Improvements	Bus corridor improvements with a focus on securing match funding.	170	80	250	335	335	1,170
14	Road Safety Schemes	Local network improvements including junction and pedestrian safety improvements, with a focus on securing match funding.	335	335	335	335	335	1,675
15	Telematics / Butetown Tunnel	Transportation infrastructure improvements including CCTV systems.	135	135	135	135	330	870
16	Transport Grant Match Funding	Match funding for Council bids to Welsh Government for transport schemes.	488	375	375	375	375	1,988
17	Strategic Cycle Network Development	Implementation and match funding of the cycling strategy as prioritised in the integrated network map. Installation of cycle parking and network improvements.	800	800	800	400	400	3,200
18	Materials Recycling Facility	To establish a planned regime for upgrades to minimise downtime at the Materials Recycling Facility.	45	45	45	45	45	225
19	Materials Recycling Facility and Household Waste Recycling Sites	Fire suppressant system and other safety improvements at waste management facilities, including skip renewal and retaining wall replacement.	800	200	100	100	0	1,200

			2019/20	Indicative	Indicative	Indicative	Indicative	
			Including Slippage	<u>2020/21</u>	<u>2021/22</u>	<u>2022/23</u>	<u>2023/24</u>	<u>Total</u>
			£000	£000	£000	£000	£000	£000
20	Non Schools Property Asset Renewal	To address the condition of the non-schools property stock within the Council in accordance with directorate Asset Management Plans and priority works.	2,355	2,355	2,355	1,855	1,355	10,275
21	Parks Infrastructure	To improve existing parks infrastructure e.g. allotments, hard surfaces, sports fields, park utilities and outdoor leisure facilities.	200	140	140	140	140	760
22	Play Equipment	Replacement of existing play equipment in parks.	290	290	190	90	90	950
23	ICT Refresh	To replace failing / non compliant hardware.	420	400	400	400	400	2,020
24	Contingency	To address unforeseen pressures in the Capital Programme that arise in year that cannot be managed within existing resources.	200	200	200	200	200	1,000
	TOTAL ANNUAL SUMS		28,284	25,277	25,187	18,873	14,815	112,436

I	Ongoing Schemes / Amendments	to Ongoing Schemes						
2	25 Domestic Abuse Multi Agency Hub	Development of a facility for victims of violence, domestic abuse and sexual violence.	1,100	0	0	0	0	1,100
- 2	26 Travellers Site Expansion	Land acquisition to expand the number of pitches at Shirenewton - Subject to successful grant award.	450	0	0	0	0	450
2	27 Butetown Pavilion / Creative Hub	Create a new hub in order to offer an increased range of services.	747	0	0	0	0	747
2	28 City Centre Youth Hub	Improve existing facilities in the City Centre to create a multi agency youth hub.	546	0	0	0	0	546
2	29 Community Shopping Centre Regeneration	To complete schemes at Clare Road / Penarth Road and Maelfa.	200	0	0	0	0	200
3	30 Targeted Regeneration Investment Programme	Match funding towards a three year programme for the region - Subject to successful grant award.	330	900	0	0	0	1,230
3	31 Whitchurch High School DDA & Suitability Works	DDA adaptation works to the school to allow for progression of pupils and to determine longer term Council wide approach to ensuring a permanent solution to accessibility for disabled pupils and condition of facilities.	1,322	0	0	0	0	1,322
3	32 21st Century Schools - Band A	This represents the remaining 21st century schools Band A expenditure to be funded by capital receipts.	700	0	0	0	0	700
3	33 21st Century Schools - Band B	Part of the Council's match funding towards expenditure funded by Welsh Government Grant. £25m of this is assumed to be from the proceeds of asset sales, with the balance being additional invest to save borrowing.	0	10,000	10,000	5,000	0	25,000
3	34 Schools Safeguarding: Secure Lobbies and Fencing Upgrade	To manage safeguarding within existing schools asset renewal budgets. Work to manage visitors, including; perimeter fencing, keypad access control, CCTV, security personnel and 'air lock' systems.	100	0	0	0	0	100
3	35 Schools Kitchen Upgrades	To upgrade kitchen facilities. Work required includes; emergency lighting, ventilation, removal of asbestos, reconfiguration of walls and installation of new electronics.	200	0	0	0	0	200
3	36 Western Transport Bus Interchange	To create a public transport interchange in the west of the City as part of the redevelopment of the former household waste recycling centre.	0	1,400	0	0	0	1,400
3	37 Bus Corridor Improvements	Bus corridor improvements to be approved in line with an agreed governance process from Parking Enforcement income.	335	307	85	0	0	727
3	38 Bute East Dock Crane	To address health and safety issues, subject to detailed consideration of options and cost	25	0	0	0	0	25
3	39 City Centre and Key Links Transport Improvements	Design and implementation of priority transport and air quality schemes in the City Centre. Wood Street and Castle Street subject to successful grant award.	1,150	0	0	0	0	1,150

	t		2019/20	Indicative	Indicative	Indicative	Indicative	
			Including	2020/21	2021/22	2022/23	2023/24	Total
			Slippage £000	£000	£000	£000	£000	£000
40	Llanrumney Public Transport / Cycling Link via Cardiff East Park &	To design a public transport and cycling link - Subject to successful grant award.	50	0	0	0	0	50
41	Cycling Infrastructure (Priority Cycle Routes) - Active Travel	Additional funding to provide a network of safe connected routes for cyclists to facilitate a significant shift from private car to cycling, improving road safety and reducing congestion.	1,500	2,500	1,500	0	0	5,500
42	Coastal Erosion / Flood risk	A scheme to manage flood and erosion risk at the estuary of the Rhymney River, including protection of landfill material, key road infrastructure and the Rover Way Travellers Site - Subject to design, estimates of total cost and successful WG grant award.	240	550	1,420	0	0	2,210
43	New Northern Household Recycling and Service Centre	To explore options and any required land acquisition for a new Household Waste Recycling Centre to meet predicted growth in the north of the city and deliver new Reuse Centre facilities in partnership with the third sector.	200	200	1,475	1,450	0	3,325
44	Bereavement Strategy	Improvement of facilities at Thornhill Crematorium and other bereavement infrastructure funded by earmarked reserve.	445	110	265	130	140	1,090
45	Flood Risk Prevention	Completion of works to prevent water flows from parks and open spaces onto adjacent land causing flooding.	17	0	0	0	0	17
46	Roath Park District Area	Utilise earmarked capital receipt towards structural works to Roath Dam and schemes to improve financial sustainability of the park and outbuildings.	550	250	0	0	0	800
47	St David's Hall & New Theatre	Funding towards priority one works.	324	0	0	0	0	324
48	Economic Development Initiatives	Completion of Central Square public realm and other initiatives funded by capital receipts and contributions towards works.	435	0	0	0	0	435
49	Community Asset Transfer	To allow essential capital improvement works to buildings which local community groups are looking to take over from the Council. Maximum individual award of £25k.	123	0	0	0	0	123
50	Cardiff Indoor Market Restoration	Invest in the fabric of the building to improve appearance, tackle known structural issues and enhance its commercial attractiveness - Subject to successful grant award.	50	20	20	608	0	698
51	Cardiff Capital Region City Deal	Council commitment of £28.4m over a number of years towards the £120m Investment Fund - Profile based on March 2018 five year business plan.	2,149	1,198	1,887	1,887	3,084	10,205
52	Modernising ICT to Improve Business Processes	Investment in corporate technology projects allowing the Council to make business process improvements and so improve service delivery.	1,050	900	625	0	0	2,575
53	Children's Services Accommodation Strategy	Proceeds from disposal of 150 Thornhill Road ring-fenced for schemes which provide direct benefit to children.	251	0	0	0	0	251
	TOTAL ONGOING SCHEMES		14,589	18,335	17,277	9,075	3,224	62,500

		-	2019/20 Including Slippage £000	Indicative <u>2020/21</u> £000	Indicative 2021/22 £000	Indicative <u>2022/23</u> £000	Indicative <u>2023/24</u> £000	<u>Total</u> £000
	New Capital Schemes/Annual Su							
54	Disabled Adaptations Grant	To meet demand identified for grant. Further years to be reviewed following a proposed report to Cabinet during 2019/20 of the impact of adaptations expenditure on other expenditure budgets. This will include impact of WG policy on demand.	853	0	0	0	0	853
55	Glass Recycling Full Roll-out	Expansion of the separate glass collection service city wide, subject to satisfactory performance of the existing trial.	800	0	0	0	0	800
56	Millennium Walkway	To replace the timber surface of the Millennium Walkway, which is coming to the end of its expected lifespan, with new timber or alternative materials. The walkway provides a link between Wood Street and Cowbridge Road East, along with access and egress for the Principality Stadium.	250	1,000	1,000	0	0	2,250
57	Road Safety 20 Miles Per Hour Zones	Implementation of 20mph zones to be approved in line with an agreed governance process from Parking Enforcement income.	190	190	190	190	190	950
58	Electric Vehicle Charging Points	To support electric vehicle charge points around the city to be approved in line with an agreed governance process from Parking Enforcement income.	310	100	70	50	20	550
59	City Centre Transport Scheme Design	Match funding to support Welsh Government grant bids for Transport Improvement Areas identified in the city centre. Design work to include Eastside (Dumfries Place / Station Terrace), North Link (Castle Street / Boulevard de Nantes) and South Link (St Mary Street / Callaghan Square).	300	300	0	0	0	600
60	Cycling - Primary Routes	Upgrading of existing routes and development of new routes which link into the Superhighway corridors to create a comprehensive and continuous network of high quality cycling routes across the city.	200	850	850	850	850	3,600
61	Roath Park Dam	Works are deemed required as part of the Reservoir Act 1975 following an inspection report and requirements of Natural Resources Wales. Cost is subject to option appraisal, detailed design of recommended option and impact on other features of this Grade 1 listed Historic Park.	0	0	2,200	500	0	2,700
62	Economic Development Initatives	Enabling investment in respect of economic development initatives.	366	2,000	0	0	0	2,366
63	Former Virgin Active Centre / Tennis Centre	Investment to allow for the restructure of leases and secure a long term use for this site in Ocean Way. Further investment is required and discussions are to take place with potential partners. Investment will only take place if a parcel of land on the site can be disposed to meet the cost of any works.	0	500	0	0	0	500
64	Chapter Arts Centre	Investment to support development of Chapter by creating an extension to rear of the existing Chapter building. Capital receipt from disposal of Medicentre in 2014 to be used to pay for expenditure.	0	1,280	0	0	0	1,280
65	Indoor Arena	Subject to due diligence, business case, valuation and financial appraisal. Council contribution in the form of identified capital receipts towards costs of constructing an indoor arena.	0	0	0	15,000	0	15,000
	TOTAL NEW SCHEMES / ADDITIC	DNAL ANNUAL SUMS	3,269	6,220	4,310	16,590	1,060	31,449

			2019/20 Including Slippage	Indicative 2020/21	Indicative 2021/22	Indicative 2022/23	Indicative 2023/24	Total
			£000	£000	£000	£000	£000	£000
		ontributions (subject to approval of bids)						
66	Targeted Regeneration Investment Programme (WG)	In principle support for the delivery of a creative hub in Butetown which will open up opportunities for skills and pathways into the creative sector for young people.	697	0	0	0	0	697
67	Enable Grant (WG)	Support for independent living.	430	0	0	0	0	430
68	21st Century Schools Band B (WG)	Welsh Government Band B grant funding for a variety of schemes to improve school facilities and infrastructure in Cardiff - Subject to approval of individual business cases.	10,880	35,798	81,766	50,998	3,550	182,992
	Reducing Infant Class Sizes (WG)	To create the necessary additional space required to deliver the foundation phase in reduced infant size classes.	2,445	80	0	0	0	2,525
	Welsh Medium Education Capital Grant (WG)	To support capital investments that will facilitate growth in Welsh medium education and use of the Welsh language.	310	2,000	1,500	0	0	3,810
	Public Highways Refurbishment Grant (WG)	To support highway refurbishment.	1,723	1,723	0	0	0	3,446
72	Safe Routes in Communities (WG)	Welsh Government grant funding bid for accessibility and safety improvements to encourage walking and cycling in communities.	267	0	0	0	0	267
73	Road Safety Grant (WG)	Welsh Government grant funding bid towards measures that secure road safety casualty reduction.	522	0	0	0	0	522
74	Local Transport Fund (WG)	Welsh Government grant funding bid to develop integrated, effective, accessible, affordable and sustainable transport systems.	10,852	0	0	0	0	10,852
75	Active Travel Fund (WG)	Welsh Government grant funding bid to increase levels of active travel to improve health and well- being , air quality , connect communities and improve active travel access to employment, education, key services, destinations and public transport.	3,549	0	0	0	0	3,549
76	Flood Risk Management Programme (WG)	Initial grant towards design costs to manage flood and coastal erosion. Any implementation works are subject to confirmation of cost estimates, risks and financial grant award from Welsh Government.	720	0	0	0	0	720
77	National Heritage Lottery Fund - Parc Cefn Onn	Provide a range of access improvements for users that want to be able to take advantage of this Grade 2 listed historic park.	334	0	0	0	0	334
78	Landfill Communities Fund - Flatholm Jetty	Replacement of the boat jetty at Flat Holm Island.	385	0	0	0	0	385
9	National Heritage Lottery Fund - Flat Holm	Walk Through Time project, in partnership with RSPB Cymru and the Flat Holm Society, seeks to breathe new life into the Bristol Channel to preserve its heritage, protect its rich wildlife and attract more visitors.	152	0	0	0	0	152
80	Harbour Authority (WG)	Approved asset renewal programme.	145	0	0	0	0	145
81	Planning Gain (S106) and other contributions	Various schemes such as improvements to open space, transportation, public realm and community facilities.	3,361	3,009	4,773	0	0	11,143
	TOTAL SCHEMES FUNDED BY G	RANTS AND CONTRIBUTIONS (SUBJECT TO APPROVAL OF BIDS)	36,772	42,610	88,039	50,998	3,550	221,969

	General Fund Capital Programme		2019/20	Indicative	Indicative	Indicative	Indicative	
			Including	2020/21	2021/22	2022/23	2023/24	<u>Total</u>
			Slippage £000	£000	£000	£000	£000	£000
	Additional borrowing undertaken by	the Council to be repaid from revenue savings/income (Invest to Save - Subject to Business Case)						
	Existing Schemes							
	21st Century Schools - Band B	Strategic investment programme for priority schools including land acquisition, funded by additional borrowing.	4,210	7,905	34,060	22,236	1,982	70,393
	Leisure Centres - Alternative Service Delivery (ADM)	Balance of commitment to make prudential borrowing available to be repaid as part of the procurement exercise for leisure facilities.	965	0	0	0	0	965
84	Loan to Cardiff City Transport Services Limited	Subject to due diligence and Cabinet approval, a debenture loan for investment in vehicles.	0	2,000	0	0	0	2,000
85	New Cemetery Cardiff North	Increase burial provision in the north of the City.	750	2,185	0	0	0	2,935
86	Energy - Salix	Installation of a range of energy efficiency measures (mainly LED lighting replacements) in a range of Council schools and other buildings.	500	500	500	500	0	2,000
87	Energy - REFIT Buildings	To develop options under the Refit framework to recommend a range of energy efficiency measures on a whole building perspective. The contractor guarantees energy savings from the work that it is undertaking over a given period, allowing initial investment to be repaid.	1,220	500	500	500	0	2,720
88	Lamby Way Solar Farm	Working with WG and local partnerships to deliver a solar farm facility on the former landfill site at Lamby Way. Costs of a larger facility to be met by an additional allocation in 2019/20.	3,810	0	0	0	0	3,810
89	Invest to Save - Annual Bid Allocation	Capital schemes developed during the year that can pay back the original investment of the scheme either through income generation or savings within a short period of time.	500	500	500	500	500	2,500
90	New Invest to Save Bids							
91	Moving Traffic Offences (MTO) and Pay & Display Expansion	Planned investment in MTO Traffic Cameras for phase 5 in addition to attended parking enforcement cameras, a camera enforcement car and pay & display machines for limited waiting	745	0	0	0	0	745
92	Residential Street lighting to LED	Roll out of a wider LED residential street lighting project resulting in reduction in carbon emissions and improved lighting, following the successful pilot in Radyr.	2,000	4,550	0	0	0	6,550
93	Cardiff Heat Network - Phase 1	To create infrastructure to support a district heat network supplied by Viridor Energy Recovery Facility. The Outline Business Case, approved by Cabinet on the 19th April 2018, investment subject to a final business case and external funding approvals.	0	1,555	1,428	454	529	3,966
94	Lamby Way Solar Farm Expanded scheme	Further investment in the opportunity to provide a direct energy supply to a neighbouring organisation improving the current Solar Farm viability and enabling a larger 7.5MW solar farm. Additional investment on top of that approved in 2018/19.	1,417	0	0	0	0	1,417
95	Implementation of Security Technology	Upgrades to alarm systems and remote CCTV monitoring at the entrance of Brindley/Coleridge Road.	140	0	0	0	0	140
	TOTAL INVEST TO SAVE		16,257	19,695	36,988	24,190	3,011	100,141
	TOTAL GENERAL FUND		99,171	112,137	171,801	119,726	25,660	528,495

			2019/20 Including Slippage	Indicative 2020/21	Indicative 2021/22	Indicative 2022/23	Indicative 2023/24	<u>Total</u>
			£000	£000	£000	£000	£000	£000
	Public Housing Capital Programm	e (HRA)						
96		Environmental works including defensible space, demolition, conversion and road/footpath realignment; energy efficiency schemes; improvements to flats, garages, gullies and open spaces.	3,250	2,750	2,750	2,750	2,750	14,250
97	External and Internal Improvements to Buildings	Improvements include central heating, fencing, roofing, high rise cladding, door entry systems, kitchens and bathrooms, CCTV and improvements to sheltered housing.	13,550	15,650	10,750	10,700	10,450	61,100
98	New Build and Acquisitions	Develop or acquire new housing and land in order to increase the level of affordable housing.	27,685	43,360	63,500	52,550	38,400	225,495
99	Disabled Facilities Service	Adaptations and associated improvements to the homes of disabled persons.	2,900	2,750	2,750	2,750	2,750	13,900
	TOTAL PUBLIC HOUSING		47,385	64,510	79,750	68,750	54,350	314,745

TOTAL CAPITAL PROGRAMME EXPENDITURE	146,556	176,647	251,551	188,476	80,010	843,240
-------------------------------------	---------	---------	---------	---------	--------	---------

Mae'r dudalen hon yn wag yn fwriadol

EMPLOYEE IMPLICATIONS OF BUDGET

				All figures are expressed in terms of full time equivalent posts					
Ref	Impact on posts	Savings Title	Voluntary Redundancy	Vacant	Retirement/ Flexi Retirement	Redeploy	твс	New Post	TOTAL FTE's
Economic Development									
3	DELETE	Cardiff Castle - Income / Staff Rationalisation	(1.00)						(1.00)
4	CREATE	Pest Control - Exploring opportunities for expanding markets						1.00	1.00
7	DELETE	New Theatre (Employee Implications to be confirmed)							0.00
9	DELETE	Review of Facilities Management Staffing Resource	(3.00)				(3.00)		(6.00)
10	DELETE	Corporate Landlord - Review of Security Costs					(4.00)		(4.00)
12	DELETE	Revised and restructured model for Economic Development		(1.00)					(1.00)
13	DELETE	Corporate Landlord Model - Cleaning of operational buildings					(2.00)		(2.00)
14	I DELETE	Revised and restructured model for the Tourism service and reduction in Tourism budget		(1.00)					(1.00)
15	DELETE	City Centre Management - Remove Subsidy	(2.15)			(.85)			(3.00)
16	DELETE	Review of Venues & Catering Staffing Resource	(1.00)						(1.00)
18	DELETE	Reduced Subsidisation of Events					(1.00)		(1.00)
Economic De	evelopment Net Po	sition	(7.15)	(2.00)	0.00	(.85)	(10.00)	1.00	(19.00)
Education									
FP2	CREATE	Local Development Plan - Educational Implications						2.00	2.00
Education N	ducation Net Position				0.00	0.00	0.00	2.00	2.00

Ref	Impact on posts	Savings Title	Voluntary Redundancy	Vacant	Retirement/ Flexi Retirement	Redeploy	твс	New Post	TOTAL FTE's
Housing & Co	mmunities								
27	DELETE	Community Wellbeing Hubs implementation	(5.00)	(8.00)				6.00	(7.00)
28	DELETE	Review of Benefits Service in line with rollout of Universal Credit		(4.00)					(4.00)
30	DELETE	Deletion of an Into Work Advisor Post		(1.00)					(1.00)
32	DELETE	Review of the Day Opportunities Team within Independent Living Services		(5.60)				3.70	(1.90)
FP3	CREATE	Older Persons & Accessible Homes Unit						5.00	5.00
Housing & Co	mmunities Net Po	osition	(5.00)	(18.60)	0.00	0.00	0.00	14.70	(8.90)
Social Service	<u>s</u>		•			·			
FP5	CREATE	Create new additional workers at Ty Canna- Transitional Outreach Workers						4.00	4.00
FP6	CREATE	Extension of Adolescent Resource Centre (ARC)						7.00	7.00
FP10	CREATE	Increased capacity for information governance activity related to disclosures in care proceedings						2.00	2.00
Social Service	s Net Position		0.00	0.00	0.00	0.00	0.00	13.00	13.00
Planning, Tra	nsport & Environr	nent	•			·			
45	CREATE	Clamping and Removal of Nuisance Vehicles						2.00	2.00
46	CREATE	Delivery of approval body for Sustainable Drainage						3.00	3.00
49	CREATE	Improved income from Developments						1.00	1.00
54	CREATE	Cardiff Dogs Home						1.00	1.00
60	DELETE	Neighbourhood Services - Service Redesign	(2.00)	(3.00)			(1.00)		(6.00)
61	DELETE	Recycling & Waste Management Services - Review of Staffing Resource	(.50)				(3.50)		(4.00)
62	DELETE	Reshaping Highways Operations	(3.00)						(3.00)
64	DELETE	Restructure of Transport Teams		(1.00)			(1.00)		(2.00)
66	DELETE	Review of Active Travel plans for Cardiff		(2.82)					(2.82)
67	DELETE	Service Management & Support - Team Restructure	(1.00)		(.28)				(1.28)
70	DELETE	Planning - Deletion of Vacant Post		(1.00)					(1.00)
FP13	CREATE	Street Scene - Cleansing Growth						3.00	3.00
FP15	CREATE	Street Scene - City Wide Roll out Glass Collection						14.84	14.84
Planning, Tra	nsport & Environr	(6.50)	(7.82)	(.28)	0.00	(5.50)	24.84	4.74	

Ref	Impact on posts	Savings Title	Voluntary Redundancy	Vacant	Retirement/ Flexi Retirement	Redeploy	твс	New Post	TOTAL FTE's
Governance	Governance and Legal Services								
76	DELETE	Review of Legal Services Staffing Resource	(1.80)		(.20)				(2.00)
FP18	CREATE	Legal Services - Increase in demand for Children's Safeguarding Work						3.00	3.00
Governance	and Legal Services	Net Position	(1.80)	0.00	(.20)	0.00	0.00	3.00	1.00
Resources									,
86	DELETE	Capital Ambition Delivery Team		(4.00)			(6.00)		(10.00)
87	DELETE	Restructure of the Accountancy Function	(4.00)	(1.00)					(5.00)
88	DELETE	Connect to Cardiff (C2C) - Channel Shift	(3.00)	(2.00)			(6.50)		(11.50)
89	DELETE	Policy, Performance and Research restructure		(1.00)			(3.80)		(4.80)
90	DELETE	Process efficiencies within Revenues and Council Tax	(.50)	(1.50)			(3.00)		(5.00)
93	DELETE	Review of Human Resources Staffing Resource	(3.00)					1.00	(2.00)
95	DELETE	Deletion of vacant Enterprise Architecture Posts		(2.00)					(2.00)
96	DELETE	Restructure of Exchequer Support Function	(3.00)	(1.00)					(4.00)
97	DELETE	Restructure of Branding and Media teams	(1.00)	(6.00)				4.00	(3.00)
98	DELETE	Reduction of Audit Resource	(1.00)	(.40)					(1.40)
99	DELETE	Review the service delivery arrangements for risk management		(1.00)					(1.00)
100	DELETE	HR Organisational Development	(1.00)						(1.00)
101	DELETE	Review of the Revenues Management Team	(1.00)						(1.00)
102	DELETE	eProcurement Team - Staffing Review	(1.00)						(1.00)
FP19	CREATE	Council Tax Premiums and Growth						2.00	2.00
FP20	CREATE	Deployment of Virtual Assistant Technologies (Supporting the Digital Agenda)						3.00	3.00
Resources Ne	esources Net Position			(19.90)	0.00	0.00	(19.30)	10.00	(47.70)
Totals			(38.95)	(48.32)	(.48)	(.85)	(34.80)	68.54	(54.86)

Note that where savings proposals are part year and have a staff implication, this appendix identifies the head count implication in the year saving commences.

Mae'r dudalen hon yn wag yn fwriadol

CARDIFF COUNCIL: FEES AND CHARGES 2019/20

No	Income Source	Current Charge	Proposed Price Change	% Change	Effective Date	Comment
NU.	Economic Development	Current Charge	Proposed Price Change	76 Change	Lifective Date	Comment
	Charges in respect to filming in the City					
	Charges in respect to filming in the City	£150.00 - £250.00	Nil	Nil	1 April 2019	No proposed increase
-	Workshop Rents	1130.00 1230.00			1 April 2015	The proposed increase
2	Workshop Rents		See Comment		1 April 2019	Subject to condition of lease. Rents reviewed on a commercial basis.
	Land and Building Rents					
3	Land and Building Rents		See Comment		1 April 2019	Subject to condition of lease.
	Business Development					
4	Loan Administration Fee - one off payment	£250.00	Nil	Nil	1 April 2019	No proposed increase. Currently no lending being undertaken. If this
5	Equity Administration - one off payment	£1,000.00				were to change, the fees would be subject to review
	Venues					
	Commercial Catering	Various	See Comment	2%	1 April 2019	The proposed increase is 2% on catering charges
	Norwegian Church					
	Wedding Package based on 60 guests - 5pm till midnight	£4,500.00				
	Grieg Room hire – day hire	£400.00				
	Day Delegate Rate (minimum numbers 20)	£40.00	Nil	Nil	1 April 2019	No proposed increase
	Grieg Room – Evening Hire - 7pm until midnight	£600.00	-			
	Concert hire – 7.30-9.30pm	£360.00	-1 1			
	Cardiff Castle		- I			
12	Cardiff Castle Gift Shop	Various				
13	Castle Key	£6.50	Nil	Nil	1 April 2019	No proposed increase
14	Cardiff Castle Tours	£3.35	£0.15	4.48%		The proposed new charge is £3.50
15	Castle Banquet	£46.50	£3.00	6.45%		The proposed new charge is £49.50
16	Castle Room Hire	£625.00	£25.00	4%		The proposed new charge is £650.00
	City Hall / Mansion House					
	Assembly Room Hire					The proposed new charges are:
17	• Mon to Fri (6 hours)	£1,800.00	£50.00	2.78%		• Mon to Fri (6 hours) £1,850.00
	Weekends, Evenings & Bank Holidays (6 hours)	£2,450.00	£50.00	2.04%		• Weekends, Evenings & Bank Holidays (6 hours) £2,500.00
	Marble Hall Hire					The proposed new charges are:
18	Mon to Fri (6 hours)	£1,600.00	£50.00	3.13%		• Mon to Fri (6 hours) £1,650.00
	 Weekends, Evenings & Bank Holidays (6 hours) 	£1,600.00	£50.00	3.13%		• Weekends, Evenings & Bank Holidays (6 hours) £1,650.00
	Lower Hall Hire					
19	• Mon to Fri (6 hours)	£1,100.00	Nil	Nil		No proposed increase
	Weekends, Evenings & Bank Holidays (6 hours)	£1,750.00	Nil	Nil		No proposed increase
	Ferrier Hall Hire				1 April 2019	The proposed new charges are:
20	• Mon to Fri (4 hours)	£380.00	Nil	Nil	p 2025	 Mon to Fri (4 hours) - No proposed increase
	Weekends, Evenings & Bank Holidays (4 hours)	£590.00	£10.00	1.69%	-	Weekends, Evenings & Bank Holidays (4 hours) £600.00
	Council Chamber Hire					The proposed new charges are:
21	• Mon to Fri (4 hours)	£300.00	£25.00	8.33%		• Mon to Fri (4 hours) £325.00
	Weekends, Evenings & Bank Holidays (4 hours)	£500.00	Nil	Nil		Weekends, Evenings & Bank Holidays (4 hours) - No proposed
	Syndicate Rooms Hire				1	increase
	Mon - Fri (Full Day)	£420.00	Nil	Nil		No proposed increase
	Weekends, Evenings & Bank Holidays (4 hours)	£360.00	Nil	Nil		No proposed increase
23	All City Hall Room Hire - Discounted for Registered Charities	30%	See Com			This is the discount available to registered charities
	Mansion House Hire					
24	• 4 hour session	£550.00	Nil	Nil	1.4. 1.2010	No proposed increase
	Evening 6 hour session	£1,050.00	Nil	Nil	1 April 2019	No proposed increase
25	Mansion House Hire Charges - discount for registered charities	20%	See Com			This is the discount available to registered charities

No.	Income Source	Current Charge	Proposed Price Change	% Change	Effective Date	Comment
	Cardiff Caravan & Camping Park Charges		- reposed i nee endige	/s change		
	Pitches (Other than during events) per night					The proposed new charges are:
	Maximum 2 Adults or Family (2 adults, 2 children)					Maximum 2 Adults or Family (2 adults, 2 children)
	- With electric	£30.00	£2.00	6.67%		- With electric £32.00
26	- Without electric	£27.00	£1.00	3.7%		- Without electric £28.00
	Single Occupancy					Single Occupancy
	- With electric	£25.00	£2.00	8%	1 August 2019	- With electric £27.00
	- Without electric	£22.00	£2.00	9.09%	17/06030 2013	- Without electric £24.00
	• Hiker	£15.00	£5.00	33 33%		• Hiker £20 00
	Pitches (During events) per night					
27	Maximum 2 Adults or Family (2 adults, 2 children)					
21	- With electric	£40.00	Nil	Nil		No proposed increase
	- Without electric	£35.00	Nil	Nil		No proposed increase
	Additional Person charge per night					
28	• Child	£4.00	Nil	Nil		No proposed increase
20	• Adult	£10.00	Nil	Nil		No proposed increase
	Adult (Events)	£15.00	Nil	Nil		No proposed increase
29	Extra Vehicles	£10.00	Nil	Nil		No proposed increase
	Calor Gas					The proposed new charges are:
	Propane					• Propane
	- 3.9kg bottle	£17.30	£2.70	15.61%		- 3.9kg bottle £20.00
	- 6.0kg bottle	£20.40	£2.35	11.52%	1 April 2019	- 6.0kg bottle £22.75
30	- 13.0kg bottle	£26.00	£11.00	42.31%		- 13.0kg bottle £37.00
	Butane	120.00	111.00	42.51/0		•
		647.00	62.62	20.440/		• Butane
	- 4.5kg bottle	£17.90	£3.60	20.11%		- 4.5kg bottle £21.50
	- 7.0 kg bottle	£22.85	£4.15	18.16%		- 7.0 kg bottle £27.00
	- 15.0kg hottle Tokens	£36.60	£2.40	6 56%	-	- 15 Nkg hottle £39 NN
31	• Washer	£3.00	Nil	Nil		No proposed increase
51	• Dryer	£2.00	Nil	Nil		No proposed increase
	Cardiff Story Museum	£2.00		INII		
	Corporate hire of Cardiff Story Museum galleries for events outside					
32	normal operating hours (4 hours)	£900.00				
	Corporate hire of Cardiff Story Museum Learning Suite for events within					
33	normal operating hours	£360.00				
	Corporate hire of Cardiff Story Museum Learning Suite for events					
34		£500.00				
	outside normal operating hours (4 hours)		Nil	Nil	1 April 2019	No proposed increase
35	Exhibition previews outside of museum opening hours and serving	£200.00	INII	INII	1 April 2019	no proposed increase
	alcohol.					
36	Use of Learning Suite and equipment for school groups, local heritage	£75.00				
	and community organisations within normal opening hours					
37	Use of Learning Suite and equipment for school groups, local heritage	£220.00				
57	and community organisations outside normal opening hours (4 hours)	1220.00				
38	Use of Learning Suite for non local heritage / community organisations	£180.00				
	within normal opening hours.					No proposed instance
39	Use of Learning rooms for non local heritage / community organisations	£300.00				No proposed increase
10	outside normal opening hours (4 hours)	Variana fram CZO				
40	Talks by Museum Professional Staff - per hour	Various - from £70				
		Range from £1.00 per				No proposed increase.
41	Museum formal education / school visits	pupil to £4.50 per pupil				Formal education and school packages are tailored according to the
		and / or £25.00 to	Nil	Nil	1 April 2019	teacher's requirements.
		£80.00 per led session.				

No.	Income Source	Current Charge	Proposed Price Change	% Change	Effective Date	Comment
42	Children's birthday parties	Various - from £75.00				
	Left Luggage facility					
	Small lockers	£5.00				N
43	Medium lockers	£8.00				No proposed increase
	Large lockers	£10.00				
	Overnight 24 hours	£20.00				
	Events - Park & Ride/Parking					·
	Major Event Park & Ride					
44	Pre Book	£8.00	Nil	Nil	1 April 2019	No proposed increase
	• On Day	£10.00				
	City Centre Parking					
45	Pre Book	£12.00	Nil	Nil		No proposed increase
	• On Day	£15.00			4.4. 11.0040	
46	Mini buses & Coaches	£20.00	£5.00	25%	1 April 2019	The proposed new charge is £25.00
47	Parking (small local events)	Various from £3.00	N.11	A.11		N
48	City Centre Parking (small local events)	£10.00	Nil	Nil		No proposed increase
	County Hall Venue Hire					·
	1 x committee room/council chamber					
49	Weekday (4 hours)	£206.00				
	Weekday (6 hours)	£360.00				
	1 x committee room including kitchen					
50	Weekday (6 hours)	£625.00				
	Weekend (6 hours)	£845.00				
	2 x committee rooms including kitchen					
51	Weekday (6 hours)	£985.00	Nil	Nil		No proposed increase
	Weekend (6 hours)	£1,400.00	INII	INII	1 April 2019	No proposed increase
	3 x committee rooms including kitchen				1 April 2019	
52	Weekday (6 hours)	£1,345.00				
52	Weekend (6 hours)	£1,850.00				
	Weekend (6 hours) including Staff Canteen	£2,375.00				
53	Staff Canteen	£350.00				
54	Bank holiday rate	Additional £500.00				
55	Car Park Hire -Exclusive use x 586 spaces	£2,344.00				
56	Car Park Hire - per Space	£4.00	£1.00	25%		The proposed new charge is £5.00
57	Room Hire - Discounted for Registered Charities	10%	See Cor	mment		This is the discount available to registered charities

No.	Income Source	Current Charge	Proposed Price Change	% Change	Effective Date	Comment
	Parks		1			
	Allotments (Per Annum) - Full Price					
	Category A per pitch	£12.57				
	Category B per pitch	£12.19				
58	Category C per pitch	£11.71				
	• Chalet	£119.14				
	Brick cubicle	£119.14 £27.39	Nil	Nil	1 April 2019	No proposed increase
	Allotments (Per Annum) - Concession	127.59				
	Category A per pitch	£6.29				
59	Category B per pitch	£6.09				
	Category C per pitch	£5.86				
	Chalet	£59.57				
	Parks Outdoor	LJ3.J7				
	Roath Park					
60	Duck or Fish food	£0.60 (£1.00 both)				
	Postcards	£0.50 (£2.50 Pack of 6)				
		£2.00 - £26.00	1			
61	Roath Park Conservatory	depending on type and				
	'	size of group				
62	Roath Park Conservatory - School/Group Booking Fees	£4.00	Nil	Nil	1 April 2019	No proposed increase
	Bowls - buy back of maintenance of Greens - annual charge	£6,300.00	1			
	Pavilions	,	1			
64	Half Day	£38.10				
	• Full Day	£57.00				
65	Football Pitch & Changing Facilities	£55.00	1			
	Football Pitch only	£44.00				
	Rugby Pitch & Changing Facilities	£75.00	1			
	Rugby pitch only	£60.00	1			
	Cricket Pitch & Changing Facilities	£66.00	1			
70	Cricket - Pitch only	£55.00				
71	Baseball Pitch & Changing Facilities	£66.00	Nil	NII	1.4 mmil 2010	
72	Baseball - Pitch only	£55.00	NII	Nil	1 April 2019	No proposed increase
73	Training area & changing facilities	£30.00				
74	3G Pitch - Gold/Silver Accredited - per hour	£66.00	1			
75	3G pitch - Bronze/Standard Accredited - per hour	£66.00				
76	3G pitch - Non Accredited - per hour	£66.00				
77	3G pitch - Off Peak - per hour	£40.00				
	Channel View					
	All Weather pitch outside 3G Peak times	£66.00				
	All Weather pitch outside 3G Off Peak	£40.00				
	3G Outside Off peak and weekends	£30.00	Nil	Nil		No proposed increase
	3G Outside Peak	£35.00	-			
	3G Inside Off peak and weekends	£40.00				
	3G Inside Peak times	£45.00			1 April 2019	
	Upper Activity area (per hour)	£27.00	£3.00	11.11%		The proposed new charge is £30.00
	Committee Room / Crèche (per hour) off peak	£13.00	£1.00	7.69%	-	The proposed new charge is £14.00
	Committee Room / Crèche (per hour) Peak	£24.00	£1.00	4.17%	-	The proposed new charge is £25.00
	Meeting Room 3 (Peak times per hour)	£22.50	Nil	Nil	-	No proposed increase
	Children's party	£99.00	£26.00	26.26%	-	The proposed new charge is £125.00
	Adult Activities 1hr	£5.60	£0.40	7.14%		The proposed new charge is £6.00
	Spin / TRX / Kettlebells/Boxmaster	£6.40				
	School Holiday - Children's activities	£3.60			1.4	
92	Junior Activities	£3.60	Nil	Nil	1 April 2019	No proposed increase

No.	Income Source	Current Charge	Proposed Price Change	% Change	Effective Date	Comment
	Soft Play	£3.00				
	50 + (access to gym, specific classes at off peak times)	£3.60	-			
	Cardiff Riding School	20100				
95	Spectator	£0.50				
	Competition Entry - Pony Club/Riding Club members discounted	£12.50	-			
	Competition Entry - non members	£15.00	-			
	Work Livery 6 hrs per week (Horse worked)	£110.00	-			
	Work Livery 9 hrs per week (Horse worked)	£89.00	-			
	Work Livery 12 hrs per week (Horse Worked)	£60.00	-			
	1 night livery	£27.50	-			
	Certificate	£3.50	-			
	Child Disability 1hr pony lesson	£18.00	-			
	Stable Management 1 hr Private	£40.00	-			
	Stable Management 1 hr group	£11.00	-			
106	Stable Management 1 hr long term (yr fee)	£42.00	-			
	Uni 1 hr group lesson	£22.50				
	Course 1 hr group lesson	£22.50				
	1/2 hr Private up to 2 persons	£30.00				
	1/2 hr Private up to 3 persons	£22.00	-			
	1 hour Private up to 2 persons	£42.00				
	1 hour Private up to 3 persons	£40.00				
	Hire of Hats	£2.50				
114	1/2 hr group weekday lesson	£14.00				
115	1/2 hr group weekend lesson	£15.50	-			
	1 hr group weekday lesson	£22.50	I	• • •		
117	1 hr group weekend lesson	£23.50	Nil	Nil	1 April 2019	No proposed increase
118	Pony Club Day (extended lesson)	£44.00				
119	Pony Club Stable Management (1hr)	£11.00				
120	Pony Club 1/2 hr group	£14.00				
121	Pony Club 1 hr group	£22.50	7			
122	Stable Management 1.5 hours	£16.50				
123	Riding Club 1.5 hours	£16.50				
124	Riding Club 1hr Ride+ 1 SM	£35.00				
125	Riding Club Day	£44.00				
126	Assisted Livery	£80.00				
127	Full Livery Care Only	£155.00				
128	Loan of Pony (2 x 1/2hr sessions plus SM per week)	£22.50				
	Manure (per bag)	£1.00				
	Christmas Show Entry	£7.50				
	Adult Gloves	£7.00				
	Child Gloves	£4.00				
	Plain Whip	£8.00				
	Schooling Whip	£13.00				
	Holiday Club	£6.00				
	Pony Ride (Sat/Sun)	£7.00				
	Party	£230.00				
	DIY Livery (per week)	£66.00				
	Snr Pony Club	£31.00	Nil	Nil	1 April 2019	No proposed increase
140	Pony Club 1hr Ride+ 1 Stable Management	£35.50	NII	NII	1 April 2013	
	Canton Community Hall					
	Parents & Tots	£3.00				
	Parents & Tots (MaxActive)	£1.50				
143	Parents & Tots (Extra Child)	£2.00				

No. Income Source

Tudalen 130

144 Little Tiddlers/Ti a Fi	£3.00				
145 Photocopying	£0.20				
146 Circuits	£5.40				
147 Boxacise	£5.40				
148 Pilates	£5.40				
149 Adult Archery	£5.60				
150 Adult Max Active Fitness	£2.70				
151 Junior Archery	£3.50				
152 Junior Football	£2.50	Nil	Nil	1 April 2019	No proposed increase
153 Junior Streetgames	£1.50				
154 Junior Pool Club	£2.00				
155 Junior Holiday Activities	£2.70				
156 Friday Parties	£125.00				
157 Weekend Parties	£150.00				
158 Badminton Court Booking	£12.10				
159 Table Tennis	£4.70				
160 Whole main Hall	£39.00				
160 Whole main Hall 161 Function Room	£39.00 £13.50				
162 Committee Room	£13.00				
163 Multi Use Games Area (Off Peak)	£25.00				
164 Multi Use Games Area (Peak)	£42.00	Nil	Nil	1 April 2019	No proposed increase
165 Active Card Membership	£20.00				
Sailing Centre					
166 Windsurfing - 2 day - Adult	£185.00	£5.00	2.7%	_	The proposed new charge is £190.00
167 Windsurfing - 2 day -Youth	£130.00	£5.00	3.85%	_	The proposed new charge is £135.00
168 Multi Activity - 2 day -Youth	£130.00	£5.00	3.85%		The proposed new charge is £135.00
169 Supervised Sailing & Windsurfing (3 hour session)	£23.00	£1.00	4.35%		The proposed new charge is £24.00
170 Supervised Sailing & Windsurfing - 5 x 3hr Sessions	£110.00	£5.00	4.55%		The proposed new charge is £115.00
171 Supervised Sailing & Windsurfing - 10 x 3hr Sessions	£210.00	£5.00	2.38%		The proposed new charge is £215.00
Youth Sailing Courses					The proposed new charges are:
• 2 day	£130.00	£5.00	3.85%		• 2 day £135.00
172 • 3 day	£180.00	£5.00	2.78%		• 3 day £185.00
• 6 week	£200.00	£5.00	2.5%		• 6 week £205.00
• 10 week	£320.00	£10.00	3.13%	1 April 2019	• 10 week £330.00
After Schools club	£130.00	£5.00	3.85%		After Schools club £135.00
173 Youth Sailing Taster 1/2 day	£32.00	£1.00	3.13%		The proposed new charge is £33.00
174 Scout Sailing Taster 1/2 day	£18.00	£0.50	2.78%	_	The proposed new charge is £18.50
175 Sailing Schools Group	£11.00 per pupil	£0.50	4.55%		The proposed new charge is £11.50 per pupil
176 Adult Level 1: 2 day	£185.00	£5.00	2.7%		The proposed new charge is £190.00
177 Adult Level 2: 2 day	£185.00	£5.00	2.7%		The proposed new charge is £190.00
178 Adult Advanced: 2 day	£185.00	£5.00	2.7%		The proposed new charge is £190.00
179 Adult Level 1: 6 week	£275.00	£10.00	3.64%		The proposed new charge is £285.00
180 Adult Level 2: 6 week	£275.00	£10.00	3.64%		The proposed new charge is £285.00
181 Adult Advanced: 6 week	£275.00	£10.00	3.64%		The proposed new charge is £285.00
182 Adult Sailing Taster 1/2 day	£47.00	£1.00	2.13%		The proposed new charge is £48.00
Corporate Sailing Taster	2	21.00			The proposed new charges are:
183 • Half Day	£92.50	£2.50	2.7%		Half Day £95.00
,				1 April 2019	,
Full Day Sailing (Windowfing	£185.00	£5.00	2.7%		• Full Day £190.00
Sailing/Windsurfing	6425.00	65.00	40/		The proposed new charges are:
184 • Half Day	£125.00	£5.00	4%		• Half Day £130.00
Full Day Sailing Contro (Dewarboot & Share based)	£250.00	£10.00	4%		• Full Day £260.00
Sailing Centre (Powerboat & Shore based)	C125.00	CE 00	40/		The proposed new shares is (120.00
185 Powerboat Level 1	£125.00	£5.00	4%		The proposed new charge is £130.00

% Change

Effective Date

Comment

Proposed Price Change

Current Charge

No.	Income Source	Current Charge	Proposed Price Change	% Change	Effective Date	Comment
	Powerboat Level 2	£240.00	£5.00	2.08%	Encetive bate	The proposed new charge is £245.00
	Powerboat Safety Boat	£240.00	£5.00	2.08%	-	The proposed new charge is £245.00
	Powerboat Intermediate	£270.00	£5.00	1.85%		The proposed new charge is £275.00
	Powerboat Advanced	£290.00	£5.00	1.72%	1 April 2019	The proposed new charge is £275.00
	Private Tuition - Powerboat	£250.00	£5.00	2%	-	The proposed new charge is £255.00
	Royal Yachting Association (RYA) First Aid	£95.00			-	
	Royal Yachting Association (RYA) VHF/DSC	£95.00	Nil	Nil		No proposed increase
152	Activity Adventure Program Cardiff Bay Water Activity Centre	155.00				
193	Archery session (1.5 hours)	£25.00				
	Archery course (4 x 1.5 hours)	£75.00	Nil	Nil	1 April 2019	No proposed increase
134	Fishing	175.00				
	Fishing Licences - Day					The proposed new charges are:
	Junior	£4.50	£0.10	2.22%		 Junior £4.60
195	Concession	£5.00	Nil	2.22% Nil	1 April 2019	Concession - No proposed increase
	Adult Fishing Licences - Annual	£8.50	£0.30	3.53%		Adult <u>f8.80</u> The proposed new charges are:
	Junior	£24.00	£1.00	4.17%		Junior £25.00
196	Concession	£24.00 £33.00	Nil	4.17% Nil	1 April 2019	
						Concession - No proposed increase
	Adult Slipway Fees and Charges	£49.00	£1.00	2.04%		• Adult £50.00
197	Single occupancy launch	£5.00				
	Multi occupancy launch	£14.00	-			
	Sail boat launch	£14.00	Nil	Nil	1 April 2019	No proposed increase
	Motor boat launch	£14.00	-	TNII	1 April 2015	ho proposed increase
	Boat Launch - Season Tickets per metre	£26.00	-			
201	Rowing	120.00			_	
202	Level 1 Blades Junior (4 x 2.5 hours)	£65.00	£5.00	7.69%		The proposed new charge is £70.00
	Level 1 Blades Adult (3 x 2.5 hours)	£75.00	£5.00	6.67%	-	The proposed new charge is £80.00
	Level 2 Blades Junior (4 x 1.5 hours)	£60.00	15.00	0.0770	-	
	Level 2 Blades Adult (3 x 2 hours)	£70.00	-			
	Private Tuition (1.5 hours)	£35.00	-		1 April 2019	
	Recreational Rowing - per hour	£5.00	Nil	Nil		No proposed increase
	Ergo Room Junior - per hour	£3.00	-			
	Ergo Room Adult - per hour	£3.00	-			
	Cardiff International White Water					
210	White Water Rafting Peak	£55.00				
	White Water Rafting Off Peak	£50.00				
	Friday Evening White Water Rafting	£45.00				
	Sat & Sunday WWC Park & Play	£12.50	Nil	Nil	1 April 2019	No proposed increase
	Retained Water Pool Park & Play	£6.00				
	Stadium Raft Guide Award Training	£70.00				
	Adult/Kids 6 week Retained Water Pool course	£90.00	Nil	Nil		No proposed increase
	Adult/Kids 6 week White Water Course course	£110.00	£10.00	9.09%		The proposed new charge is £120.00
	1 Day Paddle course	£85.00	Nil	Nil		No proposed increase
	Adult 1 year membership	£320.00	£30.00	9.38%		The proposed new charge is £350.00
	Adult 6 month P&P membership	£190.00				
	Multi Activity half day non school	£25.00				
	Hydro speed Peak	£55.00				
	Hydro speed off peak	£50.00				
	Hot Dog peak	£55.00	Nil	Nil		No proposed increase
	Hot Dog Off Peak	£50.00			1.4 mil 2010	
	Paddle Party (Now a 90 minute session)	£12.50			1 April 2019	
	Youth Annual Membership	£170.00				

No.	Income Source	Current Charge	Proposed Price Change	% Change	Effective Date	Comment
228	School 2 Hour Session (6 Week Block)	£5.00	£1.00	20%		The proposed new charge is £6.00
229	SUP Ladies Only	£80.00	Nil	Nil		No proposed increase
230	SUP Taster	£25.00	£5.00	20%		The proposed new charge is £30.00
231	Paddle School	£150.00				
	Surf School	£120.00	1			
233	1-2-1 Coaching (White Water & Flat Water)	£35.00	Nil	Nil		No proposed increase
	Multi Activity Week	£190.00	1			
235	Air Trail	£10.00	1			
	Harbour - Car Parking					
	Car parking fees - Havannah Street					The proposed new charges are:
	• 1 hour	£1.90	£0.20	10.53%		• 1 hour £2.10
	• 2 hours	£3.10	£0.30	9.68%		• 2 hours £3.40
	• 3 hours	£3.70	£0.40	10.81%		• 3 hours £4.10
	• 4 hours	£4.60	£0.50	10.87%		• 4 hours £5.10
	• 5 hours	£5.50	£0.60	10.91%		• 5 hours £6.10
236	• 6 hours	£7.20	£1.40	19.44%		• 6 hours £8.60
	• 7 hours	£7.80	£1.60	20.51%		• 7 hours £9.40
	• 8 hours	£8.40	£1.60	19.05%		• 8 hours £10.00
	• 9 hours	£9.00	£1.80	20%		• 9 hours £10.80
					1.4. 12040	
	• 10 hours	£9.60	£1.90	19.79%	1 April 2019	• 10 hours £11.50
	• 11 hours	£12.00	£2.40	20%		• 11 hours £14.40
	Barrage Car Park			1/302		The proposed new charges are:
	• 1 hour	£2.00	£0.20	10%		• 1 hour £2.20
	• 2 hours	£3.00	£0.30	10%		• 2 hours £3.30
	• 3 hours	£4.00	£0.40	10%		• 3 hours £4.40
237	• 4 hours	£5.00	£0.50	10%		• 4 hours £5.50
	• 5 hours	£6.50	£0.70	10.77%		• 5 hours £7.20
	• 6 hours	£8.00	£1.60	20%		• 6 hours £9.60
	• 7 hours	£9.50	£1.90	20%		• 7 hours £11.40
	8 hours	£9.30	£2.20	20%		• 7 Hours £11.40
	Harbour - Navigation & Mooring					
238	Navigation Fee - per metre	£24.40	£0.78	3.2%		The proposed new charge is £25.18. Yacht clubs and marinas are entitled to 60% discount under the Barrage Act.
239	Permission to Moor - per metre	£16.62	£0.53	3.19%	1 April 2019	The proposed new charge is £17.15. Yacht clubs and marinas are entitled to 60% discount under the Barrage Act.
240	Provision of Mooring	£95.05	Nil	Nil		No proposed increase
241	Commercial operator's licence	£176.00 plus £0.10 per passenger carried	£5.00	2.84%	1 April 2019	The proposed new charge is £181.00 plus £0.10 per passenger carried
242	Use of Harbour Authority landing stages.	£403.65	£6.35	1.57%		The proposed new charge is £410.00
243	Short stay moorings - Inner Harbour- per hour	£1.00	Nil	Nil		No proposed increase
	Education and Lifelong Learning					
	Schools' Catering					
_	School Meals - per meal					
244	• Primary	£2.50	Nil	Nil	1 April 2019	No proposed increase
244	Secondary	£2.95	INII	INII	1 April 2019	no proposed increase
	Adults	£3.00 (£3.60 inc VAT)				
	Music Service					
	Music Service Charges per hour					
245	Maintained Schools	£38.00 - £40.00				
	Non Maintained Schools	£41.00				
246	Music Service Ensemble Fees	£51.00 - £62.00	Nil	Nil	1 April 2019	No proposed increase

No	Income Source	Current Charge	Proposed Price Change	% Change	Effective Date	Comment
140.	Music Service Choir Fees	current charge	Troposed Trice change	70 Change	Enective Date	connicht
247	Primary	£39.00				
247	Secondary	£45.00				
	Secondary Music Service Advanced Percussion Fees	145.00				
2/18	Primary	£45.00	Nil	Nil	1 April 2019	No proposed increase
240	,	£51.50	INII	INII	1 April 2019	
	Secondary Storey Arms	151.50				
	Storey Arms					The proposed new charges range from:
249	Cardiff LA schools	£80.00 to £322.00	£4.00 to £16.00	4.97% - 5%		Cardiff LA schools £84.00 to £338.00
2.13	Other schools	£145.00 to £341.00	£7.00 to £17.00	4.83% - 4.99%		• Other schools £152.00 to £358.00
250	UWIC Level 1 2 day Team Building (per head)	£155.00	£5.00	3.23%	-	The proposed new charge is £160.00
	Mountain Leader Award Training (6 day) adult training	£446.00	£14.00	3.14%	1 September 2019	The proposed new charge is £460.00
	2 day non-residential National Governing Body (NGB) award – adult					
252	training	£164.00	£6.00	3.66%		The proposed new charge is £170.00
	1 day National Governing Body (NGB) award assessment – adult					
253	training	£189.00	£10.00	5.29%		The proposed new charge is £199.00
	Housing & Communities					
	Gypsy & Traveller Sites					
	Gypsy Sites - Rent - per pitch - per week					The proposed new charges are:
254	Rover Way	£72.54	£1.52	£74.06	1 April 2019	• Rover Way £74.06
	Shirenewton	£80.51	£1.69	£82.20	1 April 2019	Shirenewton £82.20
255	Gypsy Sites - Estate Maintenance - per pitch - per week	£5.48	Nil	Nil		No proposed increase
	Disabled Facilities Services					
256	6% admin costs on Home Improvement Loans	6%				
257	Disabled Facility Crant Income	£900.00 or 15%	Nil	Nil	1 April 2019	No proposed increase
237	Disabled Facility Grant Income	whichever the greater				
	Libraries/Hubs					
	Late return penalty charge					
	• Non-children's book per day (capped at £10.00)	£0.25				
258	• Spoken word per day (capped at £10.00)	£0.45	Nil	Nil	1 April 2019	No proposed increase
250	Music recording per week	£0.65	INII	INII	1 April 2019	No proposed increase
	DVD, video or CD ROM per week	£2.60				
	Children's DVD or video per week	£1.50				
	Loan charge					
	• Spoken word - 3 weeks	£1.70				
259	Music recording per week	£0.65				
	• DVD, video or CD ROM per week	£2.60				
	Children's DVD or video per week	£1.50				
	PC printouts					
260	• A4	£0.25				
	• A3	£0.45				
	Photocopies					
200	• B/W (A4/A3)	£0.15				
261	• Colour		Nil	Nil	1 April 2019	No proposed increase
	- A4	£1.10				
262	- A3	£1.60				
262	Reservations for stock from outside Cardiff (interlibrary loans)	£10.20				
262	Replacement card	c2 50				
203	• Adult	£2.50				
	• Child	£0.60 20% of all sales and				
264	Gallery/Exhibitions - commission from exhibition sales					
		orders				

No	Income Source	Current Charge	Proposed Price Change	% Change	Effective Date	Comment
NO.		Current Charge	Froposed Frice Change	∕₀ change		Comment
265	Hubs room hire • Private	600 00				
205		£20.00				
	Charity / Community Group Libraries/Hubs - Local Studies Dept	£10.00				
266	Research fee - per hour	£16.00				
	Scanned or digital images fee - per item	£3.10	-			
207		15.10	-			
	Photocopies by staff	co 25				
268	• B/W (A4/A3)	£0.25				
200	• Colour		Nil	Nil	1 April 2019	No proposed increase
	- A4	£2.10	INII	INII	1 April 2019	no proposed increase
	- A3 Reproduction	£3.10	-			
260	Individual/not for profit	£11.00				
205	Commercial organisation	£26.00				
270	Document filming	£20.30				
270	Libraries/Hubs - Central Library	120.30				
	Meeting Room 4 Hire					
	Per Hour	£50.50				
271	Half Day	£202.00				
	• Full Day	£404.00				
	Per Hour for Charities/Community groups	£20.60				
	Creative Suite Hire	120.00				
	Per Hour	£60.60				
272	• Half Day	£252.50	Nil	Nil	1 April 2019	No proposed increase
	• Full Day	£505.00				
	Per Hour for Charities/Community groups	£20.60				
	ICT Suite Hire	L20.00				
273	a Half Dav	£202.00				
2/3	• Full Day	£404.00				
	Per Hour for Charities/Community groups	£20.60				
	Central Library Fax service					
	• UK - A4	£1.10				
274	• Europe - A4	£2.10	Nil	Nil	1 April 2019	No proposed increase
	• Worldwide - A4	£4.10				
	Incoming	£1.10				
	Adult Community Learning					
	Category A (Full Fee) - hourly course fee	£5.35	£0.20	3.74%		The proposed new charge is £5.55
276	Category B (State Pension or FT Student)	£3.95	£0.15	3.8%		The proposed new charge is £4.10
277	Disability Inclusion in Community Education (DICE) courses - (Learning	£4.00	£0.10	2.5%	1 April 2019	The proposed new charge is £4.10
270	for Life Programme) - hourly charge	£12.00	£0.50	4.170/	-	
278	Severn Road Adult Centre (Room hire per hour)	£12.00	±0.50	4.17%		The proposed new charge is £12.50
	Adult Community Learning - Llanover Hall					The surgest of some shores and
	Theatre hire per hour	626.00	61.00	50/		The proposed new charges are:
270	Commercial rate	£20.00	£1.00	5%		Commercial rate £21.00
2/9	• Weekend rate	£25.00	£1.00	4%	1 April 2019	• Weekend rate £26.00
	Charity/Community group rate	£16.67	£0.33	1.98%		Charity/Community group rate £17.00
280	Rehearsal / Research Green Room hire per hour	£15.00 £12.00	£0.50 £0.50	<u> </u>		Rehearsal / Research £15.50 The proposed new charge is £12.50
280	Pottery Room hire per hour	L12.00	10.50	4.17/0		
281	Without materials/firing	£15.00	£0.50	3.33%		The proposed new charges are: • Without materials/firing £15.50
201	With materials/firing	£15.00 £20.00	£0.50	2.5%		Without materials/firing £15.50 With materials/firing £20.50
282	• With materials/firing Meeting Room hire per hour	£20.00 £12.50	£0.50 £0.50	<u> </u>		• With materials/Tiring £20.50 The proposed new charge is £13.00
	Multi Arts Room hire per hour	£12.50	£0.50	4%		The proposed new charge is £13.00
205	mart arts Room mile per nour	L12.30	10.30	470		

No.	Income Source	Current Charge	Proposed Price Change	% Change	Effective Date	Comment
	Life Drawing Room hire per hour	£15.00	£0.50	3.33%		The proposed new charge is £15.50
	Computer Room hire per hour	£10.00	£0.50	5%	1 April 2019	The proposed new charge is £10.50
	Fashion Room hire per hour	£10.00	£0.50	5%		The proposed new charge is £10.50
	Photography Room hire per hour	£10.00	£0.50	5%	-	The proposed new charge is £10.50
	Arts/Craft classes - per term	£51.50	£1.50	2.91%	-	The proposed new charge is £53.00
	Pottery classes (includes materials & firing) - per term	£72.00	£2.00	2.78%	-	The proposed new charge is £74.00
	Youth Drama (3 hour class)	£72.00	£2.00	2.78%	-	The proposed new charge is £74.00
250	Planning, Transport & Environment		22:00	21/0/0		
	Bereavement & Registration Services					
291	Cremation	£560.00	£80.00	14.29%		The proposed new charge is £640.00
	Burial	£660.00	£100.00	15.15%	-	The proposed new charge is £760.00
	Grave purchase	£720.00	£90.00	12.5%	-	The proposed new charge is £810.00
	Cremated Remains Burial	£255.00	£25.00	9.8%	-	The proposed new charge is £280.00
	Cremated Remains Purchase	£305.00	£25.00	8.2%	-	The proposed new charge is £330.00
	Memorial Income	Various	Various	3% - 6%	-	The proposed increase is between 3% and 6%
	Registration Ceremony - Small Marriage Room	£135.00	£15.00	11.11%		The proposed new charge is £150.00
	Registration Ceremony - St Dwynwen's Room - (Friday)	£135.00	£40.00	29.63%		The proposed new charge is £175.00
255	Registration Ceremony - St David's Room		2.0.00	20.0070		The proposed new charges are:
	Monday - Thursday	£237.50	£17.50	7.37%	1 April 2019	• Monday - Thursday £255.00
299	• Friday	£237.50	£57.50	24.21%		• Friday £295.00
	,		£35.00	12.07%		,
	Weekends Registration Ceremony - Approved Premises	£290.00	£35.00	12.07%	-	Weekends £325.00 The proposed new charges are:
	Monday - Thursday	£390.00	£20.00	5.13%		Monday - Thursday £410.00
300	Friday	£390.00	£60.00	15.38%		• Friday £450.00
500						,
	• Weekends	£490.00	£20.00	4.08%		• Weekends £510.00
301	Bank Holidays Webcast of Ceremony	£500.00 £75.00	£50.00 Nil	<u> </u>	-	Bank Holidavs £550.00 No proposed increase
	DVD of Ceremony	£75.00		1111		
	Webcast and DVD of Ceremony	£100.00	1			
	Audio recording of ceremony	£55.00	1			
	Registry Office Ceremony	£46.00	Nil	Nil		No proposed increase
	Notice Fee	£35.00				
	Notice Fee (Immigration/Referrals)	£47.00	1			
	Citizenship ceremonies	£80.00	1			
	Private Citizenship ceremonies	£125.00	£25.00	20%	1 April 2019	The proposed new charge is £150.00
	Photos for Citizenship Ceremonies		New Charge - See Comment	2070		New charge for 2019/20. The proposed charge is £10.00
	Certificate	£10.00				
	Copy Certificates - Priority Service (same day)	£10.00				
	Copy Certificates - Priority Service (within 1 hour)	£20.00				
	Registrars Certificate	£4.00	Nil	Nil		No proposed increase
	Copy Certificates Standard service	£7.00				
	Registrars Fees to Attend Church	£90.00				
	Dogs Home					
317	Dogs Home - Puppies Rehoming	£160.00	£10.00	6.25%		The proposed new charge is £170.00
	Dogs Home - Other Dogs Rehoming	£120.00 - £320.00	£30.00	9% - 25%	1 April 2019	The proposed new charge ranges from £150.00 - £350.00
	Planning					· · · · · · · · · · · · · · · · · · ·
319	Planning Fees (Statutory)	Various				
	Building Control Charges (Statutory)	Various				
		Various based on size of	Nil	Nil		No proposed increase
321	Building Control Charges	scheme			1 April 2019	
	Tree Preservation Orders - search and copy of information	Scheme				The proposed new charges are:
322	• Extract	£15.00	£5.00	33.33%		• Extract £20.00
	• Full Copy	£30.00	£15.00	50%		• Full Copy £45.00
	I • Full COpy	130.00	£15.00	50%		[♥ Full Copy ±45.00

No.	Income Source	Current Charge	Proposed Price Change	% Change	Effective Date	Comment
	Pre Application Advice			0		
323	Pre Application Advice - Statutory Charges • Householder • Minor Development - (1-9 dwellings; floor space including change of use less than 999m ²) • Major Development - (1-24 dwellings, floor space including change of use 1,000 to 1,999m ²) • Large Major Development (More than 24 dwellings, floor space including change arease than 1 000-2 ¹	£25.00 £250.00 £600.00 £1000.00				These are statutory charges
324	 including change of use more than 1,999m²) Pre Application Advice Category 'A' Strategic Development 25 or more residential units (including conversion) 2,000m² or more of commercial floor space change of use of buildings or land over 2000m² mixed use development of a site of 1ha and over development requiring an Environmental Impact Assessment 	£2,500 plus VAT with additional hourly rate of £100 plus VAT (Initial meeting - no charge)	Nil	Nil	1 April 2019	
325	Pre Application Advice Category 'B' Major Development • 10-24 residential dwellings (including conversion) • 1000m ² – 1999m ² of commercial floor space • change of use of buildings or land between 1000m ² – 1999m ² • development of a site of 0.5ha – 0.99ha • mixed use developments with a combined floor space of 1000m ² – 1999m ²	£1,250 plus VAT with additional hourly rate of £100 plus VAT (Initial meeting - no charge)				No proposed increase
326	Pre application Advice CATEGORY 'C' – Minor Development • 1-9 residential dwellings (including conversion) • 100m ² – 999m ² of commercial floor space • change of use of buildings or land between 100m ² -999m ² • mixed use developments with a combined floor space of less than 0.5ha • telecommunications equipment and masts not being confirmation of permitted development • advertisement applications • agricultural developments Pre application advice - development	£250 plus VAT with additional hourly rate of £100 plus VAT	Nil	Nil	1 April 2019	No proposed increase
327	Pre Application Advice CATEGORY 'D' – Domestic / Miscellaneous Development and Exemptions	£50 plus VAT without additional hourly rate				
	Transportation	nourly ruce				
328	Section 38 (Creation of New Public Highways)	This charge is based on 2 elements, a fixed 7% fee applied to a rate of £850.00 per linear metre				
329	Section 278 Agreement	7% engineering fee based on total cost of highway works connected with the development			1 April 2019	These are statutory charges
	Road and Street Works Act (RASWA)	Various based on size of scheme	N.T			
1331	SAB - Sustainable Drainage Approval Body - Ordinary Watercourse Consent	£50.00	Nil	Nil		

No.	Income Source	Current Charge	Proposed Price Change	% Change	Effective Date	Comment
	SAB - Sustainable Drainage Approval Body - Application					
	Per application	£350				
	Plus an additional amount up to a maximum of £7,500 calculated by					
	reference to the size of the construction area as follows:					
	• each 0.1 hectare or fraction of 0.1 hectare, for the first 0.5 hectare	£70			7 January 2019	These are new statutory charges, introduced in January 2019.
332	• each 0.1 hectare or fraction of 0.1 of a hectare, from 0.5 hectare up to					
	and including 1.0 hectare	£50				
	• each 0.1 hectare or fraction of 0.1 of a hectare, from 1.0 hectare up to					
	and including 5.0 hectares	£20				
	• each additional 0.1 hectare or fraction of 0.1 hectare in excess of 5.0					
	hostaros	£10				
						Welsh Government have not set a prescriptive charge. Likely to be a
333	SAB - Sustainable Drainage Approval Body - Pre application charge	Ν	lew Charge - See Commer	nt		tiered charge in the range of £350.00 - £3,000.00. Report to Cabinet in February will seek authorisation to set these
					1 April 2019	
					-	charges.
334	3D Scanner (To provide 3D images of structures, highways, areas to	£800.00	Nil	Nil		No proposed increase
	monitor possible deterioration) Road Safety Audits (RSA)					The proposed new charges are:
	Desktop check/Advice	£165.00	£10.00	6.06%		The proposed new charges are: • Desktop check/Advice £175.00
	Essential RSA	£270.00	£10.00	3.7%		Essential RSA £280.00
335	Minor RSA	£500.00	£25.00	5%		Minor Works £525.00
		£750.00	£25.00	3.33%		
	County RSA Full RSA	£1,120.00	£30.00	2.68%		County Works £775.00 Full £1,150.00
226	Signage Application/Feasibility Study Design and Signals	£250.00	150.00	2.00%	-	• Full £1,150.00
	Equality Impact assessments & access audits	£500.00				
		Various based on size of	Nil	Nil		No proposed increase
338	Sign Design and Signals	scheme				
	Clamping & Removal of Untaxed Vehicles	Scheme			-	
	Release from clamp or compound if within 24hrs of offence	£100.00				
	Release from pound 24hrs or more after offence	£200.00				
	Surety Fee (deposit in lieu of tax)	1200.00				
339		£160.00				
	- Buses, recovery vehicles, haulage vehicles and goods vehicles	£330.00				
	- Exceptional vehicles such as large lorries or coaches	£700.00				
	Storage per complete day at pound (if instantly removed the first	£21.00	See Co	mment		New procedures & fees under DVLA devolved powers
	24brs is not charged)					
	Clamping & Removal of Illegally Parked Vehicles					
	Clamp removal fee	£40.00				
340	Vehicle removal charge	£105.00				
	• Storage per day, or part of day during which the vehicle is impounded	£12.00				
	Vehicle disposal charge					
244	Abardonad Mahiala - Sirad Danakti Nation	£50.00	NII	ALL ALL	1 April 2019	
341	Abandoned Vehicle - Fixed Penalty Notice	£200.00	Nil	Nil		This is a statutory charge

No.	Income Source	Current Charge	Proposed Price Change	% Change	Effective Date	Comment
	Accident Information					
	Partial = a plan of where the collisions occur					
	Full = all background information on collisions in requested area					The proposed new charges are:
	Up to 40 collisions					Up to 40 collisions
342	- Partial	£260.00	£7.00	2.69%		- Partial £267.00
542	- Full	£387.00	£10.00	2.58%		- Full £397.00
	Between 40-80 collisions					Between 40-80 collisions
	- Partial	£520.00	£13.00	2.5%		- Partial £533.00
	- Full	£774.00	£19.00	2.45%		- Full £793.00
	• >80 collisions	Ad hoc				• >80 collisions - ad hoc
343	Temporary Traffic Regulation Orders	£1,250.00	£200.00	16%		The proposed new charge is £1,450.00
545	(for both Emergency & Full TROs)	11,230.00	1200.00	1078		
		Various - based on				
344	Traffic Data	request - no. of working	See Cor	mment		Charges will continue to reflect actual costs
		hrs				
345	CCTV requests in connection with Data Protection Act (CD/DVD)	£10.00	Nil	Nil		No proposed increase
		£352.00 per switch	£8.00 per switch off/on			
346	Traffic Signal - Switch Offs	off/on	£3.00 admin charge per	2%		The proposed new charge is £360.00 per switch off/on
		plus a £57.00 admin	invoice			plus a £60.00 admin charge per invoice
		charge per invoice				
	Land / Property Searches	£90.00	£5.00	5.56%		The proposed new charge is £95.00
348	Licence for Digital Advertising sites on the Highway per Advertising	£1,200.00	Nil	Nil		No proposed increase
	Panel	,				

No.	Income Source	Current Charge	Proposed Price Change	% Change	Effective Date	Comment
	Fixed Penalty Notices for Highways/Environment Offences	£100.00		, o enunge		
			1			
350	Trade/Shop Front Displays on the Highway	£200.00				
351	H Bar Markings	£150.00	Nil	Nil		No proposed increase
	Skip Licence - Standard Charge					
352	• 7 days	£35.00				
	• 28 days	£70.00			_	
353	Section 171 Opening Up Notice	£235.00	£15.00	6.38%	-	The proposed new charge is £250.00
354	Section 50 - Installation of Equipment, In ,On or Above the Public	£445.00	£90.00	20.22%		The proposed new charge is £535.00
255	Highway Road Space Booking	£25.00	Nil	Nil	-	No proposed increase
333	Containers Sited on the Public Highway	125.00		INII	-	The proposed new charges are:
	Initial 28 days:					Initial 28 days:
356		£100.00	£20.00	20%		- Residential £120.00
	- Commercial	£250.00	£30.00	12%		- Commercial £280.00
	Renewals	£100.00	£20.00	20%		Renewals £120.00
357	Cherry Picker/Mobile Elevating Work Platform (MEWP)	£180.00		- 575		
	Mobile Cranes	£400.00	Nil	Nil		No proposed increase
359	Tower Crane Oversail	£400.00				
	Permits for Hoardings on the Public Highway					The proposed new charges are:
	• Initial 28 days:					Initial 28 days:
	- Residential permit per street	£100.00	Nil	Nil		- Residential permit per street - no proposed increase
360	- Commercial permit per street	£300.00	£25.00	8.33%		- Commercial permit per street £325.00
	Renewal (28 days):				1 April 2019	Renewal (28 days):
	- Residential	£100.00	Nil	Nil		- Residential - no proposed increase
	- Commercial Scaffold Licences - Residential	£250.00	£25.00	10%	-	- Commercial £275.00
361	Initial 28 days	£100.00	Nil	Nil		No proposed increase
501	Renewal	£100.00		NII I		
	Scaffold Licences - Commercial	E100.00			-	The proposed new charges are:
	Initial 28 days:					• Initial 28 days:
	- Small	£150.00	Nil	Nil		- Small - no proposed increase
	- Medium	£222.00	£28.00	12.61%		- Medium £250.00
362	- Large	£500.00	£50.00	10%		- Large £550.00
	Renewal per week:					Renewal per week:
	- Small	£50.00	Nil	Nil		- Small - no proposed increase
	- Medium	£88.00	£2.00	2.27%		- Medium £90.00
262		<u>£88.00</u>	£2.00	<u> </u>	-	- Large F90 00
	Vehicle Crossovers	£175.00 £180.00	Nil £5.00	Nil 2.78%	-	No proposed increase
	Advertising Frame Permits - New Applications Advertising Frame Permits - Renewals	£130.00	£5.00	3.85%	-	The proposed new charge is £185.00 The proposed new charge is £135.00
305		1150.00	13.00	5.0570		
	Tables & Chairs on the Public Highway • 1-2 Tables up to 8 chairs	£200				New pricing structure in line with implementation of digital platform
	• 3-4 Tables up to 16 chairs	£500				& simpler fees/enforcement. The proposed new charges are:
366		£900	New Pricing Structu	re - See Comment		• Outer Areas:
	• 11+ Tables	£900 plus £35 for every	_			£100.00 Non-refundable application plus £25.00 per chair
		chair over 40				Inner Area (City Centre): 6120 00 Non refundable application plus 640 00 per chair
						£120.00 Non-refundable application plus £40.00 per chair
	Smoking Enclosures					The proposed new charges are:
367	Up to 12 square metres	£220.00	£5.00	2.27%		Up to 12 square metres £225.00
200	Over 12 square metres Charges for Temporary Signs	£360.00 £70.00	£15.00 Nil	<u>4.17%</u> Nil	-	Over 12 square metres £375.00
	Charges for Temporary Signs Additional Inspections	£70.00 £55.00	£5.00	9.09%	1 April 2019	No proposed increase
309		155.00	£5.00	9.09%	1 April 2019	The proposed new charge is £60.00

No.	Income Source	Current Charge	Proposed Price Change	% Change	Effective Date	Comment
370	Road and Street Works Act (RASWA) Supervisory Charge	£47.50	-	0		
	Road and Street Works Act (RASWA) - All Inspections	£47.50				
	Fixed Penalty Notice for New Roads & Street Works Act	£80.00	Nil	Nil		No proposed increase
373	Section 74 Notice - Charges for Overstays	£100-£1000				
	School Transport Bus Passes	£375.00	£25.00	6.67%		The proposed new charge is £400.00
	Replacement of School Bus Passes	£10.00			1 September 2019	
376	Replacement Bus Passes Concessionary Travel (per pass)	£5.00	Nil	Nil		No proposed increase
377	Disclosure Barring Service (DBS) check for School Transport)	£44.00				
	Shopper Park & Ride (Excluding Cardiff East)					
	• One person in car	£4.00				
	Two or more people in car	£5.00	Nil	Nil	1 April 2019	No proposed increase
		Based on cost of vehicle				
379	Hiring Out Vehicles to School Transport	plus 10% -				
		administration fees				
	Parking					•
	Parking Penalty Charge Notices	£35.00				Fees set by Welsh Government. This charge becomes £70.00 after
	Moving Traffic Offences	£35.00	Nil	Nil		14 days.
382	Replacement Blue Badges	£10.00				No proposed increase. Fees set by Welsh Government.
383	On Street Parking	Various	Various	10% - 20%	1 April 2019	In line with the Council's Parking Strategy. Fees & charges are
384	Car Parks	Various	Various	10%	1 April 2019	reviewed bi-annually.
	Resident Parking Permits					Parking Permit Scheme will be reviewed in line with potential
385	1st permit & visitor only	£7.50	See Cor	nment		actions stemming from the Clean Air Strategy
	2nd permit & visitor	£30.00				
	Charges for Street Numbering of Properties					
386	All Street naming & Numbering	£120 per street plus £50) — Nil			
500	An street naming & Numbering	per unit (plot/flat)		Nil	1 April 2019	No proposed increase.
207	Searches/Address Confirmation	£50.00				All fees simplified & digitalised in October 2018.
307	Searches/Address Committation	150.00				
	Waste - Enforcement					
388	Abandoned Trolley Recovery Fee	£75.00	Nil	Nil		No proposed increase
	Waste Fixed Penalty Notices					
	Section 46 Notice	£100.00	Nil	Nil		No proposed increase
	Section 47 Notice	£100.00	Nil	Nil		No proposed increase
389	Waste transfer note request	£300.00	Nil	Nil		No proposed increase
	WTNR & WCR	£300.00	Nil	Nil	1 April 2019	No proposed increase
	Litter & Commercial DOC	£80.00	£20.00	25%		The proposed new charge is £100.00
	Litter Domestic DOC	£80.00	£20.00	25%		The proposed new charge is £100.00
	Pay as You Throw					
390	• Domestic	Various	Nil	Nil		No proposed increase
	Commercial					
	Fixed Penalty Notices					
	Dog Fouling	£80.00	Nil	Nil		No proposed increase
391	Litter from a Vehicle	£80.00	£20.00	25%		The proposed new charge is £100.00
	• Litter General	£80.00	£20.00	25%		The proposed new charge is £100.00
	Litter Smoking from a Car	£80.00	£20.00	25%		The proposed new charge is £100.00
	Litter smoking related	£80.00	£20.00	25%		The proposed new charge is £100.00

No.	Income Source	Current Charge	Proposed Price Change	% Change	Effective Date	Comment
	Highways Fixed Penalty Notices	, in the second se		<u> </u>		
	Skips breach of Licence	£100.00			1 April 2019	
	Skips breach of Electrice Skips no Licence	£100.00				
392	• A boards	£100.00	Nil	Nil		No proposed increase
	Street Cafés	£100.00				
	Fly Posting	£100.00				
	Free Distribution of Literature	£100.00				
202	Scaffolding	£100.00			-	
393	Highways Fixed Penalty Notices - Flytipping	I	lew Charge - See Commen	t		New charge for 2019/20. The proposed charge is £400.00
20.4	Waste - Trade Recycling Centre	£135.00	Nil	Nil	4.4. 12040	March and Provide the
	General Waste (per tonne)		Nil	Nil	1 April 2019	No proposed increase
	Mixed Recycling (per tonne)	£85.00			-	No proposed increase
	Hardcore and Rubble (per tonne)	£35.00	£5.00 reduction	14.29% reduction	-	The proposed new charge is £30.00 per tonne
	Wood (per tonne)	£85.00	Nil	Nil	4	No proposed increase
	Garden Waste (per tonne)	£85.00	£25.00 reduction	29.41% reduction	-	The proposed new charge is £60.00 per tonne
	Plasterboard (per tonne)	£100.00	£10.00 reduction	10% reduction	-	The proposed new charge is £90.00 per tonne
	Cardboard (per tonne)	£10.00	£10.00 reduction	100% reduction	1 April 2019	The proposed new charge is nil
	Tyres (per tonne)	£70.00	£20.00	28.57%	,	The proposed new charge is £90.00 per tonne
	Oils (Mineral/Engine/Vegetable) (per tonne)	£250.00	£150.00	60%		The proposed new charge is £400.00 per tonne
	Commercial Fridge (per unit)	£80.00	Nil	Nil		No proposed increase
	Residential Fridge (per unit)	£68.00	£53.00 reduction	77.94% reduction		The proposed new charge is £15.00
	Scrap Metal/Car Batteries	Nil	Nil	Nil		No proposed increase
406	Public Weigh In	£15.00	£5.00	33.33%		The proposed new charge is £20.00
	Waste - Collections					
	Non-Recyclable Bulky Item Collections	£12.50 for every 2 items	Nil	Nil		No proposed increase
408	Green bags, food liners & kerbside caddies	Nil			1 April 2019	
409	Replacement reusable garden sacks	£2.00	£1.00	50%	1 April 2015	The proposed new charge is £3.00
	Replacement kitchen food caddy	N	lew Charge - See Commen			New charge for 2019/20. The proposed charge is £2.00
411	Replacement/new wheeled bin or equivalent striped bag provision	£25.00	Nil	Nil		No proposed increase
	Governance & Legal Services					
	Searches					
412	Search Fees	£116.40	Nil	Nil	1 April 2019	No proposed increase
	Property Fees				-	
413	Sale of Land	1% of sale price - Minimum fee £575.00	£10.00	1.74%		The proposed new minimum fee is £585.00
414	Purchase/Exchange of land	Ν	lew Charge - See Commen	t		New charge for 2019/20. The proposed charge is £585.00
415	Registration fee on notice of assignment / underletting / charge	£100.00	Nil	Nil		No proposed increase
416	Consent for Assignment/Underletting/Change of Use/Alterations	£450.00	£10.00	2.22%	1 April 2019	The proposed new charge is £460.00
417	Grant of Shop Lease	£600.00	£20.00	3.33%		The proposed new charge is £620.00
418	Workshops Lease	£275.00	Nil	Nil		No proposed increase
419	Grant of Industrial Lease	£1,000.00	£25.00	2.5%		The proposed new charge is £1,025.00
	Market Tenancies	£335.00	£10.00	2.99%		The proposed new charge is £345.00
421	Lease Renewals	£335.00	£10.00	2.99%		The proposed new charge is £345.00
	Variations/Surrenders	£380.00	£5.00	1.32%		The proposed new charge is £385.00
	Easements	£450.00	£5.00	1.11%		The proposed new charge is £455.00
	Wayleaves/licences	£300.00	£5.00	1.67%	1	The proposed new charge is £305.00
	Deed of Postponement	£100.00	£5.00	5%	1	The proposed new charge is £105.00
	Release of Covenant	£350.00	£10.00	2.86%	1	The proposed new charge is £360.00
	Transfers subject to mortgage	£250.75	£9.25	3.69%		The proposed new charge is £260.00
	Vacating receipts	£70.00	£5.00	7.14%	1 April 2019	The proposed new charge is £75.00
	Sales of freehold /lease extensions	Minimum Fee - £560.00	£15.00	2.68%	1	The proposed new minimum fee is £575.00
	Deeds of variations (RTB leases)	£185.00	£5.00	2.7%	1	The proposed new charge is £190.00
430		1103.00	13.00	2.770	-	

No.	Income Source	Current Charge	Proposed Price Change	% Change	Effective Date	Comment
431	Nursing home charge fees	£75.00	£5.00	6.67%		The proposed new charge is £80.00
432	Shared equity scheme resales redemptions	£390.00	£10.00	2.56%		The proposed new charge is £400.00
433	Miscellaneous bespoke agreements - minimum fee, charge actual time spent	£300.00	£50.00	16.67%		The proposed new charge is £350.00
434	Legal charges/debentures	£560.00	£40.00	7.14%		The proposed new charge is £600.00
	Planning Fees		· · · · · · · · · · · · · · · · · · ·			
435	Standard S106 - minimum fee, charged at actual time spent	Minimum Fee - £1,500.00	£25.00	1.67%		The proposed new minimum fee is £1,525.00
436	Complex S106 agreements - e.g. phased development etc. minimum fee charge based on actual time spent	Minimum Fee - £2,250.00	£25.00	1.11%		The proposed new minimum fee is £2,275.00
437	Unilateral obligations for S106	£950.00	£10.00	1.05%	1 April 2019	The proposed new charge is £960.00
438	Unilateral obligations for S106 in relation to Appeals	£950.00	£10.00	1.05%		The proposed new charge is £960.00
439	Deed of variation for S106	£650.00	£5.00	0.77%		The proposed new charge is £655.00
440	Consent to disposals under S106 restriction	£80.00	Nil	Nil		No proposed increase
	Highway Agreements					
441	Highway Licences (S177 115 & 142)- minimum fee charge on actual time spent	Minimum charge - £550.00				
442	Section 38/278 Highway Agreements	1.5% of Bond Sum	Nil	Nil	1 April 2019	No proposed increase
443	Miscellaneous Deeds of Variation, Deed of Dedication or Highway	Minimum charge				
	documentation - minimum fee charge on actual time spent	£550.00				
	Resources					
	Meals on Wheels		1 1			
	Meals on Wheels - Hot meal only	£3.90	Nil	Nil	1 April 2019	No proposed increase
445	Meals on Wheels - Hot meal with dessert	£4.50				
	Telecare (24/7 Services)		1			
	Community Alarm Service - Contact Only - per week	£1.94	£0.50	25.77%		The proposed new charge is £2.44
	Community Alarm Service - Contact and Mobile Response - per week	£4.56	£0.50	10.96%		The proposed new charge is £5.06
	Telecare Plus Packages - per week (Adult Services referrals)	£4.56	£0.50	10.96%		The proposed new charge is £5.06
	Telecare SIM Units - monthly charge	£6.50				
	Supply and installation of telecare monitoring unit	£125.00				
	Installation of telecare monitoring unit	£35.00			1 April 2019	
	Installation of telecare monitoring unit AND pendant	£50.00	Nil	Nil		No proposed increase
	Replacement Telecare pendant	£40.00		I VII		
	Supply / installation of keysafe for mobile response customer	£50.00				
	Supply / installation of keysafe for contact only customer	£65.00				
456	Supply / installation of keysafe for non-Telecare customer	£99.00				

No.	Income Source	Current Charge	Proposed Price Change	% Change	Effective Date	Comment
	Security (24/7 Services)					·
457	Annual charge per site for holding keys					New charge for 2019/20. The proposed charge is £250.00
458	Call out charge for first hour on site - weekday					New charge for 2019/20. The proposed charge is £30.00
459	Charge per hour after first hour - weekday					New charge for 2019/20. The proposed charge is £15.00
460	Call out charge first hour on site - unsociable hours					New charge for 2019/20. The proposed charge is £35.00
461	Charge per hour after first hour - unsociable hours					New charge for 2019/20. The proposed charge is £18.90
462	Call out charge first hour on site - weekends		New Charges - See Commer	a t	1 April 2019	New charge for 2019/20. The proposed charge is £40.00
463	Charge per hour after first hour - weekends		New Charges - See Commen	it.	1 April 2019	New charge for 2019/20. The proposed charge is £21.32
464	Public holiday call out					New charge for 2019/20. The proposed charge is £45.00
465	Charge per hour after first hour - public holiday					New charge for 2019/20. The proposed charge is £35.00
466	Archie device - lone worker					New charge for 2019/20. The proposed charge is £113.00
467	Archie device - cognitive					New charge for 2019/20. The proposed charge is £116.00
468	Archie device - monthly monitoring cost					New charge for 2019/20. The proposed charge is £9.99
	Social Services					
469	Maximum Charge for Non-Residential Care Services - per week	£80.00	£10.00	12.5%	1 April 2019	Proposed amendment to maximum charge set by the WG to £90.00
405		100.00		12.570	1 April 2015	per week. Actual charge subject to means testing.
	Externally Set					
470	Rent Smart Wales - licensing / registration charges					These fees are set and approved by Welsh Government
471	Shared Regulatory Service		Various - See Comment		1 April 2019	These fees are set either by the Shared Regulatory Service Joint
						Committee or by statute/other regulation.
	Cardiff Port Health Authority				_	-
472	Port Health - Sanitation Inspection (Up to 1,000 tonnes)	£90.00	£5.00	5.56%		Fee set by Association of Port Health Authorities (APHA). The new
					_	charge is £95.00
	Port Health - Sanitation Inspection (1,001 - 3000 tonnes)	£125.00	£5.00	4%	_	Fee set by APHA. The new charge is £130.00
	Port Health - Sanitation Inspection (3,001 - 10,000 tonnes)	£190.00	£10.00	5.26%	_	Fee set by APHA. The new charge is £200.00
	Port Health - Sanitation Inspection (10,001 - 20,000 tonnes)	£245.00	£10.00	4.08%	1 April 2019	Fee set by APHA. The new charge is £255.00
	Port Health - Sanitation Inspection (20,001 - 30,000 tonnes)	£320.00	£10.00	3.13%		Fee set by APHA. The new charge is £330.00
	Port Health - Sanitation Inspection (Over 30,000 tonnes)	£375.00	£15.00	4%		Fee set by APHA. The new charge is £390.00
	Port Health - Vessels with 50 - 1000 persons	£375.00	£15.00	4%		Fee set by APHA. The new charge is £390.00
	Port Health - Vessels with over 1000 persons	£640.00	£25.00	3.91%		Fee set by APHA. The new charge is £665.00
480	Port Health - Extensions	£60.00	£5.00	8.33%		Fee set by APHA. The new charge is £65.00

Mae'r dudalen hon yn wag yn fwriadol

Appendix 9

CARDIFF COUNCIL: HRA FEES AND CHARGES 2019/20

No.	Income Source	Current Charge £	Proposed Price Change	% Change	Effective Date	Comment
1	Pre-assignment enquiries	£100.80				
2	Landlord consents for leaseholders	£185.00	1			
3	Postponement of Right to Buy charge	£100.80	1			
		12% and capped at	Nil	Nil		No proposed increase
4	Administration charge for major works	£250.00	-			
5	Leaseholders Sub-Letting Charge	£185.00				
6	Leaseholder Management Fee	£100.80				
7	Council Dwellings Rent, including sheltered dwellings (per week)	Various	See Comment	2.4%		As per Welsh Government guidance
8	All Property Cleaning Charge (per week)	£0.37	£0.02	5.41%		The proposed new charge is £0.39
9	Retirement Complex - Telecare (per week)	£2.44	£0.27	11.07%	1	The proposed new charge is £2.71
10	Retirement Complex - Fire and safety building checks (per week)	£2.12	£0.23	10.85%	1	The proposed new charge is £2.35
11	Retirement Complex - Cleaning (per week)	£8.56	Nil	Nil		No proposed increase
12	Retirement Complex - Service Charges (per week)	Various	See Comment	1.95%	1	In line with costs at each complex
13	Retirement Complex - Communal Maintenance (per week)	£5.74	£0.14	2.44%		The proposed new charge is £5.88
14	Retirement Complex - Scheme Management (per week)	£4.88	£2.00	40.98%		The proposed new charge is £6.88
	Grounds & Pest Control (per week)	£0.97	£0.02	2.06%		The proposed new charge is £0.99
16	Flats Service Charge - Communal Maintenance (per week)	£1.06	£0.05	4.72%		The proposed new charge is £1.11
17	Flats Service Charge - Reduced Cleaning Charge (per week)	£2.35	Nil	Nil		No proposed increase
	Discretionary Repairs (per week)	£1.48	£0.08	5.41%		The proposed new charge is £1.56
	Sheltered Service Charges - Personal Heating (per week)	Various	See Comment	4.26% reduction		In line with costs at each complex
	Water Charges Sheltered Complex (per week)	Various		3.12%		In line with costs for each complex
21	Adult Services Furniture Renewal (per week)	£69.95	£1.68	2.40%	2 April 2019	The proposed new charge is £71.63
	Carport (per week)	£4.23	£0.10	2.36%	2 April 2013	The proposed new charge is £4.33
	Garages - Attached (per week)	Various	See Comment	2.4%		As per Welsh Government guidance
	Garage rents - Tenants (per week)	£6.18	£0.15	2.43%		The proposed new charge is £6.33
	Garage rents - Private Let (per week)	£10.30	£0.25	2.43%		The proposed new charge is £10.55
26	Garage rents with water - Tenants (per week)	£6.44	£0.15	2.33%		The proposed new charge is £6.59
	Garage rents with water - Private Let (per week)	£10.56	£0.25	2.37%		The proposed new charge is £10.81
	Garage Rent at sheltered complex (Electricity) (per week)	£8.71	Nil	Nil		No proposed increase
	Hardstandings (per week)	£2.25	£0.05	2.22%		The proposed new charge is £2.30
	Lock up Hardstanding (per week)		New Charge - See Comment		4	New charge for 2019/20. The proposed charge is £3.16
	Concierge Service Butetown/Arc (per week)	£1.00	£0.05	5%	-	The proposed new charge is £1.05
	Concierge Service Litchfield Court (per week)	£15.26	£0.76	4.98%	-	The proposed new charge is £16.02
	Flats Service Charge - Cleaning Rota scheme (per week)	£4.03	£0.20	4.96%	-	The proposed new charge is £4.23
	Flats Service Charge - Cleaning Cleaner on site (per week)	£4.53	£0.22	4.86%	-	The proposed new charge is £4.75
	Flats Service Charge - Cleaning Reduced communal area (per week)	£1.01	£0.05	4.95%	-	The proposed new charge is £1.06
	Flats Service Charge - Lighting (per week)	£0.86	£0.09	10.47%	-	The proposed new charge is £0.95
	Flats Service Charge - Door Entry (per week)	£0.44	£0.04	9.09%	-	The proposed new charge is £0.48
	Hostel Service Charges (per week)	Various				
	TV Licence - Hostels (per week)	£0.44 / £0.53	Nil	Nil		No proposed increase
	Drainage Service - Tai Penlan (per week)	£5.79		2.12/	-	
	Hostel Rent (per week)	Various	See Comment	2.4%	-	As per Welsh Government guidance
	Tresillian Hostel Communal Heating & Lighting (per week)	£6.58	Nil	Nil	-	No proposed increase
43	Litchfield Court Temporary accommodation (per week)	Various	See Comment	2.4%		As per Welsh Government guidance

Mae'r dudalen hon yn wag yn fwriadol





Cardiff Council's 2019/20 Budget Proposals – Consultation Report

February 2019



Gweithio dros Gaerdydd, gweithio gyda'n gilydd Working for Cardiff, working together



#gweithiogydangilydd #workingtogether Tudalen 147







Contents

1. Co	1. Consultation Methodology2						
2. Re	sults:	4					
2.1	Cardiff is a great place to grow up	5					
2.2	Cardiff is a great place to grow older	13					
2.3	Safe, confident and empowered communities	21					
2.4	A capital city that works for Wales	25					
2.5	Cardiff grows in a resilient way	31					
2.6	Modernising and integrating our public services	38					
Appe	ndices:						
•	Appendix A: About you (respondent profile) Appendix B: Map of 'Southern Arc' Appendix C: Survey comments	50 55 56					



1. <u>Consultation methodology</u>

Consultation on the Council's budget proposals for 2019/20 was undertaken by the Cardiff Research Centre. The consultation ran from 16 November 2018 to the 2 January 2019 and used a variety of online and face to face engagement methods.

a) Email

The survey was promoted via email to:

- The Citizens' Panel (approximately 6,000 residents)
- Councillors, Council Staff and Cardiff Public Services Board members
- Community Councils
- 100 third sector organisations working with target groups including Minority Ethnic, younger people and those with a disability.

Teams across the Council were encouraged to promote the survey (where GDPR¹ rules allowed) by emailing customers through existing email lists, particularly where budget proposals may affect specific groups.

The consultation was promoted to Council supported networks, including:

- Cardiff 50+ Forum
- Cardiff Access Forum
- Employee Black Minority Ethnic Network
- Cardiff Youth Council

A separate shorter survey of 5 key questions from the main survey and 3 demographic questions was distributed to secondary schools across Cardiff, offering entrance into a Prize Draw to win a £20 shopping voucher.

Any enquiries from the public were directed to consultation@cardiff.gov.uk where they were picked up by Cardiff Research Centre staff and directed to relevant officers across the Council.

b) Internet/Intranet

The consultation was given dedicated pages on the Councils website and promoted to Council employees via DigiGov, the Staff App and the Council's computer screen saver.

c) Social Media

The survey was promoted to almost 90,000 followers via Facebook and Twitter by the Corporate Communications Team throughout the consultation period.

¹ GDPR: General Data Protection Regulations



Targeted promotion was facilitated via stakeholder's social media accounts and Facebook boosts aimed at those less frequently heard i.e. under 25's, Minority Ethnic groups and those living in the 'Southern Arc'² of the city.

A series of online polls³ were hosted on Facebook/Twitter to boost responses to key questions within the consultation.

d) Face to Face and Hard Copies

Posters and 2,500 hard copies of the consultation document (plus 500 Welsh) were distributed to libraries, hubs, core council buildings and community settings (Thornhill Church Centre, Dusty Forge and Chapter Arts). Drop boxes were provided in hubs and libraries for the public to deposit their returns. Council officers were on hand at Central Library and Grangetown Hub to answer questions.

Hard copies, with freepost return envelopes, were also delivered to selected streets in St Mellons, Llanrumney, Ely and Caerau (areas that typically have a poor response rate).

A facilitated focus group session was held with Diverse Cymru members.

² See Appendix B for map of 'Southern Arc'

³ **Online polls**: Whilst the polls included links to the budget proposals, this detail was not included explicitly alongside each question due to the limit on characters or text visible in a post. Facebook polls also show a running total of responses and so could influence how people respond. These polls should be viewed as a gateway to the wider consultation. The results of the social media polls have not therefore been included in this report.



2. <u>Results</u>

The consultation ran from 16 November 2018 to the 2 January 2019.

A combined total of 2,078 validated responses were received (see **Appendix A** for respondent profile).

The following presents the results by well-being objective - Cardiff Council's priorities as set out in <u>Capital Ambition</u>.

Responses are broken down by age, gender, ethnic background, Welsh Speakers, those with a disability and those living in the least or most deprived areas of the city.

In addition, the analysis includes the response from those living in the 'Southern Arc' of Cardiff which comprises the following electoral divisions: Adamsdown, Butetown, Caerau, Canton, Ely, Grangetown, Llanrumney, Riverside, Rumney, Splott, Trowbridge (see map at **Appendix B**)

Comments most frequently made, including those during face-to-face engagement, are included alongside the core data. For all survey comments please see **Appendix C.**

A summary of comments from the focus group facilitated by Diverse Cymru are included for relevant questions. Results of the Youth Survey are also included for relevant questions.⁴

⁴ 30 responses were received to the Youth Survey. Whilst an important contribution to the consultation, the survey response should be seen as providing contextual feedback and should not be treated as statistically robust.



2.1 Cardiff is a great place to grow up

The Council is committed to making Cardiff a great place to grow up for all children and young people. Priorities for 2019/20 are becoming a Child Friendly City, making every school a great school and reforming services supporting vulnerable children and families.

Residents' views were sought on:

- Increasing delegated funding to schools and protection of delegated school budgets
- Developing children and family help services to manage demand in children services
- Becoming a foster carer

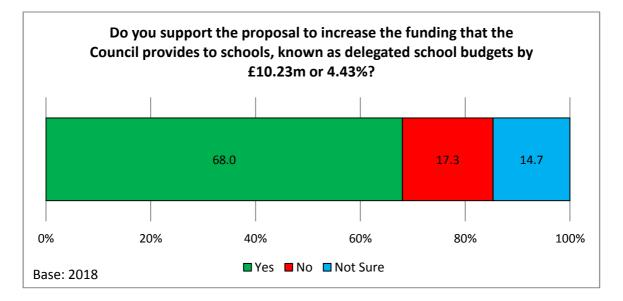


School Budgets

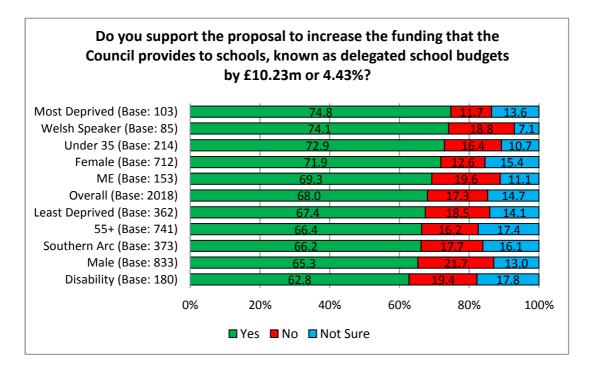
The Councils' budget consultation proposed that the delegated budget to schools be increased by £10.23m in 2019/20. Though representing an increase in funding, this would be c.£3.5m less than the projected cost of delivering education for this financial year.

Q1. Do you support the proposal to increase the funding that the Council provides to schools, known as delegated school budgets by £10.23m or 4.43%?

More than two-thirds of respondents (68.0%) supported the proposal to increase school budgets by £10.23m.



Support was broadly similar across the demographic and geographic groups.





The most frequent comments, grouped by theme were as follows:

Theme	No	%	Example comments
Schools need to share the burden	96	38.9	 The protection of this budget to the detriment of other services is neither sustainable nor equitable. Schools must take a fair share of budget reductions. Schools should be subject to the same level of austerity as other services.
Concerns over management of the money	64	25.9	 Savings can be made with better budget management and more stringent spending and procurement. I'm not confident in schools managing this budget. This should be managed centrally. Funding to schools should be reduced, there is already far too much money wasted by schools.
Opposed - protect schools	50	20.2	 Schools are already hugely struggling and they should be a priority and given sufficient funding. The increase should stay in line with what is required - it should be more. The estimated cost of delivering education in 2019/2020 should be met in full.
Identify extra income streams/savings	49	19.8	 They need to look for other sources of funding. I believe that parents should contribute to their children's education if required. Too much funding. Too much money from council tax is spent on schools any increase should come from central government.

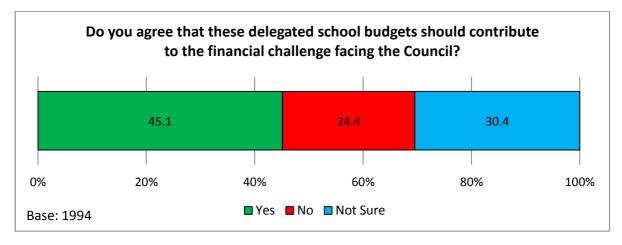
Results to the survey of young people showed that opinion was mixed on whether delegated school budgets should contribute to the financial challenge facing the Council, with 45.1% agreeing, a quarter (24.4%) disagreeing, and three in ten (30.4%) unsure.

Participants in the Diverse Cymru session supported the proposal to increase the delegated budget to schools, emphasising that education and early years support is vital to supporting children and families and to the future economy. It was also felt that schools could play a more active role in delivering extra-curricular provision for young people as well as providing a space for community groups and activities for local people of all ages.



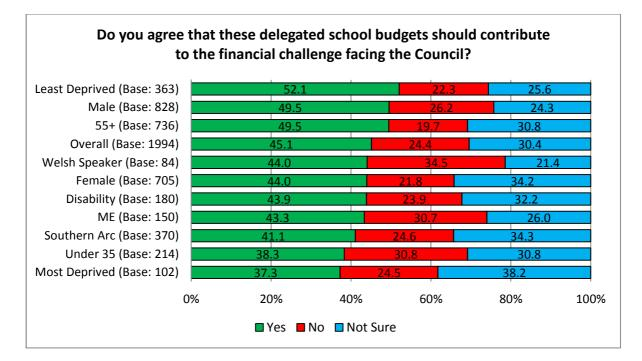
Q2. Do you agree that these delegated school budgets should contribute to the financial challenge facing the Council?

Opinion was mixed on whether delegated school budgets should contribute to the financial challenge facing the Council, with 45.1% agreeing, a quarter (24.4%) disagreeing, and three in ten (30.4%) unsure.



Agreement was highest amongst respondents living in the least deprived areas of the city (52.1%), men and those aged 55 or older (both 49.5%).

Welsh speakers (34.5%), respondents under the age of 35 (30.8%) and those from a Minority Ethnicity (30.7%) were most strongly against this idea.





The most frequent comments, grouped by theme were as follows:

Theme	No	%	Example comments
Schools need bigger/ protected budget	328	48.1	 Education is imperative. I think that education is massively under funded I believe that safeguarding, and indeed increasing, school budgets should be the primary priority Schools getting money is more important than Councillors getting a salary increase.
Schools should face same challenges as other service areas	110	16.1	 No sector can be immune from the financial pressures affecting the Council, others would suffer. Given finite resources, giving more to any one group means less to go elsewhere. We're all in it together.
Schools need to manage their budgets efficiently	67	9.8	 If schools faced the same financial pressures they might manage their budgets appropriately It may make them think about how they use the budgets as they do not seem to now There must be efficiencies in school management that can be made before increasing budgets

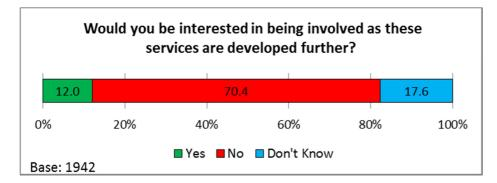


Supporting Vulnerable Children: The Family Help and Support Project

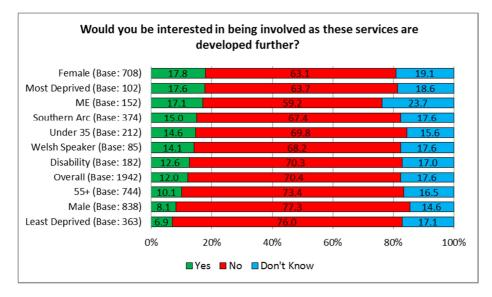
The number of children in care in Cardiff has risen by 29% over the last two years alone. With a limited number of available foster placements and residential placements now costing on average £3,800 per week, taking early action to prevent care placements will both improve outcomes for vulnerable young people and be far more cost effective for the Council. The Family Help and Support Project will introduce three new services to provide support before the point of crisis and help reduce the need for children to be taken into care.

Q3. Would you be interested in being involved as these services are developed further?

12% (233) respondents were interested in being involved in the development of the Family Help and Support Project with 17.6% (342) unsure. Respondents who provided contact details will be invited to help develop the services.



Those most interested in being involved were women (17.8%), respondents living in the most deprived areas of the city (17.6%) and those from a minority ethnicity (17.1%).



Participants in the Diverse Cymru engagement session welcomed supporting children and families earlier. It was felt that community and third sector organisations have a vital role to play in early intervention and prevention and that this role should be further developed as an integral part of the service.



A new Fostering Service

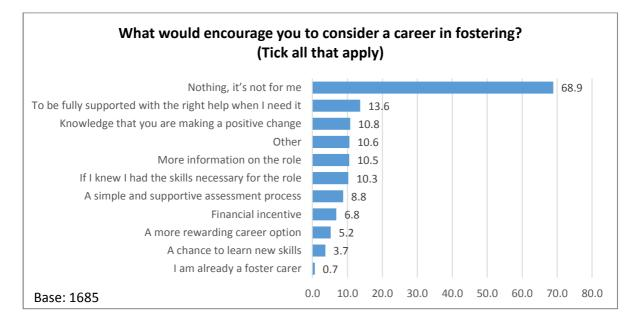
When children in care in Cardiff are fostered by families living in the city not only do they experience better outcomes, it is more cost effective than other forms of care. To significantly increase the number of foster carers in Cardiff, the Council is launching a new fostering service in April 2019.

Q4. Would you be interested in learning more about becoming a foster carer?

77 respondents expressed an interest in learning more about becoming a foster carer. 60 went on to provide contact details and will be invited to information events to find out more and hear the stories of foster carers.

Q5. What would encourage you to consider a career in fostering?

Amongst those expressing an interest, of highest importance was "To be fully supported with the right help when I need it"(13.6%) followed by "Knowledge that you are making a positive change" (10.8%), "More information on the role" (10.5%) and "If I knew I had the skills necessary for the role" (10.3%).





The most frequent comments, grouped by theme were as follows:

Theme	No	%	Example comments
Age	85	48.6	 I am a pensioner and not in a position to carry out foster care even if I wished to do so. I just felt you should have had a box to say 'too old' to foster. I believe that my age would preclude me from this vital work. I am 82 years old.
Commitments	21	12	 I would love to help but I have too many personal commitments. It is not possible to foster and work. Have grandchildren and time is devoted to them.
Space	18	10.3	 I don't have any spare bedrooms in my house currently. Accommodation is too small. If I had the space I would gladly help.
Already a carer	17	9.7	 I already have time consuming caring responsibilities and voluntary jobs. I am struggling caring for my Mum - dementia. I'm already a carer for a disabled family member.



2.2 Cardiff is a great place to grow older

The number of older people aged between 65 and 84 is expected to rise by over 44% in the next 20 years. The number of people aged 85 and older is expected to nearly double by 2038.

Older people are healthier and happier if they are helped to live independently for as long as possible in their own home and communities. It is also far more cost effective, with a place in a residential home costing an average of £782 per week, growing to £888 for nursing home care and £1,925 for a hospital bed.

Priorities for 2019/20 are therefore helping older people live independently in their own homes, delivering a joined up approach to hospital discharge/return home services and delivering on the Council's commitment to becoming a Dementia Friendly City.

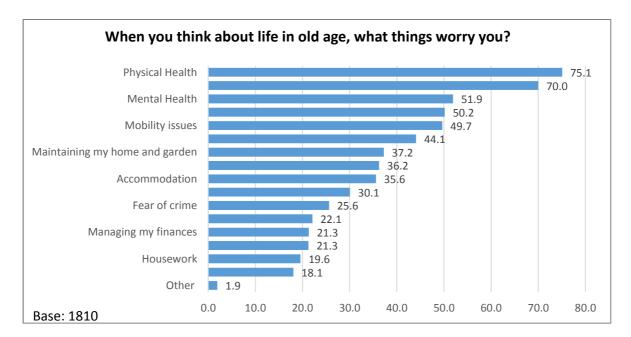
Residents' views were sought on:

- Care and support and life in older age
- Access to local facilities
- Purchasing assistive equipment



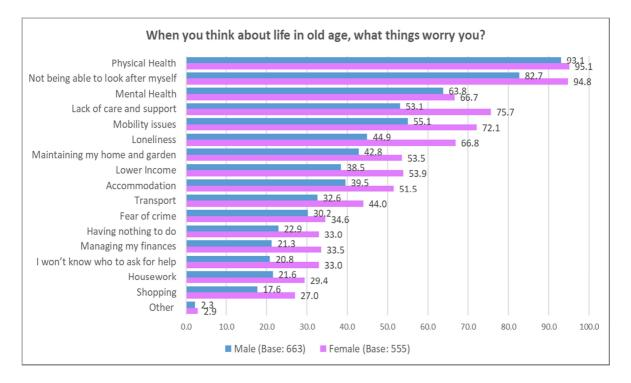
Q6. When you think about life in old age, what things worry you?

Respondents were most concerned about their "physical health" (75.1%) in older age and "not being able to look after myself" (70.0%).



Housework (19.6%) and shopping (18.1%) were of least worry.

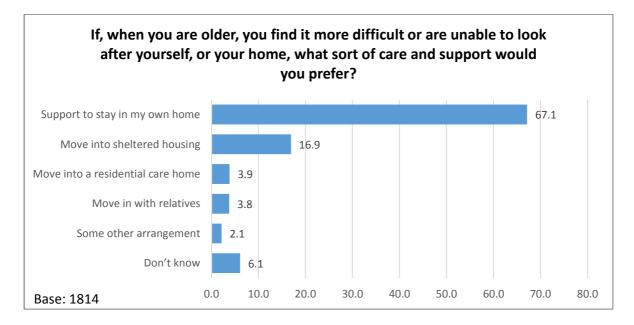
Respondents with a disability and women typically showed a higher level of concern than men for all of the options provided. In particular, women were more likely to be concerned about loneliness in older age compared to men (66.8% and 44.9% respectively).





Q7. If, when you are older, you find it more difficult or are unable to look after yourself, or your home, what sort of care and support would you prefer?

Two-thirds of respondents (67.1%) would prefer support to stay in their own home with the second most preferred option, 'moving into sheltered housing', returning 16.9%.

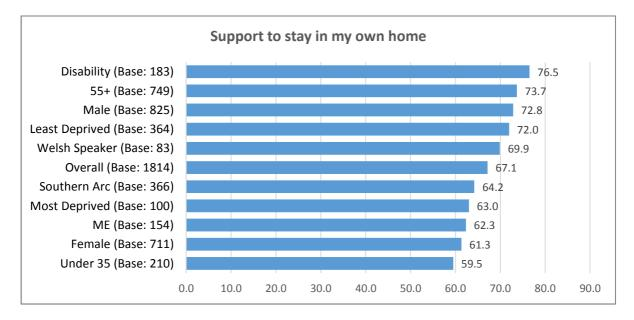


29 respondents who preferred 'Some other arrangement' specified what this would be:

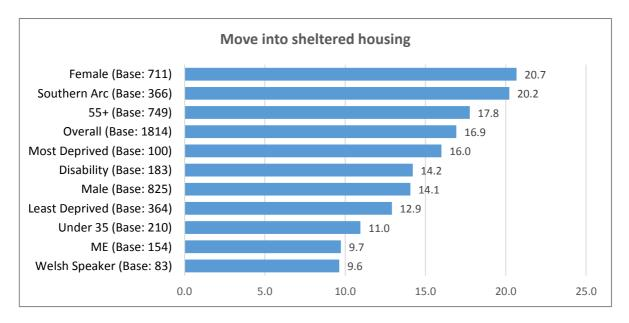
- Support to live in the community (mentioned by 10 respondents)
- Euthanasia (mentioned by 10 respondents)
- An appropriate care package meeting my particular needs
- Digital inclusion online shopping and chat groups
- Outings, more mental health based activities
- Help to downsize but I still own my home.
- Help to buy a home as I worry about affording high rents/being taken advantage of
- Help with home tasks, house maintenance, gardening services.
- Somewhere with access to the outdoors and the option of keeping a pet



Respondents with a disability (76.5%), those aged 55 or over (73.7%), men (72.8%) and those living in the least deprived areas of the city (72.0%) were more likely to prefer being supported to stay in their own home.



Females (20.7%) and those living in the 'Southern Arc' (20.2%) were more likely than other groups to indicate a preference to move into sheltered housing.



Respondents from a minority ethnicity showed the greatest interest in moving into a residential care home (11.0% compared with 3.9% of all respondents): respondents under the age of 35 preferred the option of moving in with relatives (10.5% compared with 3.8% of all respondents).



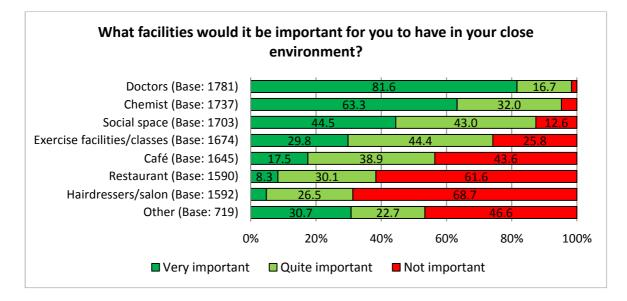
Participants in the Diverse Cymru engagement session emphasised the need to be able to choose to stay in their own homes or move to alternative accommodation. Community support including support from the voluntary sector was seen as playing an important role in alleviating concerns about growing older, social isolation and loneliness. Better awareness of where to find help was seen as key.



Q8. What facilities would it be important for you to have in your close environment?

Doctors and Chemists were seen as the most important facilities to have close by, with 98.3% and 95.3% respectively rating these as 'very' or 'quite' important, followed by access to a social space (87.5%). This was consistent across demographic and geographic groups.

The majority of respondents felt that hairdressers/salon (68.7%) and a restaurant (61.6% were not important to have in the close environment.




'Other' facilities mentioned were:

- Transport (mentioned by 8 respondents)
- Open Spaces (mentioned by 5 respondents)
- Library (mentioned by 5 respondents)
- Work opportunities
- Fast broadband
- Community Centres with activities and social opportunities
- Opportunity to be an active member of community
- A local bank
- A Pub
- A nutritionist

Respondents under the age of 35, Welsh speakers, and those from a minority ethnicity were most likely to rate a café and, to a lesser extent, a restaurant as important to have within the close environment.

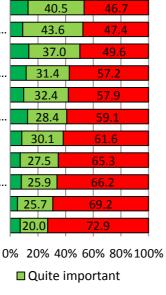


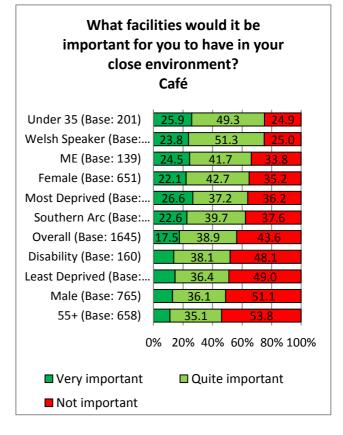
What facilities would it be important for you to have in your close environment? Restaurant



Very important

Not important



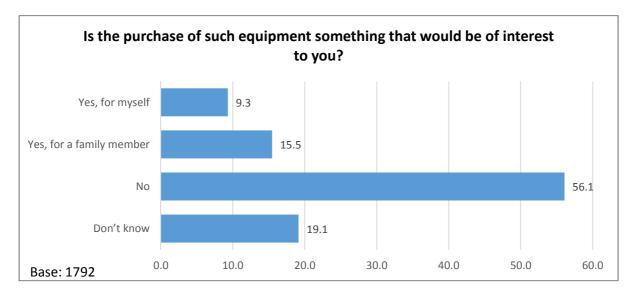




The consultation proposed to generate income of around £30k from the sale of assistive equipment ranging from trolleys to walking sticks, over bed tables and kitchen aids in a range of designs.

Q9. Is the purchase of such equipment something that would be of interest to you?

Just under a quarter of respondents (24.8%) expressed an interest in purchasing assistive equipment either for themselves or for a family member.



This service was of most interest to respondents identifying as disabled, of whom 29.5% were interested in purchasing such items for themselves and a further 14.8% for a family member.



2.3 Safe, confident and empowered communities

The Council is committed to making sure that communities are safe, and that people in Cardiff feel safe. Priorities for 2019/20 are continuing work around the delivery of Community and Wellbeing Hubs, supporting communities and citizens impacted by Brexit and community safety including tackling substance misuse and serious organised crime.

Residents' views were sought on:

- Further transfer of park assets to local sporting leagues and governing bodies
- Awareness of Dewis Cymru

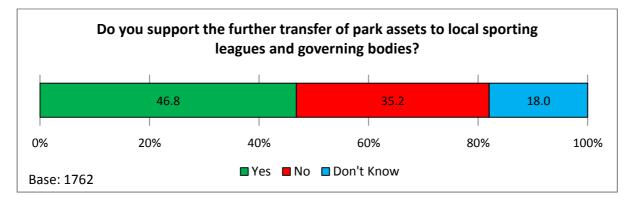


Community sports buildings

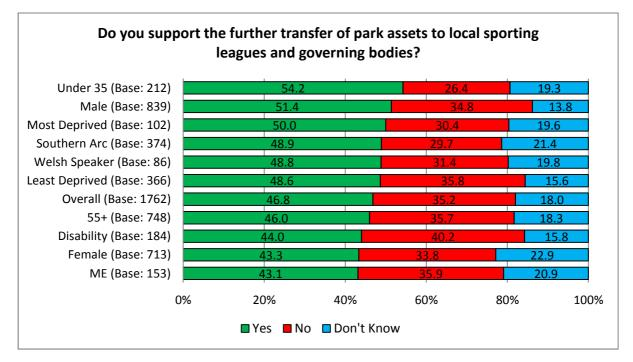
Transferring sports buildings to local ownership has benefits for local clubs and organisations including greater security in their tenancy and an increased ability to attract external investment and grant aid. Further transfer of these facilities would result in savings to the Council of £25k.

Q10. Do you support the further transfer of park assets to local sporting leagues and governing bodies?

Just under half of those responding to this question (46.8%) supported the proposal to further transfer park assets to local sporting leagues and governing bodies, with 35.2% opposing.



Support for the proposal was highest amongst respondents under the age of 35 (54.2%) and men (51.4%).





The most frequent comments, grouped by theme were as follows:

Theme	No	%	Example comments
Opposed to the selling of assets	252	32.1	 These are our assets. We've paid for them. Selling them now for short term gain (and on bad deals) is not good value. These facilities should be owned and managed for everybody in Cardiff, not just small interest groups. It says park assets - specifically these should remain in public ownership. They belong to all not just those who want to use them for a specific sport. These are public assets. I strongly oppose handing these over to private groups!! It also ignores the safeguarding issue for disabled persons wishing or needing to use facilities that are becoming unregulated and inaccessible. I am disgusted at this proposal. It assumes all users are able-bodied and neuro-typical individuals with no personal impairment/s.
Concern over sustainability in the long run	234	29.8	 The financial business planning of the bodies and the long-term sustainability of them. What protections are in place to protect the use of the facilities and keep them as open as possible to the communities? Concerned whether bodies can raise sufficient funds to maintain the buildings and facilities in good order. If they don't they should be a clause in the contract that they will pass back to the council. I am concerned about the viability of this approach in the long term. What happens if a sports club, for whatever reason ceases to exist? Who then will be responsible for the parks etc?
Restricted access	191	24.4	 They become privately owned and therefore inaccessible to most people. Lack of access to the general public i.e. closed clubs. What safeguards are in place for disadvantaged/low income families to be able to access these facilities if costs spiral?
Rising costs	148	18.9	 Prices and management. Have gone up at our local leisure centre. Doing this will rule out people who do not want to be a part of a club or may feel apprehensive about looking out of place. Also, this will end up with an increased cost of entry which again will alienate those who have the least to spend on exercise. Park assets & Government bodies ARE PUBLIC PROPERTY and there for the benefit of everyone. Sale or transfer only means to private industry. That will lead to increased charges to the public who already own these facilities. I do understand the financial difficulties for the council, but some things should be sacrosanct. There has to be a way to keep these services in control of the council, while raising funds to support them WITHOUT a large influx of cash from the public purse via local taxation etc.

Participants in the Diverse Cymru engagement session supported the proposal but were concerned that sports clubs and associations would need support before, during and after an asset transfer process to ensure that community sports buildings and associated community groups are not lost.

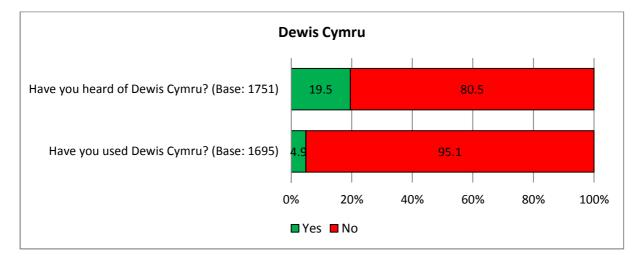


Dewis Cymru

Dewis Cymru is an online resource providing information and advice on issues relating to well-being to help people help themselves or others.

Awareness of Dewis Cymru was relatively low, with just under a fifth (19.5%) of respondents having heard of this service. 4.9% had used the service.

Q11. Have you head of Dewis Cymru? Have you used Dewis Cymru?



Awareness of the service was highest amongst women (25.9%).



2.4 A capital city that works for Wales

Cardiff plays a vital role in creating jobs and attracting investment into Wales. It aspires to be a capital city of international significance in the post-Brexit global economy.

It is also the home of Welsh sport, politics and culture and provides specialist public services to the people of the wider Capital Region.

Priorities for 2019/20 include the delivery of a new transport hub, a new indoor arena and the launch of a new industrial strategy for East Cardiff.

Residents' views were sought on:

- Securing private tenancy of the New Theatre
- Reducing subsidy of entertainment and art events

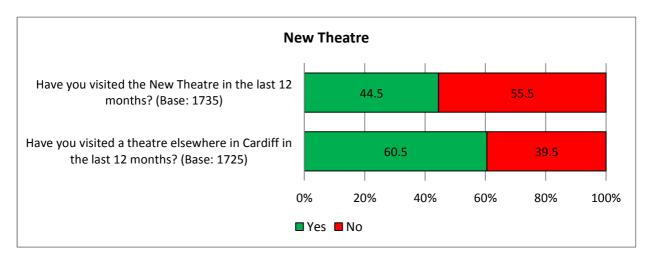


New Theatre

There is an opportunity for the Council to secure a private tenant for the New Theatre to develop the current theatre offer in the city. This proposal could secure savings of £404k.

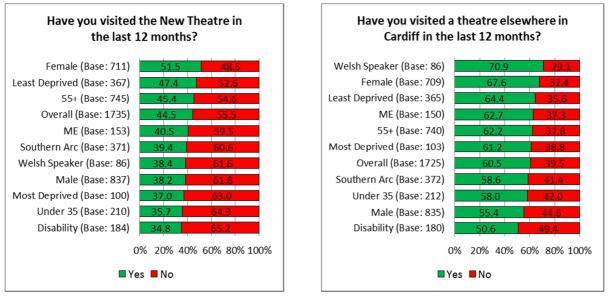
Just under half of those surveyed (44.5%) had visited the New Theatre in the past year compared to 60.5% who had visited a theatre elsewhere in the city over this time period.

Q12. Have you visited the New Theatre in the last 12 months? Have you visited a theatre elsewhere in Cardiff in the last 12 months?



Women and those living in the least deprived areas of the city were most likely to have visited the New Theatre in the last 12 months. Welsh speakers were significantly more likely to have visited a theatre elsewhere in Cardiff than the New Theatre.

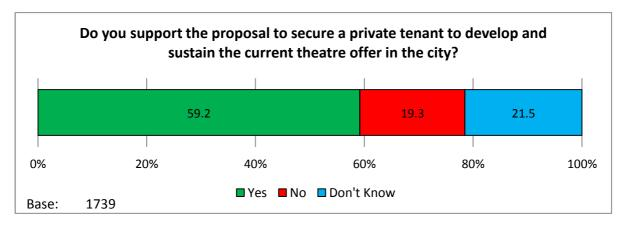
Respondents identifying as disabled were the least likely to have been to a theatre in the last year.



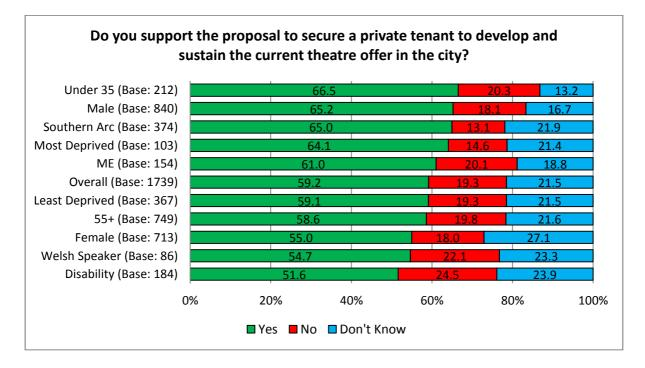


Q13. Do you support the proposal to secure a private tenant to develop and sustain the current theatre offer in the city?

Three in five respondents (59.2%) support the proposal to secure a private tenant for the New Theatre to develop and sustain the current theatre offer in the city.



Support for this proposal was highest amongst the under 35s (66.5%), men (65.2%), those living in the 'Southern Arc' (65.0%) and the most deprived areas of the city (64.1%). These groups had visited the New Theatre the least over the past 12 months.





The most frequent comments, grouped by theme were as follows:

Theme	No	%	Example comments
Price increases	221	35.7	 Concerned that private ownership may result in prices increasing to the point where theatregoers find them too expensive. Profit margins will be of more concern to them than quality productions and safety.
Quality /variety	147	23.7	 The new tenant may restrict the variety of performances offered. Continuity of service and standards. As long as the quality and variation of what's on offer continues. Cardiff has something for everyone currently and I would hate to see that choice in culture and art reduce.
Lack of accountability	138	22.3	 What will be the conditions of this tenancy? Will the council have oversight to make sure the theatre remains accessible to people of different income means? It would need to be safeguarded as a building so a new company couldn't simply knock it down and replace it with more student flats. They must have the Council represented on the management side, with a veto if necessary to protect Cardiff's interest.
Proposal is detrimental to the city's culture	116	18.7	 'Culture' [including libraries] is one of the few locations where people of all ages, colours, classes and creeds can meet and are crucial for community cohesion and we have to be careful before we risk fragile infrastructure for short-term budgetary reasons. The arts are vital and should not be left entirely to commerce. The Council should maintain important cultural buildings to avoid the possibility of them being developed in the wrong way by private companies.

Just over half (53.3%) of the young people taking part in the Youth Survey supported this proposal, whilst three in ten (30.0%) were against it.

Participants in the Diverse Cymru focus group session felt that the New Theatre is an important part of the cultural fabric of Cardiff, promoting diversity and understanding of different people's experiences across all protected characteristics. It was highlighted that schemes to ensure access for disabled people (Hynt), diverse communities and people on low incomes should continue under any new tenancy.



City Events

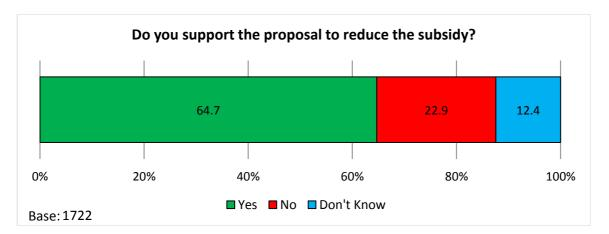
Cardiff Council subsidises a number of entertainment and art events. Whilst many are free and contribute to the economic and cultural vitality of the city, they involve significant costs of around £245k.

The Council is seeking views on the principle of reducing the subsidy and working to ensure that all future events are financially sustainable.

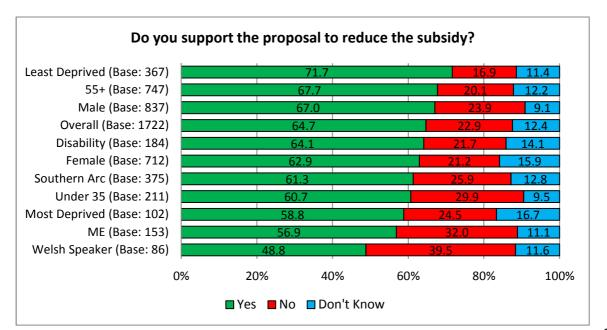
Events that could potentially be affected are Artes Mundi, Speedway Fan Zone, Step into Christmas, Cardiff 10K Run, Tafwyl, Classic Motor Rally and Welsh Proms.

Q14. Do you support the proposal to reduce the subsidy?

Almost two-thirds of respondents (64.7%) supported the principle of reducing the subsidy of entertainment and art events.



Support to reduce subsidies was highest amongst respondents living in the least deprived areas (71.7%) and over 55s (67.7%); it was lowest amongst Welsh Speakers (48.8%).





The most frequent comments, grouped by theme were as follows:

Theme	No	%	Example comments
Will adversely affect city in long run	227	34.4	 Cardiff is a capital city and we should ensure cultural and family events and activities of interest are maintained. They make Cardiff exciting, cultural and contribute to the city economy. Further deterioration of the social and amenity fabric of the city. These are all important events to the residents of Cardiff, as well as important to bring in visitors into the City. They put our city on a national, global stage and are vitally important to the image of our city.
Agree	195	29.6	 These events are unnecessary and should not be funded by council tax payers. If money saved from not supporting these events means basic, essential services such as education, social services and policing gain then, unfortunately, we have to see the above as luxuries we cannot afford during times of austerity. If funding is tight it is better in my view for the council to spend money on the basics such as dealing with the appalling condition of many roads, pavements and the litter situation across the city.
Investigate alternative funding options	175	26.6	 These events can be supported by local businesses who benefit from increased visitor numbers. Some of these events could become non-free - e.g. a small fee for entry to the "Speedway Fan Zone", a small increase to the entry fee for the Cardiff 10k, etc. Alternatively smarter commercial sponsorship of these events to at least make them cost neutral to taxpayers.
Other event options to reduce funding / event by event cost benefit analysis	156	23.7	 Never heard of Tafwyl? Could the funding be reduced based on the success of each event? The reduction in subsidy must be fairly distributed between the events so that none are put at an unfair disadvantage over another. Maybe subsidy should be based on how green the event is. Runs and cycle events should get high subsidy. Events should get more if they provide less parking and more active travel.
We need to support these events	129	19.6	 I would not want these events to stop as a result of the reduction. I am against however the large new area in the bay, Motorpoint is enough. Cardiff has a great team who run the events and it works well and is a show case for Cardiff, encouraging people to visit the City Loss to cultural life in the city. Lack of suitable sponsors. Could affect young artists who can least afford to lose support in developing their artistic careers.



2.5 Cardiff grows in a resilient way

Cardiff's growth will create major economic and cultural opportunities. It will also put pressure on city infrastructures and public services. Ensuring this growth is sustainable and resilient will define Cardiff's development over the next 20 years.

Priorities for 2019/20 include building more Council homes and affordable housing, improving the quality of the road and cycling infrastructure, keeping the city's streets clean, reforming street scene services and hitting our recycling targets.

Residents' views were sought on:

- Increasing charges for littering
- The production of renewable energy at Lamby Way
- Investing further in renewable energy schemes
- 'Walking routes' to reduce reliance on other forms of school transport

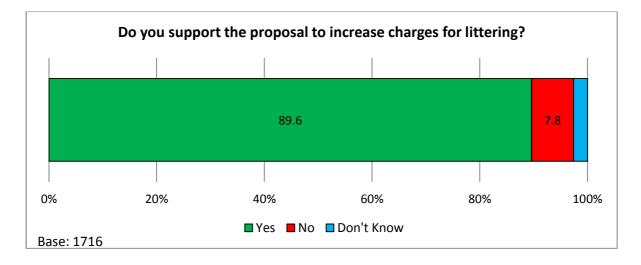


Fines for littering

It is proposed to increase the charges for both general littering and smoke-related littering from ± 80 to ± 100 .

Q15. Do you support the proposal to increase charges for littering?

There was overwhelming support to increase charges for littering, with nine in ten respondents (89.6%) in favour. Support was broadly consistent across all demographic and geographic groups.





The most frequent comments, grouped by theme were as follows:

Theme	No	%	Example comments
Enforcement	358	57.3	 Good idea but will need more enforcement teams if it is going to work. Who actually is monitoring / enforcing it currently - useless unless enforced. I've never seen anyone being penalized for littering so what difference would £20 make?
A good idea	81	13	 No concerns, very good idea! Increase fines for dog fouling as well. No concerns, this is a can kicked down the road for too long, it has huge implications for individuals & communities particularly. Act now.
£100 is not enough	67	10.7	 The charge should be a lot higher, around £150, including for dog fouling and other similar misdemeanours. Parking fines and speeding also. Increase it further, or include some community service. Far too much litter. Provide more bins in hotspot areas also, if funds allow. It is not enough. Fines should be backed up with community service orders
More waste bins	66	10.6	 Yes, but ensure there are accessible bins or places to dispose of litter so people are encouraged to comply. Littering charges are understandable but there is a severe lack of bin facilities outside of the city centre, this is particularly an issue for people who walk/cycle who have fewer facilities to store litter on their person before a bin etc. is available. I have walked miles in the suburbs of the city with litter, before I have even come across one bin to dispose of it. Necessary amount of bins should be around as well as ashtrays on top of these bins. If someone throws a cigarette and there isn't a visible ashtray around then they should not be fined. General litter is different as this should be kept by the person until a bin is found.

Participants in the Diverse Cymru session supported increased fines for littering. Enforcement of any fines was seen as key to tackling the problem of littering and dog fouling and participants highlighted that both issues are a concern for blind and visually impaired people in particular.

Two-thirds of the people taking part in the Youth Survey supported increasing the fines for littering; just under a quarter (23.3%) were against.

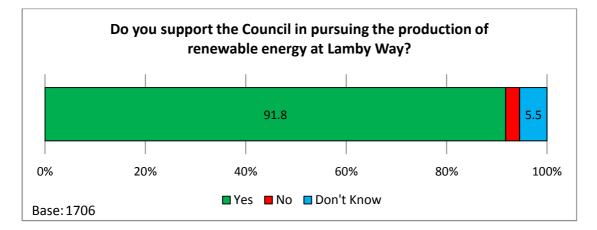


Generating Renewable Energy - Lamby Way Solar Farm Scheme

A scheme at Lamby Way Solar Farm will provide a substantial amount of clean, renewable energy to supply the local electricity grid and connected Council buildings and will also generate additional income of £30k for the Council from January 2020.

Q16. Do you support the Council in pursuing the production of renewable energy at Lamby Way?

Almost everyone responding to this question (91.8%) supported the pursuit of producing renewable energy at Lamby Way, with just 2.8% against this proposal. Again, support was broadly consistent across all demographic and geographic groups.



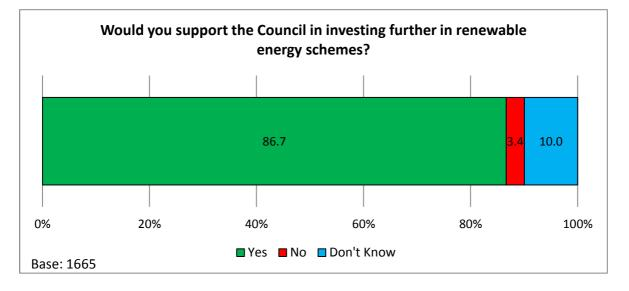
The most frequent comments, grouped by theme were as follows:

Theme	No	%	Example comments
No concerns	94	30.8	 No concerns - think it is important to continue to develop this technology. Anything to do with renewable energy should be welcome.
Costs	93	30.5	 These costings of additional income are not deliverable. Cost must be proportional to the benefits/output. I have read the cost of building will be £15m and only start to deliver net cost benefits after c30 years. With current budget issues we should focus elsewhere. Better to wait 10 years for more efficient/cheaper solar harvesting technology.
Need More Info	45	14.8	 I would want to know what the economics of setting this up would be up against the savings over time. Can the energy generated offset energy usage in council buildings, reducing the overall carbon-footprint? Can we explore the use of wind and tidal power also? Proper long term assessment of the proposals (including future costs) and good contract management to ensure the Council isn't locked into a poor deal in future years.



Q17. Would you support the Council in investing further in renewable energy schemes?

There was also strong support for the Council investing further in renewable energy schemes (86.7%), with a similar response across the demographic and geographic groups.





Improving air quality – more walking routes to schools

Air pollution is a major public health issue particularly affecting the very young, the very old and those suffering ill health. Poor air quality can be a particular problem around schools, with congestion caused by pupils being dropped off and collected by car.

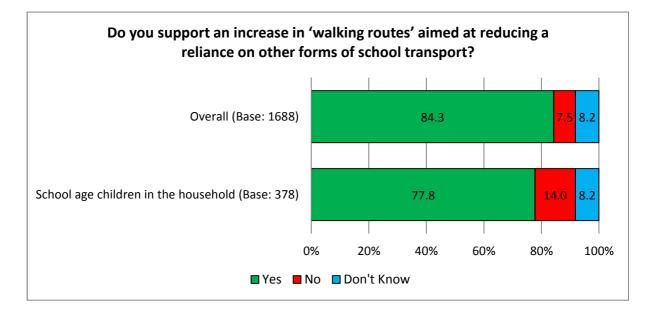
To reduce congestion, improve air quality and encourage young people to walk, the Council is looking to increase walking routes from home to school.

As well as removing transport requirements for schools, it could result in a saving of £30k.

Q18. Do you support an increase in 'walking routes' aimed at reducing a reliance on other forms of school transport?

84.3% of respondents supported increasing 'walking routes' to schools in a bid to improve air quality and encourage walking to school.

Support dropped slightly amongst respondents with school age children in their household, with 77.8% in favour. The proportion of this group against the proposal was almost double the overall proportion against the proposal (14.0% compared with 7.5%).





The most frequent comments, grouped by theme were as follows:

Theme	No	%	Example comments
Safety issues, traffic, dark nights, Anti-social behaviour, security, lighting	192	34.1	 Parents do not encourage children to walk to school due to safety issues and I'm not sure if this attitude would change. Road safety and general safety. Making these routes safe for children. Some drivers in Cardiff are maniacs and it can be dangerous for children to walk to school. Poor street lighting, insufficient / poor condition pavements, inconsiderate parking and dangerous driving.
Congestion / Air pollution / Inconsiderate Parking - reduce cars	123	21.8	 Air pollution is an issue, and I can see why it's an issue for the Council especially surrounding schools but I do believe this is a wider public issue that Council shouldn't be 100% responsible for. The money the Council has is stretched enough! The air pollution from wood burning stoves is also significant. But someone would need to be extremely brave to ban these. Amount of traffic on the roads, pollution caused by stationary traffic and effect of this on school children inhaling these fumes especially asthmatics. School traffic is a nightmare and adds to pollution. The difference in school holidays is marked, including easier access by bus.
Length of journey - House to School	76	13.5	 Distances to high schools are prohibitive for walking routes especially with only 3 Welsh high schools covering the city. Keep local kids at local schools-my children always walked to school!! We (and many others) didn't get a place at our catchment primary school, so walking is a pipe-dream for most parents.
Support for the proposal.	67	11.9	 None. Walking buses are a superb idea. As long as it's an option and not forced upon you. May help obesity problems.

In the Youth Survey, more than three quarters (76.7%) of young people supported the idea of walking routes to schools, compared to just 10.0% against.



2.6 Modernising and integrating our public services

In preparing this budget the priority has been to protect frontline services and therefore to challenge what the Council does to ensure it is getting the best value for money for every pound it spends.

Priorities for 2019/20 are moving as many services as possible online, applying technological solutions to internal business processes, making the most efficient use of the public sector estate and developing more opportunities to generate income.

Residents' views were sought on:

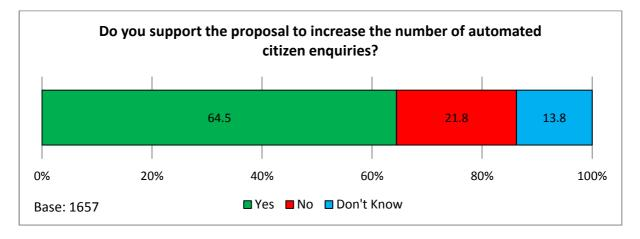
- Increasing 'Digital first' services
- Waste management online
- Council Tax e-billing
- Generating income (Bereavement and Dogs Home services)



'Digital First'

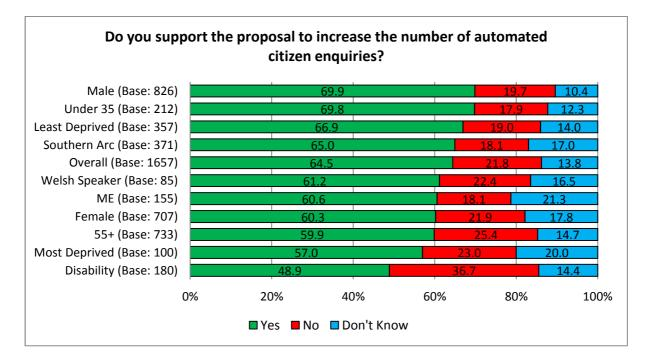
A number of services have adopted a 'Digital First' approach over the last 3 years. Going online gives residents 24/7 access to services, frees up officers to manage the most complex enquiries and results in savings that can be reinvested into front line services.

Q19. Do you support the proposal to increase the number of automated citizen enquiries?



Just under two-thirds of those surveyed (64.5%) supported the proposal.

Respondents who identify as disabled showed the lowest level of support for this proposal, with 48.9% in favour and 36.7% against.





The most frequent comments, grouped by theme were as follows:

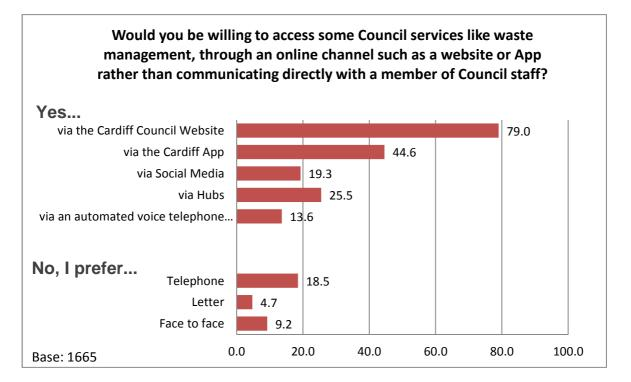
Theme	No	%	Example comments
Not everyone can access or is able to use the internet	357	48.4	 Must take into account those who do not have access to technology. Access for people without internet. This includes some vulnerable groups such as the elderly, disabled and poor. Older residents could feel more isolated if they can't access such technologies.
Prefer / need human interaction as an option	281	38.1	 I talk to humans not machine. Depends on the nature of the query, a person can be more helpful in some situations, it needs a thoughtful approach. Some people prefer 'face to face' contact. This is not appropriate for some people who need face to face access.
Online systems are not good enough- slow / inaccurate / lacking options	144	19.5	 Your online systems are terrible, I am still being charged for services I never had. You can't just make it all online without investment in decent systems. Current automated and semi-automated systems already not fit for purpose.



Q20. Would you be willing to access some Council services like waste management, through an online channel such as a website or App rather than communicating directly with a member of Council staff?

Around four in five respondents (79.0%) reported they would be willing to access some Council services via the Cardiff Council website – the most preferred means of contact of options provided. Just under half expressed interest in the Cardiff App (44.6%), with a quarter (25.5%) willing to access services via Hubs across the city.

Respondents were more willing to use the telephone to speak to a member of Council staff (18.5%) than use an automated voice telephone system (13.6%).



A significant proportion across all demographic groups were in favour of accessing services via a website. Respondents under 35 were more likely to be willing to use an App.

Women were more likely to use social media than men (23.7% versus 16.8%).

Respondents who identify as disabled were least likely to use the website (71.1%) or App (30.6%). They were notably more likely to prefer using traditional forms of contact such as telephone (25.6%), letter (10.0%) or face-to-face contact (19.4%) than other demographic groups.



	Overall	Under 35	55+	Female	Male	ME	Disability	Welsh Speaker
Base	1665	213	740	709	833	152	180	85
Yes								
via the Cardiff Council Website	79.0	85.4	77.8	79.1	81.2	78.9	71.1	76.5
via the Cardiff App	44.6	63.8	33.1	41.6	49.0	42.1	30.6	52.9
via Social Media	19.3	30.0	12.2	23.7	16.8	23.7	20.0	21.2
via Hubs	25.5	35.2	23.5	27.2	24.4	25.0	23.9	22.4
via an automated voice telephone system	13.6	16.9	11.4	16.6	11.5	8.6	10.6	9.4
No, I prefer								
Telephone	18.5	13.1	19.7	19.3	15.8	20.4	25.6	20.0
Letter	4.7	5.2	5.9	4.7	4.6	7.2	10.0	3.5
Face to face	9.2	8.5	9.9	8.9	8.2	15.1	19.4	7.1

Analysing responses geographically shows a broad consensus of opinion, although respondents living in the most deprived areas of the city were more willing to use the Cardiff App, social media and an automated voice telephone system than those from the least deprived areas.

		Most	Least	'Southern
	Overall	Deprived	Deprived	Arc'
Base	1665	102	365	370
Yes				
via the Cardiff Council Website	79.0	82.4	80.0	80.8
via the Cardiff App	44.6	51.0	40.3	50.3
via Social Media	19.3	28.4	12.9	19.7
via Hubs	25.5	28.4	20.5	27.0
via an automated voice telephone system	13.6	15.7	10.1	14.1
No, I prefer				
Telephone	18.5	20.6	16.7	15.7
Letter	4.7	3.9	3.0	4.6
Face to face	9.2	7.8	7.1	8.4

Participants in the Diverse Cymru session felt that automated services had their place but telephone and face-to-face options are also required to meet all needs. Language choice (not just English and Welsh) should be explored and the Council should work with disability organisations to ensure digital tools are as accessible as possible. Staff working in hubs and libraries should receive training to help residents access online services.

Two-thirds of those taking part in the Youth Survey (66.7%) supported the proposal for increasing automated services, ten times more than those against it (6.7%). Almost a quarter (23.3%) felt they didn't know.



E-billing for Council Tax

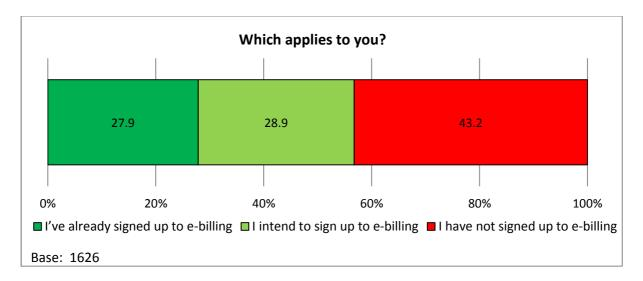
All Cardiff residents can now switch to e-billing for Council Tax meaning that bills, notifications and reminders will be sent electronically.

E-billing is faster and more efficient, it saves money for the Council on paper, materials and postage and has a positive environmental impact.

Residents were asked whether they used e-billing and if not about the barriers to signing up.

Q21. Have you signed-up to e-billing?

27.9% of respondents stated they were already using e-billing and 28.9% were intending to sign up. However, more than two-fifths (43.2%) did not indicate that they would sign up choosing the option 'I have not signed up to e-billing'.



Younger respondents (40.4%) and Welsh Speakers (38.4%) were most likely to have already signed up to e-billing; more than a third of respondents living in the most deprived areas of the city said they intended to sign up (34.0%).

More than half of respondents identifying as disabled (55.9%) stated they had not and did not intend to sign up for e-billing.

116 respondents indicated they would like to be contacted by a Council officer to receive help with setting up an e-billing account; of these, 89 people provided contact details. These people will be contacted following the consultation.



Under 35 (Base: 208))	40.4			28.8		30.8	
Welsh Speaker (Base: 86))	38.4		23.3		3	8.4	
Male (Base: 821))	31.1		27.8		41	.2	
Southern Arc (Base: 369))	28.7		31.4		39	.8	
ME (Base: 149))	28.2		27.5		44.3	3	
Overall (Base: 1626))	27.9		28.9		43.	2	
Disability (Base: 177))	26.6	17.5			55.9		
55+ (Base: 723))	25.7	25.	7		48.5		
Most Deprived (Base: 103))	25.2		34.0		40	.8	
Female (Base: 696))	25.0	3	2.0		43.	0	
east Deprived (Base: 360))	24.7	3:	1.7		43.	ō	
	0%	20%	40	1%	60%	80)%	1009

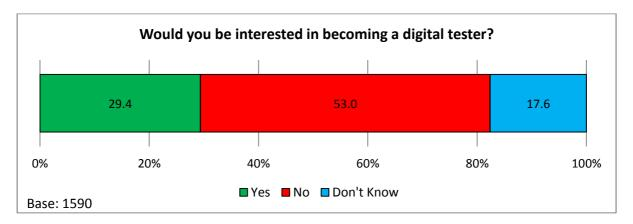
The most frequent comments, grouped by theme were as follows:

Theme	No	%	Example comments
Not	22	39.3	- Wasn't aware until completing this survey that I could do e-billing
Aware			
Prefer	9	16.1	- Would rather a paper bill for record keeping.
Paper			 Council tax is a nightmare to deal with so prefer a paper bill and receipt
Don't want to	8	14.3	 Prefer not to I believe this has an impact on jobs in other organisations. I don't support online e-billing



Q22. We will be exploring further how digital services can be used to provide our citizens with a 24/7 consistent service for basic council services. With this in mind, would you be interested in becoming a digital tester?

A total of 467 respondents expressed an interest in becoming a digital tester. 408 people provided contact details and will be invited to test webpages for new online services. Webpages are currently been tested face to face in hubs.





Generating income and increasing fees & charges

One of the ways to meet the financial challenge the Council faces is to be more entrepreneurial, generating income that can be reinvested into supporting services.

In a recent survey, two-thirds of respondents agreed with proposals for the Council to undertake commercial activities.

Bereavement

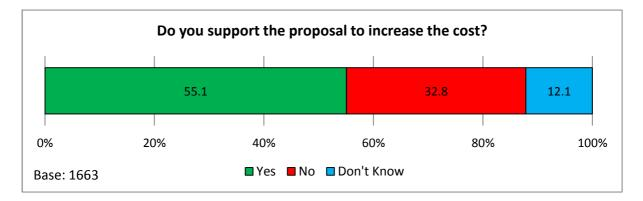
Cardiff Council's award-winning Bereavement Services are responsible for the undertaking of over 4,000 funerals per year as well as the upkeep and maintenance of seven sites.

Income has been consistently reinvested to ensure this valuable service is as good as it can be. It is proposed to increase the price of a cremation from £560 to £640 (an increase of 14.3%) and a burial from £660 to £760 (an increase of 15.2%).

The charges compare well with other local authority providers and would result in an estimated additional income of ± 301 k.

Q23. Do you support the proposal to increase the cost?

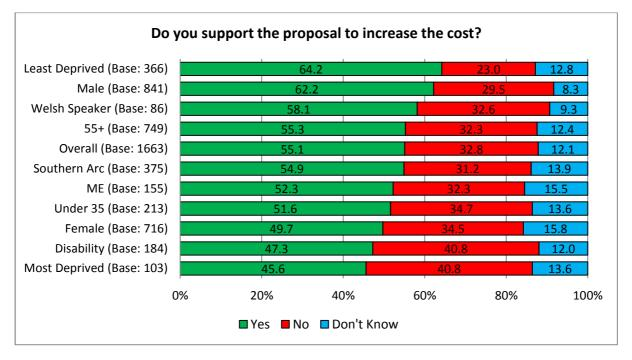
More than half of those responding to this question (55.1%) supported the proposal to increase the cost of cremations and burials, whilst just under a third were against (32.8%).



The highest levels of support for this proposal came from those living in the least deprived areas of the city (64.2%) and men (62.2%).

Fewer than half of those living in the most deprived areas of the city (45.6%), respondents identifying as disabled (47.3%) and women (49.7%) supported this proposal.





The most frequent comments, grouped by theme were as follows:

Theme	No	%	Example comments
Improve affordability	275	51.8	 There needs to be a tiered system so those on low incomes are not penalised for a death in their family. Frankly, those who can pay should. Obviously some system needs to handle those who genuinely cannot pay the costs. Help should be available to those who needed. People shouldn't be forced into debt to pay for a funeral.
Increases are too high	142	26.7	 If increases are needed, it should be in line with inflation (currently 2.51%), not 14.3-15.2%. It is unfair to load inflated costs to grieving families. Huge increases not justified. People cannot afford these prices and they are only part of funeral costs. Too expensive as is. You're taking advantage of people when they have no other choice
Unacceptable way to raise money	125	23.5	 Not the place to be making money. This is already expensive and hits people in a time of great distress. Not an area that should be too market driven. Financial exploitation of people in grief barely beggars belief at how low this Council has sunk.



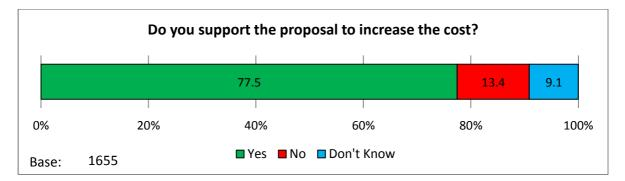
Dogs Home

Cardiff's award winning Dogs Home deals with nearly 1,000 dogs every year with the focus on the safety of dogs and residents.

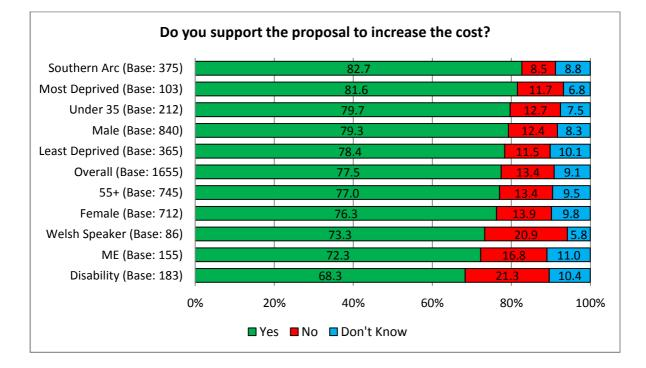
In working towards a position whereby the Dogs Home can become financially selfsustainable in the future, it is proposed that the price of rehoming a puppy be increased from £160 to £170 and for other dogs the price is increased by £30, taking the range of prices from £120-£320 to £150-£350.

Q24. Do you support the proposal to increase the cost?

More than three quarters of respondents (77.5%) supported the proposal to increase the cost of rehoming a dog or puppy.



Support for this proposal was broadly consistent across demographic and geographic groups; respondents with a disability showed the lowest level of support (68.3%).





The most frequent comments, grouped by theme were as follows:

Theme	No	%	Example comments
Increased costs means fewer are able to be rehomed	163	45.9	 By increasing the cost of rehoming you will reduce the number of people willing to adopt an animal. It will put people off buying from the home. How about running courses on pet behaviour/ training your animals, to raise income? An increase of £30 seems quite high in one go and may put some people off.
No concerns - approve of the proposal	43	12.1	 This is still a small amount compared to buying a bred pedigree and a vital service for all involved. Prospective dog owners should be prepared to pay for the privilege of owning a dog. So long as this doesn't discourage use.

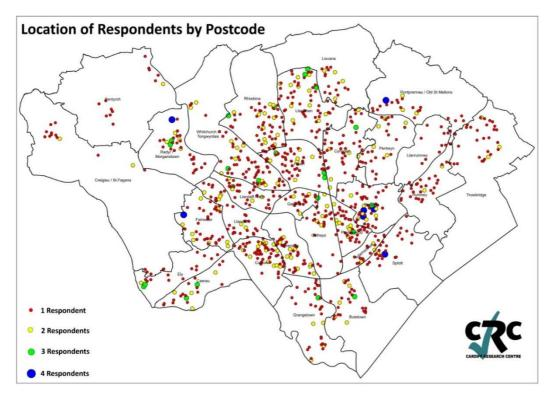


Appendix A

About you - respondent profile

What is your postcode?

In total, 1,330 respondents provided their postcode, or gave the area of Cardiff they lived in. The home location of respondents living in Cardiff, who provided their full postcode, are shown below.



What was your age on your last birthday?

	No	%	2017 MYE %
Under 16	26	1.6	18.4
16 - 24	34	2.0	17.2
25 - 34	184	11.1	16.4
35 - 44	301	18.1	12.1
45 - 54	323	19.4	11.7
55 - 64	391	23.5	10.1
65 - 74	285	17.1	7.5
75+	75	4.5	6.5
Prefer not to say	43	2.6	-
Total	1662	100.0	100.0



Are you...?

	No	%	2017 MYE %
Female	716	44.5	50.6
Male	844	52.5	49.4
Prefer not to say	47	2.9	-
Other	2	0.1	-
	1609	100.0	100.0

How many children live in your household?

	Age un	der 4	Aged 4-18		
	No	%	No	%	
0	1279	90.3	1169	77.2	
1	107	7.6	174	11.5	
2	28	2.0	143	9.4	
3	1	0.1	22	1.5	
4	0	0.0	3	0.2	
5+	1	0.1	3	0.2	
	1416	100.0	1514	100.0	

Which of the following best describes what you are doing at present?

	No	%
Working full time (30+ hours per week)	877	53.4
Working part time (less than 30 hours per week)	191	11.6
On a zero hour contract	11	0.7
Unemployed - Registered Job Seeker	7	0.4
Unemployed - Unregistered but seeking work	11	0.7
On a government training scheme	1	0.1
In full time education	9	0.5
Permanently sick or disabled person	36	2.2
Wholly retired from work	388	23.6
Looking after home	9	0.5
Caring for a child or adult	32	1.9
Prefer not to say	36	2.2
Other	35	2.1
	1643	100.0



Which of the following best describes your housing tenure?

	No	%
Owned outright	696	42.4
Owned with a mortgage	647	39.4
Rented from the Local Authority	31	1.9
Rented from a Housing Association	36	2.2
Private rented	150	9.1
Prefer not to say	60	3.7
Other	21	1.3
	1641	100.0

Do you identify as a disabled person?

Main Survey	No	%
Yes	187	11.3
No	1394	84.1
Prefer not to say	77	4.6
	1658	100.0

Please tick any of the following that apply to you:

	No	%
Deaf / Deafened /Hard of hearing	15	8.2
Learning impairment / difficulties	8	4.4
Long standing illness or health condition (e.g. cancer, HIV, diabetes, or asthma)	53	29.1
Mental Health difficulties	22	12.1
Mobility impairment	60	33.0
Visual impairment	5	2.7
Wheelchair user	6	3.3
Prefer not to say	5	2.7
Other	14	7.7
	182	-

Do you regard yourself as belonging to any particular religion?

	No	%
Yes	588	36.0
No, no religion	924	56.5
Prefer not to say	122	7.5
	1634	100.0



If yes, please specify

	No	%
Buddhist	9	1.5
Christian (Including Church in Wales, Catholic, Protestant and all other Christian denominations)	534	91.6
Hindu	2	0.3
Jewish	0	0.0
Muslim	12	2.1
Sikh	0	0.0
Other	16	2.7
Prefer not to say	10	1.7
	583	100.0

How would you describe your sexual orientation?

	No	%
Bisexual	46	2.8
Gay Man	61	3.7
Gay Woman/ Lesbian	16	1.0
Heterosexual/ Straight	1315	80.8
Other	18	1.1
Prefer not to say	172	10.6
	1628	100.0

Do you consider yourself to be Welsh?

	No	%
Yes	1052	65.8
No	548	34.3
	1600	100.0

How would you describe your Welsh language skills?

	No	%
Fluent	86	5.4
Moderate	93	5.8
Basic	333	20.7
Learner	266	16.6
None	827	51.5
	1605	100.0



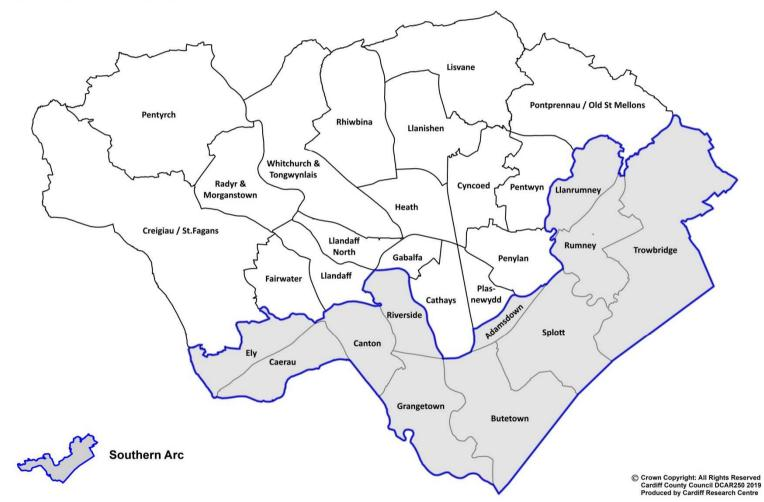
What is your ethnic group?

Main Survey	No	%	2011 Census
White - Welsh/English/Scottish/Northern Irish/British	1426	86.4	80.3
White - Irish	22	1.3	0.7
White - Gypsy or Irish Traveller	1	0.1	0.2
White - Any other white background (please specify)	66	4.0	3.5
Mixed/Multiple Ethnic Groups - White and Black African	1	0.1	0.5
Mixed/Multiple Ethnic Groups - White and Black Caribbean	6	0.4	1.1
Mixed/Multiple Ethnic Groups - White & Asian	12	0.7	0.7
Mixed/Multiple Ethnic Groups - Any other (please specify)	9	0.5	0.6
Asian/Asian British - Bangladeshi	2	0.1	1.4
Asian/Asian British - Chinese	1	0.1	1.2
Asian/Asian British - Indian	7	0.4	2.3
Asian/Asian British - Pakistani	4	0.2	1.8
Asian/Asian British - Any other (please specify)	4	0.2	1.3
Black/African/Caribbean/Black British – African	4	0.2	1.5
Black/African/Caribbean/Black British – Caribbean	2	0.1	0.4
Black/African/Caribbean/Black British - Any other (please specify)	2	0.1	0.5
Arab	4	0.2	1.4
Any other ethnic group (please specify)	15	0.9	0.6
Prefer not to say	62	3.8	-
	1650	100.0	100.0



Appendix B

Southern Arc of Cardiff





Appendix C: Survey comments

Cardiff is a great place to grow up

School Budgets

Q1. Do you support the proposal to increase the funding that the Council provides to schools, known as delegated school budgets by £10.23m or 4.43%?

Theme	No	%	Example comments
Schools need to share the burden	96	38.9	 The protection of this budget to the detriment of other services is neither sustainable nor equitable Schools must take a fair share of budget reductions. Schools should be subject to the same level of austerity as other services. Schools have been shielded from their fair share of making savings for too long.
Concerns over the management of the money	64	25.9	 Savings can be made with better budget management and more stringent spending and procurement. I'm not confident in schools managing this budget. This should be managed centrally. Funding to schools should be reduced, there is already far too much money wasted by schools. Schools that I know of have been wasteful with funds. They should manage their finances better.
Opposed/protect schools	50	20.2	 Schools are already hugely struggling and they should be a priority and given sufficient funding. The increase should stay in line with what is required - it should be more. The estimated cost of delivering education in 2019/2020 should be met in full.
Identify extra income streams/savings	49	19.8	 They need to look for other sources of funding. I believe that parents should contribute to their children's education if required. Too much funding Too much money from council tax is spent on schools any increase should come from central government.
Incomplete data	3	1.2	- Schools currently miss-manage their delegated budgets
Miscellaneous	38	15.4	 What is the spend per pupil and what is enough money to provide a good education per pupil? Those that have only just entered this country should pay to have their children schooled!! Because I don't have or want children.



Q2. Do you agree that these delegated school budgets should contribute to the financial challenge facing the Council?

Theme	No	%	Example comments
Schools need bigger/ protected budget	328	48.1	 Schools need as much as they can get! I believe that safeguarding, and indeed increasing, school budgets should be the primary priority Schools getting money is more important than councilors getting a salary increase. Education is imperative. I think that education is massively under funded
Schools should face same challenges as other service areas	110	16.1	 No sector can be immune from the financial pressures affecting the Council, others would suffer. Because when times are lean all areas need to contribute. Given finite resources, giving more to any one group means less to go elsewhere. We're all in it together.
Schools need to manage their budgets efficiently	67	9.8	 If schools faced the same financial pressures they might manage their budgets appropriately It may make them think about how they use the budgets as they do not seem to now There must be efficiencies in school management that can be made before increasing budgets
Utilise reserves/resources from elsewhere	35	5.1	 Primary schools carried forward 7 million in 17/18. These reserves should be utilised. I suggest schools used by well-off parents could possibly have lower funding than those in poorer area If you cut bilingual education, can contribute even more
Review increase in spending	35	5.1	 Any increase in spending should be reviewed and addressed. All expenditure needs to be analysed. Ideally there would be more money but times are not ideal Do we really need breakfast clubs? Cap teachers' pay.
Government responsibility/ centralise	32	4.7	 Welsh assembly should take control Central funding from Westminster should be ring-fenced and enough to maintain the current funding pot Should be adequately funded from government
Schools aren't the only service the council provides	20	2.9	 Parks and leisure cannot continue to bear the brunt of cuts, they are also essential to health and well-being The pressure to support older and sick residents is growing and we are falling short on our provision Appreciate the need for schools but as a childless person don't want services I use to be impacted
Miscellaneous	104	15.2	 I don't understand how they would contribute Because if the Council was run like a business it would be managed more effectively I suspect you're asking indirectly for us to agree to put up council tax - don't trust you



Supporting Vulnerable Children

A new Fostering Service

Q4. Would you be interested in learning more about becoming a foster carer? Q5. What would encourage you to consider a career in fostering?

Theme	No	%	Example comments
Age	85	48.6	 I am a pensioner and not in a position to carry out foster care even if I wished to do so. I just felt you should have had a box to say 'too old' to foster. I believe that my age would preclude me from this vital work. I am 82 years old.
Commitments	21	12	 I would love to help but I have too many personal commitments. It is not possible to foster and work. Have grandchildren and time is devoted to them.
Space	18	10.3	 I don't have any spare bedrooms in my house currently. Accommodation is too small. If I had the space I would gladly help.
Already Carer	17	9.7	 I already have time consuming caring responsibilities and voluntary jobs. I am struggling caring for my Mum - dementia. I'm already a Carer for a disabled family member.
Time	13	7.4	 Having the adequate time in my days to offer what a foster child would need. I'd love to do it. I work full time as a head teacher in one of the city's schools. I would love to foster when I retire.
Maybe in the future	9	5.1	 Waiting for the right time for my family to be in a position to take on a foster child. In the future, when my children are grown-up.
Lack of support	5	2.9	- I've seen friends do this and there is insufficient support.
Health difficulties	5	2.9	 Sadly the levels of disability I have would make me useless for effective foster caring.
Miscellaneous	18	10.3	 I lack the skills to look after myself properly, I don't have the skills to look after anyone else. I would like to know more about it so I can pass on the information/spread the word.



Safe, confident and empowered communities

Community sports buildings

Q10. Do you support the further transfer of park assets to local sporting leagues and governing bodies?

Theme	No	%	Example comments
Opposed to the selling of assets	252	32.1	 These are our assets. We've paid for them. Selling them now for short term gain (and on bad deals) is not good value. These facilities should be owned and managed for everybody in Cardiff, not just small interest groups. It says park assets - specifically these should remain in public ownership. They belong to all not just those who want to uses them for a specific sport. These are public assets. I strongly oppose handing these over to private groups!! It also ignores the safeguarding issue for disabled persons wishing or needing to use facilities that are becoming unregulated and inaccessible. I am disgusted at this proposal. It assumes all users are able-bodied and neurotypical individuals with no personal impairment/s.
Concern over sustainability for community groups in the long run	234	29.8	 These groups may not be able to sustain maintaining the buildings. Concerned about whether the facilities will be properly maintained and will continue to be community assets. The financial business planning of the bodies and the long-term sustainability of them. What protections are put in place to protect the use of the facilities and keep them as open as possible to the communities? That these bodies can raise sufficient funds to maintain the buildings and facilities in good order. If they don't they should be a clause in the contract that they will pass back to the council. I am concerned about the viability of this approach in the long term. What happens if a sports club, for whatever reason ceases to exist? Who then will be responsible for the parks etc?
Restricted access	191	24.4	 They become privately owned and therefore inaccessible to most people. Lack of access to the general public i.e. closed clubs. What safeguards are in place for disadvantaged/low income families to be able to access these facilities if costs spiral?
Rising costs	148	18.9	 Prices and management. Prices already up at local leisure centre. Doing this will rule out people who do not want to be a part of a club or may feel apprehensive about looking out of place. Also, this will end up with an increased cost of entry which again will alienate those who have the least to spend on exercise.

	CAPITAL AMBITION Working for Cardiff, working together		CARDIFF CAERDYDD
			- Park assets & Government bodies ARE PUBLIC PROPERTY and there for the benefit of everyone. Sale or transfer only means to private industry to raise funds etc. That will lead to increase charges to the public who already own these facilitate. I do understand the financial difficulties for the council, but some things should be sacrosanct. There has to be a way to keep these services in control of the council, while raising funds to support them WITHOUT a large influx of cash from the public purse via local taxation etc.
Good idea, supportive of the proposal	28	3.6	 Yes, as they will show greater care and generate more investment of time and money. Transitional support may be required though. Cardiff Council aren't capable of looking after these areas, so better to give them to someone who can. As long as public access is maintained.
Miscellaneous	5 135	17.2	 The usual issue, multiple use causes problems, particularly by inconsiderate cyclists and dog walkers. Cost savings of £25k appears tiny compared to the likely costs to administer.



A capital city that works for Wales

New Theatre

Q13. Do you support the proposal to secure a private tenant to develop and sustain the current theatre offer in the city?

Theme	No	%	Example comments
Price increases	221	35.7	 Private company profits meaning increases in ticket prices etc. Concerned that prices will go sky high when run by private people. That private ownership may result in prices increasing to the point where theatregoers find them too expensive. That profit margins would be of more concern to them than quality productions and safety.
Quality /variety	147	23.7	 The new tenant may restrict the variety of performances offered. Quality of show (but currently highly variable) Failure of private company. Continuity of service and standards. As long as the quality and variation of what's on offer continues. Cardiff has something for everyone currently and I would hate to see that choice in culture and art reduce.
Lack of accountability	138	22.3	 What will be the conditions of this tenancy? Will the council have oversight to make sure the theatre remains accessible to people of different income means? It would need to be safeguarded as a building so a new company couldn't simply knock it down and replace it with more student flats. They must have the council represented on the management side, with a veto if necessary to protect Cardiff's interest.
Proposal is detrimental to the city's culture	116	18.7	 'Culture' [incl. libraries] is one of the few locations where people of all ages, colours, classes and creeds can meet and are crucial for community cohesion and we have to be careful before we risk fragile infrastructure for short-term budgetary reasons. The arts are vital and should not be left entirely to commerce. The Council should maintain important Cultural building to avoid the possibility of them becoming developed in the wrong way by Private Companies.
Agree with the proposal with no concerns.	53	8.6	 No concerns. The New Theatre should be a commercial venture. As long as the theatre is well-managed by a competent body, this could be a good move. I was involved with the Theatre Royal in Brighton which was very successful and received no public financial support.

	CAPITAL AMBITION Working for Cardiff, working together		CARDIFF CAERDYDD
			- All arts and leisure facilities should be self-sustaining or scrapped. There are too many 'hangers on' in this sector. Council has no obligation to keep subsidising these entertainments. The same should apply to galleries too - this council puts too much into trashy art projects. ensure they are self-sustaining and stop giving them so much money
Need More Info	45	7.3	 Need more detail to know if it is sustainable-does this model work elsewhere? Would need to see further details to make any comments. What are the implications? What will the relationship be, what are the terms and conditions?
Why can't council manage like proposed new tenant	26	4.2	 If a private tenant can operate the New Theatre profitably, why can't the council? If a private company can make a profit, why can't the council. Ultimately a transfer of ownership will result in higher cost to the consumer. Why have someone else to make money from something the Council could run, if run properly, it's an opt out!
Model for Leisure Centres was wrong	12	1.9	 Same as with leisure centres. We rent these facilities out and get them back in a poor state of repair. Tenants must be made to hand facilities back in same state that they rented them, Private landlords do this with low income tenants, the council should insist on this with private theatre tenants. They should also make one person accountable so that private companies cannot declare bankruptcy and avoid responsibilities to the venues at the end of tenancy. Again, it is absurd that the council cannot operate these facilities either with profit or cost neutral. It seems that all the council wants to do is to transfer all leisure facilities to the private sector for short term gain if those continues we will need to look at the overall council management costs.
Venue is poor	r 10	1.6	- Seats were very cramped and uncomfortable - won't be going back.
Miscellaneou	s 80	12.9	 That you ask this question every year and still haven't done anything about it. Ensure they understand Welsh culture and language



A capital city that works for Wales

City Events

Q14. Do you support the proposal to reduce the subsidy?

Theme	No	%	Example comments
Will adversely affect city in long run	227	34.4	 Events in Cardiff are fantastic for the city in terms of the economy but also the profile of the city and I wouldn't want this to result in fewer major events coming to Cardiff. Cardiff is a capital city and we absolutely should ensure cultural and family events and activities of interest are maintained. They make Cardiff exciting, vibrant and cultural and contribute to the city economy. Further deterioration of the social and amenity fabric of the city. These are all important events to the residents of Cardiff, as well as important to bring in visitors into the City. They put our city on a national, global stage and are vitally important to the image of our city. Our Step into Christmas event was well received last week just look at the press Swansea's switch on event had when they cut costs - not good press/publicity!
Agree	195	29.6	 These events are unnecessary and should not be funded by council tax payers. How soon can they be ditched? If money saved from not supporting these events means that basic, essential services such as education, social services and policing gain then, unfortunately, we have to see the above as luxuries we cannot afford during times of austerity. If funding is tight it is better in my view for the council to spend money on the basics such as dealing with the appalling condition of many roads, pavements and the litter situation across the city.
Investigate alternative funding options	175	26.6	 These events can be supported by local businesses who benefit from increased visitor numbers. Some of these events could become non-free - e.g. a small fee for entry to the "Speedway Fan Zone", a small increase to the entry fee for the Cardiff 10k, etc. Alternatively smarter commercial sponsorship of these events to at least make them cost neutral to taxpayers. There could be more commercial sponsorship of these events. Business benefits greatly. Some people are inconvenienced by the coca cola Truck visit in recent years is a prime example of inconvenience caused for many for promoting a sugary drink?

	CAPITAL AMBITION Working for Cardiff, working together		CARDIFF CAERDYDD
Other event options to reduce funding / event by event cost benefit analysis	156	23.7	 Never heard of Tafwyl? Could the funding be reduced based on the success of each separately? The reduction in subsidy must be fairly distributed between the events so that none are put at an unfair disadvantage over another. Though maybe subsidy should be based on how green the event is. Runs and cycle events should get high subsidy, events should get more if they provide less parking and more active travel.
We need to support the events	se 129	19.6	 I would not want these events to stop as a result of the reduction. I am against however the large new area in the bay, Motorpoint is enough Cardiff has a great team who run the Events and it works well and is a show case for Cardiff, encouraging people to visit the City Loss to cultural life in the city. Lack of suitable sponsors. Could affect young artists who can least afford to lose support in developing their artistic careers.
Need more information	30	4.6	 This question is too vague to be able to give an informed answer. I would not support any reduction to any event that is for benefit of or supports disabled people for example. Each event should be looked at on its merits in terms of how many people it supports and what it encourages. Has an efficient report been compiled taking into account possible transfers to other venues for at least some of the above activities? How are the current subsidies prioritised?
Miscellaneo	us 52	7.9	 Reducing access to the poorest. The less subsidy the Council pays for events, the more these events are controlled by private interests, and the more exclusive they become. I don't partake in, nor observe any of the above. I don't even KNOW anybody that takes part in these events. I don't even know what some of these events are.



Cardiff grows in a resilient way

Fines for littering

Q15. Do you support the proposal to increase charges for littering?

Theme	No	%	Example comments
Enforcement	358	57.3	 Good idea but will need more enforcement teams if it is going to work. The charge itself isn't the problem, there isn't anywhere near enough enforcement. Who actually is monitoring / enforcing it currently - useless unless enforced. I've never seen anyone being penalize for littering so what difference would £20 make?
None, think this is a good idea	81	13	 None, very good idea! Increase fines for dog fouling as well. This is a great idea! None, this is a can kicked down the road for too long, it has huge implications for individuals & communities particularly. Act now. No concerns.
£100 is not enough	67	10.7	 The charge should be a lot higher, around £150, including for dog fouling and other similar misdemeanours. Parking fines and speeding also. Increase it further, or include some community service. Far too much litter. Provide more bins in hotspot areas also, if funds allow. It is not enough. Fines should be backed up with community service orders
Improved waste collection	66	10.6	 But ensure there are accessible bins or places to dispose of litter so people are encouraged to comply. Littering charges are understandable but there is a severe lack of bin facilities outside of the city centre, this is particularly an issue for people who walk/cycle who have less facilities to store litter on their person before a bin etc. is available, as the city wants to increase sustainable transport an eye on supporting infrastructure for these routes need to be considered. I have walked miles in the suburbs with litter, before I have even come across one bin to dispose of it. Necessary amount of bins should be around as well as ashtrays on top of these bins. If someone throws a cigarette and there isn't a visible ashtray around then they should not be fined. General litter is different as this should be kept by the person until a bin is found.
Education	53	8.5	 Better education is needed to change people's views on littering, maybe incentives could be brought in for recycling etc. as they do in the Nordic countries. It's just a money making exercise rather than raise awareness and educate people about caring for the environment. We need as much education as punishment, common sense has to be applied to the scheme.

	CAPITAL AMBITION Working for Cardiff, working together		CARDIFF CAERDYDD
Unfair finin	g 48	7.7	 As long as residents aren't unduly penalised for putting the wrong item in the wrong bin. 'Petty' officials zeroing in on people who accidentally/ unknowingly litter by pulling a tissue out of pocket to wipe kids nose etc. (e.g.) as reported in the press. Hasn't worked so far. Fines are disproportionate to a large number of recipients as they are not means tested.
Fly tipping	46	7.4	 Open the closed recycling centres. That would reduce fly tipping save money by not having to clear up the mess. It should have happened already and while you're at it clamp down on fly tipping too. If fines are imposed, more and more people will fly tip away from their area to avoid detection, this will impact on other areas of the City and green spaces.
What will t cost /gener	38	6.1	 Who will administer and enforce these charges? Will payments always be collected? How much will it cost to administer and enforce? Cardiff is filthy - how are these fines currently enforced? How much was raised from these fines in the last fiscal year?
Put pressur on landlord reduce number of food and licensed premises	ds/	4.5	 There is a need to focus on the city centre and also streets such as City Road. It is necessary to ensure that private landlords in areas such as Cathays are responsible for litter outside their houses. Fast food outlet cause most of this rubbish. Why can't people eat largely at home? Fewer fast food outlets which neatly joins up with the health agenda since fast food is high in salt and sugar. Shut down drinking places at midnight to relieve the cost of stewarding the centre of town and reduce drinking to excess. Drastically reduce number of licensed premises. This accords with Council's stated well- being agenda and future generations. You don't need to be drunk to have a good time!
Administra	tion 28	4.5	- Catching people who drop litter or 'fly-tippers' would be difficult so the increase in fine s would go to some extend to fund the administration of the process.
Dog Fouling	g 9	1.4	- More should be done to tackle dog and cat fouling too
Miscellaned	bus 53	8.5	 If at today's prices they can afford to smoke/litter they can afford to pay fines!! Littering is ugly, unhygienic and litter problems are increasing. Cardiff needs a clean city policy.



Cardiff grows in a resilient way

Generating Renewable Energy - Lamby Way Solar Farm Scheme

Q16. Do you support the Council in pursuing the production of renewable energy at Lamby Way?

Theme	No	%	Example comments
No concerns	94	30.8	 Think it is important to continue to develop this technology. None, this is a superb idea. Anything to do with renewable energy should be welcome.
Costs	93	30.5	 These costings of additional income are not deliverable. Cost must be proportional to the benefits/output. I have read the cost of building will be 15 million and only start to deliver net cost benefits after c30 years. With current budget issues we should focus elsewhere. Solar panels are not as efficient as advertised and very costly. Better to wait 10 years for more efficient and cheaper solar harvesting as the technology develops.
Need More Info	45	14.8	 I would want to know what the economics of setting this up would be up against the savings over time. Can the energy generated offset energy usage in council buildings, reducing the overall carbon-footprint? Can we explore the use of wind and tidal power also? Proper long term assessment of the proposals (including future costs) and good contract management to ensure get the Council isn't locked into a poor deal in future years.
Management	30	9.8	 It is poorly managed and becomes uneconomical. The costs exceed the income. Councils not generally good at running a business?
Other power sources	23	7.5	 How about a hydro-electric weir at the bay barrage? 1. That we don't get enough sunny days! 2. How do we propose to store the power for use at peak periods - Australia's Snowy Mountains Hydro Electric scheme uses off peak power generated by conventional, wind and solar systems, to pump water up the mountain and then run it back down at peak times to put power back into the grid, like a huge potential energy battery. We have enough water and mountains to do something similar in Wales. I studied renewable energy and solar power as a student and as an engineer for many years both in Wales on Flatholm and elsewhere. I have found that in an effort to convince people to use solar in this country, the figures have been exaggerated and that in reality due to the climate, it does not create the amounts of power claimed.
Environment	14	4.6	 Caution about any adverse effect on wildlife. Impact on environment.

	Wor	CAPITAL AMBITION Working for Cardiff, working together		CARDIFF CAERDYDD
Space		9	3.0	- Could the space be used better?
Incomplete data		1	0.3	 £30k is nothing, how much do you get from the Methane recovery? This is a pointless venture with no rear return.
Miscellaneo	ous	63	20.7	 Must install CCTV and security. Changing legislation on any central grants that provide part of the payback on this tech.



Cardiff grows in a resilient way

Improving air quality – more walking routes to schools

Q18. Do you support an increase in 'walking routes' aimed at reducing a reliance on other forms of school transport?

Theme	No	%	Example comments
Safety issues, traffic, dark nights, anti- social behaviour, security, lighting	192	34.1	 Parents do not encourage children to walk to school due to safety issues and I'm not sure if this attitude would change. Road safety and general safety. Making these routes safe for children. Some drivers in Cardiff are maniacs and it can be dangerous for children to walk to school. Poor street lighting, insufficient / poor condition pavements, inconsiderate parking and dangerous driving.
Congestion / Air pollution / Inconsiderate Parking - reduce cars	123	21.8	 Although air pollution is an issue, and i can see why it's an issue for the council especially surrounding schools. I do believe this is a wider public issue that council shouldn't be 100% responsible for. The money the council has is stretched enough! The air pollution from wood burning stoves is also significant. But someone would need to be extremely brave to ban these. Amount of traffic on the roads pollution caused by stationery traffic and effect of this on school children inhaling these fumes especially asthmatics. School traffic is a nightmare and adds to pollution. The difference in school holidays is marked, including easier access by bus.
Length of journey - House to School	76	13.5	 Distances to high schools are prohibitive for walking routes especially with only 3 welsh high schools covering the city. Keep local kids at local schools-my children always walked to school!! We (and many others) didn't get a place at our catchment primary school, so walking is a pipe-dream for most parents.
Support for the proposal.	67	11.9	 None. Walking buses are a superb idea. As long as it's an option and not forced upon you. May help obesity problems.
Parents need to get kids to school, get to work etc. Car is the only option	58	10.3	 Walking routes are great but with pressures on household income meaning both parents need to work, not practical. With so many working parents who, although they would like not to be so reliant on motor transport - time constraints take the choice away from them. Most parents are working and do not have time to get to work if they walk children to school. Not many jobs start at 10.00 am!
Feel this is a losing battle, people are lazy, too dependent on cars/ impractical.	45	8.0	 Parents and their kids are lazy. Won't get them to join in easily. They will simply ignore it, kids these days are bone idle. People are lazy!



Cycle routes, encourage kids to cycle/improve routes etc.	37	6.6	 But it would be good too to focus on safe cycle routes for older children. Lots of older children live too far away to walk but would cycle if it was safer. It is always an afterthought, and the council are too weak to insist that all new housing developments have the infrastructure in place for dedicated walking or cycling. Better cycle routes for young people and children for schools, as well as road safety lessons at schools.
Not in the dark, cold & rainy winter months	24	4.3	 Great Britain is too cold, wet and windy! They won't be used, it's a 'white elephant'. Winter usage. Do these only solve the problem for half of the year?
Improve road infrastructure	23	4.1	 The transport in Cardiff needs an overhaul especially on east side as there is no train service. That not enough is spent on this. Road resurfacing can wait, get the cycling, pedestrian and bus routes sorted first.
Cost effective?	23	4.1	 I don't believe they would meet cost/benefit criteria. People will continue to use their cars. Waste of money.
Implement properly.	18	3.2	 Bad implementation. Please do this properly, even if it means drastic changes to road access.
School Buses	17	3.0	 Have school buses been considered? Many parents are uncomfortable about their children walking to school on their own.
Encourage parents children to walk bike etc. educate them on the health benefits	15	2.7	 Not enough children who are able to, are walking to school. It is important for health reasons as well as traffic reduction. Perhaps parents need to be educated. Many secondary pupils could be walking.
Need to consider Ability	11	2.0	 Not all children are adequately mobile to walk. They will therefore feel further isolated if they are different because they do not use walking routes.
Need reliable public transport	9	1.6	- People used to drive to the start of the walking bus thus just pushing the pollution elsewhere. We need better public transport and safe cycle routes.
Uptake?	10	1.8	 It would be worth finding out how many would transfer to walking before investing funds into it.
Miscellaneous	57	10.1	 Contact the welsh government for fairer funding for public services and lobby directly for a significant increase to council budgets as a matter of course. More information required.



Modernising and integrating our public services

Q19. Do you support the proposal to increase the number of automated citizen enquiries?

Theme	No	%	Example comments
Not everyone can access or is able to use the internet	357	48.4	 Must take into account those who do not have access to technology. Access for people without internet. This includes some vulnerable groups such as the elderly, disabled and poor. Older residents could feel more isolated if they can't access such technologies. Difficulties for those without easy access to internet.
Prefer / need human interaction as an option	281	38.1	 I talk to humans not machine. Depends on the nature of the query, a person can be more helpful in some situations, it needs a thoughtful approach. Some people prefer 'face to face' contact. This is not appropriate for some people who need face to face access.
Online systems are not good enough- slow / inaccurate / lacking options	144	19.5	 Your online systems are terrible, I am still being charged for services I never had. You can't just make it all online without investment in decent systems. Current automated and semi-automated systems already not fit for purpose. I cannot see how your current could get any worse.
Needs investment / improvement / Bilingual / good user experience	81	11.0	 There are some queries that fell outside an online system and telephones should be manned to an appropriate level to ensure call are answered quickly. A good system must be in place - prompt, clear, user-friendly, with contacts easily re-accessed if there are any on-going problems. 'Automated' must not become anonymous or confusing or unable to accommodate individual needs. Telephone communication must always be an alternative option with experienced knowledgeable staff. These would all have to available in both official languages to ensure equality of use.
Job Losses	17	2.3	 That this will result in redundancies - jobs should be protected in an already overly stretched council Only concern is front line staff being made redundant. Loss of jobs - for those people who currently provide the service.

	CAPITAL AMBITION Working for Cardiff, working together			CARDIFF CAERDYDD
Happy with	n service	14	1.9	 Do it who wants to wait for the phone to be answered. Actually who wants to speak to a person online/apps/AI is the future Certainly is easy to use but it is nice to be able to speak to somebody in times of need. Prompt service in answering queries.
Miscellane	ous	33	4.5	 Did you propose this last year one year on an no progress?! Should be a choice. It's not clear from this page or the last what an automated citizen enquiry is



Modernising and integrating our public services

E-Billing for Council Tax

Q21. Have you signed-up to e-billing?

Theme	No	%	Example comments
Not Aware	22	39.3	 Wasn't aware of it. I didn't know it was available Wasn't aware until completing this survey that I could do e-billing
Prefer Paper	9	16.1	 Would rather a paper bill for record keeping. Council tax is a nightmare to deal with so prefer a paper bill and receipt
Don't want to	8	14.3	 Prefer not to I believe this has an impact on jobs in other organisations. I don't support on line e billing.
Security	3	5.4	- GDPR, privacy and security concerns.
Prior negative experience	3	3.6	 Not sure since I have had bad experiences with council tax query taking extra money out of my bank account for 2 months before adjustments were made.
Miscellaneous	13	23.2	 Because I am fed up with being in the minority who pay Council tax at all. You have so many people who claim exemptions and contribute nothing to the Council whilst taking everything they can. Why should I make it easier for you to spend my money on wasteful services I don't want. I live outside Cardiff.



Modernising and integrating our public services

Bereavement

Q23. Do you support the proposal to increase the cost?

Theme	No	%	Example comments
Improve affordability	275	51.8	 Should be help for those who can't afford it. There needs to be a tiered system so those on low incomes are not penalised for a death in their family. Frankly, those who can pay should. Obviously some system needs to handle those who genuinely cannot pay the costs. Help should be available to those who needed. People shouldn't be forced into debt to pay for a funeral.
Increases are too high	142	26.7	 If increases are needed, it should be in line with inflation (currently 2.51%), not 14.3-15.2%. It is unfair to load inflated costs to grieving families. Funeral costs are escalating far faster than inflation - causing problems for relatives at a difficult time. Huge increases not justified. People cannot afford these prices and they are only part of funeral costs. Too expensive as is. You're taking advantage of people when they have no other choice
Unacceptable way to raise money	125	23.5	 Not the place to be making money. This is already expensive and hits people in a time of great distress. Not an area that should be too market driven. Financial exploitation of people in grief barely beggars belief at how low this Council has sunk.
No Concerns	21	4.0	 I am reluctantly agreeing on the basis that I accept your findings. I don't mind you making it even more expensive so long as poor families get a reduction too. Whilst depressing, if the cost is competitive and in line with inflation then it should sadly go up.
Need to encourage Cremations not burials	18	3.4	 Make grants available to those who cannot meet the cost of cremation. Burials should pay full cost. Cremations should be incentivised as the long term cost is nil. Burial by contrast requires land, grounds maintenance and public access facilitation. If families are insistent on burial the space required should attract a fee on the land including ongoing rental commensurate with a city centre office space. The fee for the service and procedure needs to reflect the actual cost of the excavation etc. rather than comparison to the incineration. I don't think there should be an increase for cremation but there should be for burials.
Miscellaneous	57	10.7	 Can this not be phased in? All people should be required to have life insurance. Cardiff should have a Natural wildflower burial site.



Dogs Home

Q24. Do you support the proposal to increase the cost?

Theme	No	%	Example comments
Increased costs means fewer are able to be rehomed	163	45.9	 By increasing the cost of rehoming you will reduce the number of people willing to adopt an animal. It will put people off buying from the home. How about running courses on pet behaviour/ training your animals, to raise income? An increase of £30 seems quite high in one go and may put some people off
No concerns - approve of the proposal	43	12.1	 This is still a small amount compared to buying a bred pedigree and a vital service for all involved. Prospective dog owners should be prepared to pay for the privilege of owning a dog. So long as this doesn't discourage use.
Miscellaneous	44	12.4	 Need to reduce the number of dogs Termination would be more cost effective. Can we increase awareness of the support needed?